Monthly Treasury Statement

Receipts and Outlays of the United States Government

For Fiscal Year 2019 Through January 31, 2019, and Other Periods





<u>Highlight</u>

Outlays for Military active duty and retirement, Veterans' benefits and Supplemental Security Income accelerated into December, because January 1, 2019, the normal payment date, fell on a non-business day.

Contents

Summary	Page 5
Receipts	Page 10
Outlays	Page 11
Means of Financing	
Receipts/Outlays by Month	Page 35
Federal Trust Funds/ Securities	Page 37
Receipts by Source/Outlays by Function	
Explanatory Notes	Page 39

Introduction

The Monthly Treasury Statement of Receipts and Outlays of the United States Government (MTS) is prepared by the Bureau of the Fiscal Service, Department of the Treasury and, after approval by the Fiscal Assistant Secretary of the Treasury, is normally released on the 8th workday of the month following the reporting month. The publication is based on data provided by Federal entities, disbursing officers, and Federal Reserve banks.

AUDIENCE

The *MTS* is published to meet the needs of those responsible for or interested in the cash position of the Treasury, those who are responsible or interested in the Government's budget results; and individuals and businesses whose operations depend upon or are related to the Government's financial operations.

DISCLOSURE STATEMENT

This statement summarizes the financial activities of the Federal Government and off-budget Federal entities conducted in accordance with the Budget of the U.S. Government, i.e., receipts and outlays of funds, the surplus or deficit, and the means of financing the deficit or disposing of the surplus. Information is presented on a modified cash basis; receipts are accounted for on the basis of collections; refunds of receipts are treated as deductions from gross receipts; revolving and management fund receipts, reimbursements and refunds of monies previously expended are treated as deductions from gross outlays; and interest on the public debt (public issues) is recognized on the accrual basis. Major information sources include accounting data reported by Federal entities, disbursing officers, and Federal Reserve banks.

TRIAD OF PUBLICATIONS

The *MTS* is part of a triad of Treasury financial reports. The *Daily Treasury Statement* is published each working day of the Federal Government. It provides data on the cash and debt operations of the Treasury based upon reporting of the Treasury account balances by Federal Reserve banks. The *MTS* is a report of Government receipts and outlays, based on agency reporting. The *Combined Statement of Receipts, Outlays, and Balances of the United States Government* is the official publication of the detailed receipts and outlays of the Government. It is published annually in accordance with legislative mandates given to the Secretary of the Treasury.

DATA SOURCES AND INFORMATION

The Explanatory Notes section of this publication provides information concerning the flow of data into the *MTS* and sources of information relevant to the *MTS*.

Figure 1. Receipts, Outlays, and Surplus/Deficit for January 2019

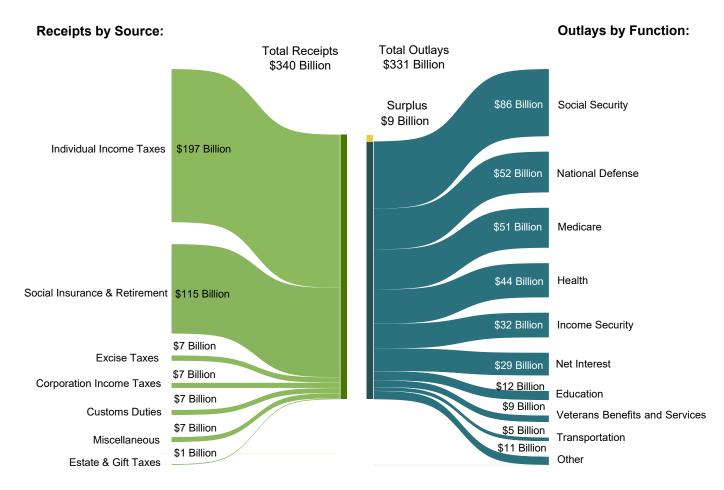
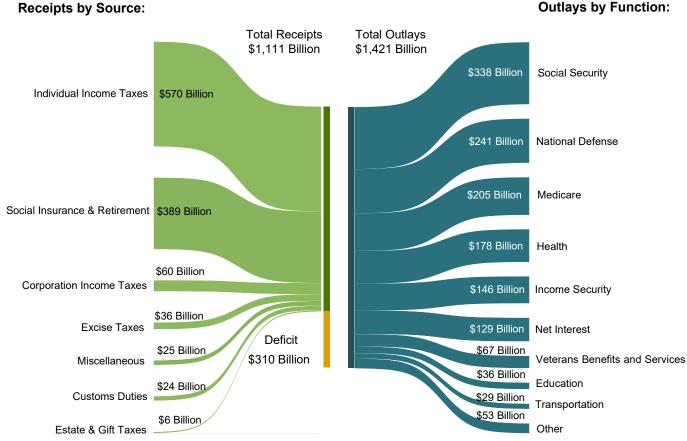


Figure 2. Cumulative Receipts, Outlays, and Surplus/Deficit through Fiscal Year 2019



Outlays by Function:

Source data: Table 9

Table 1. Summary of Receipts, Outlays, and the Deficit/Surplus of the U.S. Government, Fiscal Years 2018 and 2019, by Month

	[\$ millions]		
Period	Receipts	Outlays	Deficit/Surplus (-)
FY 2018			
October	235,341	298,555	63,214
November	208,374	346,922	138,547
December	325,797	348,989	23,192
January	361,038	311,801	-49,237
February	155,623	370,862	215,239
March	210,832	419,576	208,744
April	510,447	296,192	-214,255
Мау	217,075	363,871	146,796
June	316,278	391,136	74,858
July	225,266	302,131	76,865
August	219,115	433,263	214,148
September	343,559	224,443	-119,116
Year-to-Date	3,328,745	4,107,741	778,996
FY 2019			
October	252,692	353,183	100,491
November	205,961	410,864	204,903
December	312,584	326,123	13,539
January	339,980	331,297	-8,683
Year-to-Date	1,111,217	1,421,467	310,250

Table 2. Summary of Budget and Off-Budget Results and Financing of the U.S. Government, January 2019 and Other Periods

Classification	This Month	Current Fiscal Year to Date	Budget Estimates Full Fiscal Year ¹	Comparable Prior Period Year to Date (2018)	Budget Estimates Next Fiscal Year (2020) ¹
Total On-Budget and Off-Budget Results:					
Total Receipts	339,980	1,111,217	3,424,384	1,130,550	3,616,115
On-Budget Receipts	253,837	827,087	2,513,323	861,728	2,665,937
Off-Budget Receipts	86,143	284,130	911,061	268,821	950,178
Total Outlays	331,297	1,421,467	4,509,641	1,306,266	4,691,717
On-Budget Outlays	256,094	1,148,449	3,599,751	1,052,116	3,724,780
Off-Budget Outlays	75,203	273,018	909,890	254,150	966,937
Total Surplus (+) or Deficit (-)	+8,683	-310,250	-1,085,257	-175,717	-1,075,602
On-Budget Surplus (+) or Deficit (-)	-2,257	-321,362	-1,086,428	-190,388	-1,058,843
Off-Budget Surplus (+) or Deficit (-)	+10,940	+11,112	+1,171	+14,671	-16,759
Total On-Budget and Off-Budget Financing	-8,683	310,250	1,085,257	175,717	1,075,602
Means of Financing:					
Borrowing from the Public	103	339,732	1,185,254	126,080	1,163,594
Reduction of Operating Cash, Increase (-)	-1,459	-18,885		-116,473	
By Other Means	-7,326	-10,597	-99,997	166,110	-87,992

1 These estimates are based on the FY 2019 Mid-Session Review, released by the Office of Management and Budget on July 13, 2018.

Note: Details may not add to totals due to rounding. ... No Transactions

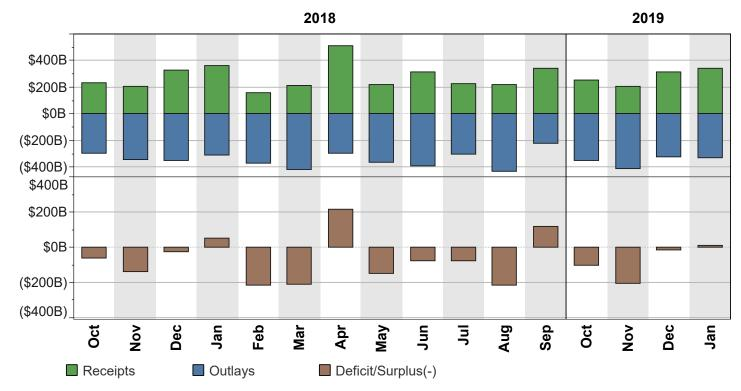
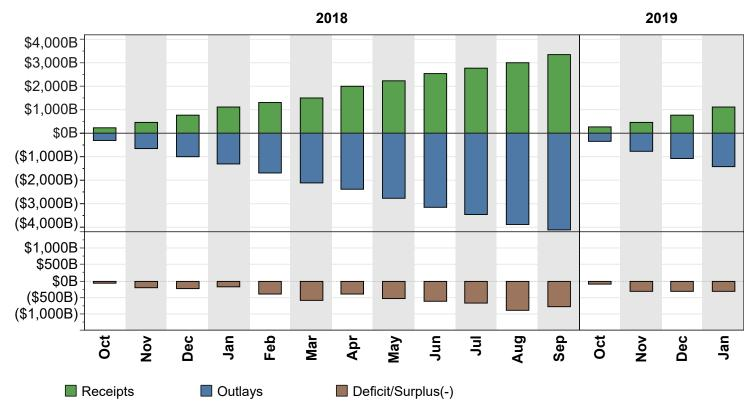
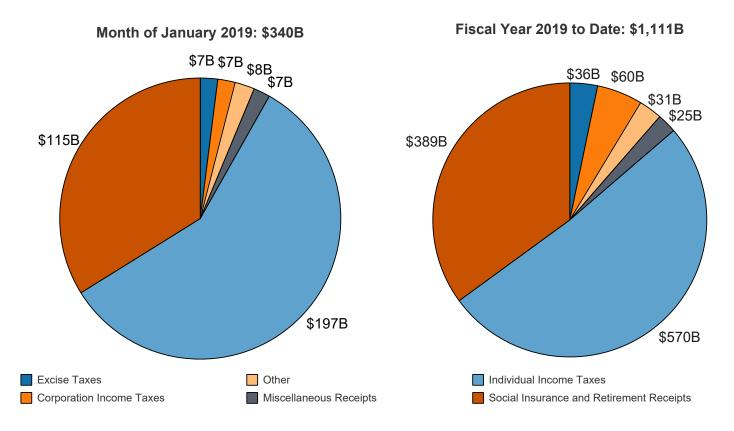


Figure 3. Monthly Receipts, Outlays, and Budget Deficit/Surplus of the U.S. Government, Fiscal Years 2018 and 2019

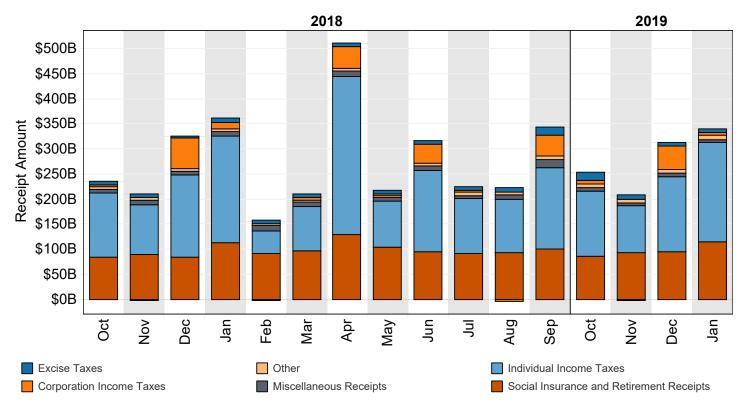
Figure 4. Monthly Receipts, Outlays, and Budget Deficit/Surplus of the U.S. Government, Cumulative, Fiscal Years 2018 and 2019





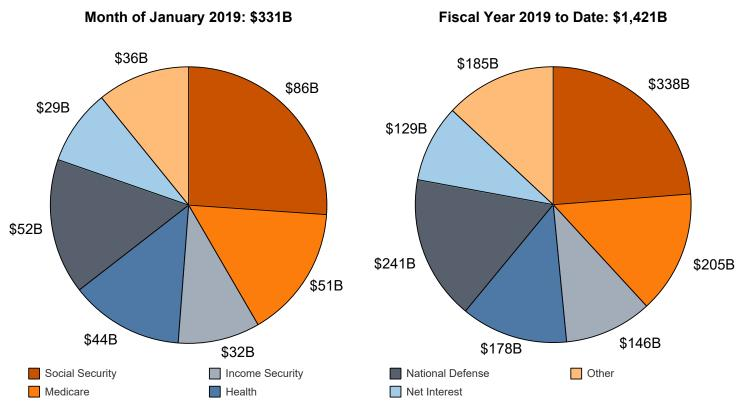






"Other" Includes: Customs Duties and Estate and Gift Taxes

*Disclaimer: Other category is subject to change due to negative balances held.



^{*}Disclaimer: Other category is subject to change due to negative balances held.

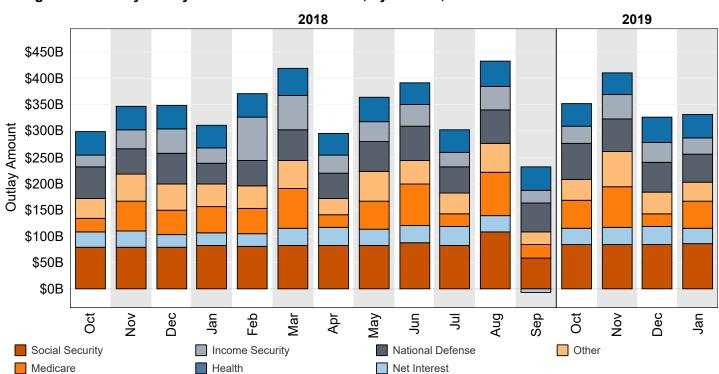


Figure 8. Monthly Outlays of the U.S. Government, by Source, Fiscal Years 2018 and 2019

"Other" Includes: Administration of Justice, Agriculture, Commerce and Housing Credit, Community and Regional Development, Education, Training, Employment, and Social Services, Energy, General Government, General Science, Space, and Technology, International Affairs, Natural Resources and Environment, Transportation, Undistributed Offsetting Receipts, Veterans' Benefits and Services.

Table 3. Summary of Receipts and Outlays of the U.S. Government, January 2019 and Other Periods [\$ millions]

	[\$ millions]	-	1	
Classification	This Month	Current Fiscal Year to Date	Comparable Prior Period Year to Date	Budget Estimates Full Fiscal Year ¹
Budget Receipts				
Individual Income Taxes	197,136	569,931	602,726	1,705,230
Corporation Income Taxes	6,754	59,863	75,533	225,472
Social Insurance and Retirement Receipts:				
Employment and General Retirement (Off-Budget)	86,143	284,130	268,821	911,061
Employment and General Retirement (On-Budget)	25,626	94,646	90,060	282,507
Unemployment Insurance	3,038	8,922	11,364	44,598
Other Retirement	256	1,483	1,486	4,944
Excise Taxes	6,776	36,204	27,738	97,502
Estate and Gift Taxes	1,092	6,126	7,550	17,320
Customs Duties	6,628	24,455	12,634	40,007
Miscellaneous Receipts	6,530	25,458	32,637	95,743
Total Receipts	339,980	1,111,217	1,130,550	3,424,384
(On-Budget)	253,837	827,087	861,728	2,513,323
(Off-Budget)	86,143	284,130	268,821	911,061
Budget Outlays				
Legislative Branch	419	1,697	1,669	5,223
Judicial Branch	512	2,590	2,612	8,033
Department of Agriculture	13,122	63,782	63,639	123,688
Department of Commerce	432	4,215	2,438	13,694
Department of DefenseMilitary Programs	46,828	218,755	195,844	657,660
Department of Education	9,708	26,691	23,064	77,276
Department of Energy	2,566	9,188	8,292	30,638
Department of Health and Human Services	96,085	385,112	347,637	1,234,392
Department of Homeland Security	3,243	19,770	29,979	63,128
Department of Housing and Urban Development	3,797	15,197	14,445	46,519
Department of the Interior	725	4,396	5,284	14,147
Department of Justice	2,462	11,301	12,184	36,523
Department of Labor	4,983	10,147	11,467	39,342
Department of State	1,668	9,973	8,937	27,678
Department of Transportation	4,377	23,597	24,123	83,520
Department of the Treasury:				
Interest on Treasury Debt Securities (Gross)	27,811	192,032	174,068	591,442
Other	5,229	18,375	19,719	106,324
Department of Veterans Affairs	8,614	67,095	54,266	202,160
Corps of Engineers	593	2,269	2,013	8,602
Other Defense Civil Programs	1,747	21,615	17,790	62,144
Environmental Protection Agency	622	2,922	3,097	5,921
Executive Office of the President	9	119	132	407
General Services Administration	656	535	-143	1,005
International Assistance Programs	832	4,330	6,233	27,272
National Aeronautics and Space Administration	878	6,364	6,632	21,115
National Science Foundation	461	2,196	2,275	7,495
Office of Personnel Management	9,378	34,393	32,176	100,942
Small Business Administration	90	431	586	1,182
Social Security Administration	86,768	356,811	335,532	1,104,614
Independent Agencies	2,893	10,851	3,611	65,509
Allowances Undistributed Offsetting Receipts:				-7,037
Interest	-130	-63,042	-63,315	-146,654
Other	-130 -6,080	-63,042 -42,239	-40,019	-140,054 -104,263
		1,421,467		
Total Outlays	331,297		1,306,266	4,509,641
(On-Budget)	256,094	1,148,449	1,052,116	3,599,751
(Off-Budget)	75,203	273,018	254,150	909,890
Surplus (+) or Deficit (-) (On-Budget)	+8,683	-310,250 -321,362	-175,717 -190,388	-1,085,257 -1,086,428
(Off-Budget)	+10,940	+11,112	+14,671	+1,171
(On-Duuget)	+10,940	±11,112	±14,0/1	+ 1,171

1 These estimates are based on the FY 2019 Mid-Session Review, released by the Office of Management and Budget on July 13, 2018.

Note: Details may not add to totals due to rounding.

... No Transactions

Table 4. Receipts of the U.S. Government, January 2019 and Other Periods

		This Month		Current	Fiscal Year	to Date	Prior F	iscal Year to	Date
Classification	Gross Receipts	Refunds (Deduct)	Receipts	Gross Receipts	Refunds (Deduct)	Receipts	Gross Receipts	Refunds (Deduct)	Receipts
Individual Income Taxes									
Withheld	109,148			452,062			496,984		
Presidential Election Campaign Fund	(**)			2			2		
Other	89,548			142,961			130,958		
Total Individual Income Taxes	198,697	1,560	197,136	595,025	25,095	569,931	627,943	25,218	602,72
Corporation Income Taxes	8,363	1,610	6,754	73,209	13,346	59,863	95,069	19,535	75,53
Social Insurance and Retirement Receipts:									
Employment and General Retirement: Federal Old-Age and Survivors Insurance Trust Fund:									
Federal Insurance Contributions Act Taxes	66,093		66,093	226,744		226,744	215,980		215,98
Self-Employment Contributions Act Taxes	6,505		6,505	7,363		7,363	7,107		7,10
Adjustments Attributable to Prior Years-FICA				-250		-250	-4,682		-4,68
Adjustments Attrbutable to Prior Years-SECA				-1,114		-1,114	-1,093		-1,09
Total Federal Old-Age and Survivors Insurance Trust Fund	72,598		72,598	232,743		232,743	217,312		217,31
Federal Disability Insurance Trust Fund:									
Federal Insurance Contributions Act Taxes	12,008		12,008	49,968		49,968	51,034		51,03
Self-Employment Contributions Act Taxes	1,537		1,537	1,740		1,740	1,679		1,67
Adjustments Attributable to Prior Years-FICA				-54		-54	-1,013		-1,01
Adjustments Attributable to Prior Years-SECA				-267		-267	-191		-19
Total Federal Disability Insurance Trust Fund	13,545		13,545	51,387		51,387	51,509		51,50
Federal Hospital Insurance Trust Fund:									
Federal Insurance Contributions Act Taxes	22,084		22,084	90,037		90,037	86,555		86,55
Self-Employment Contributions Act Taxes	3,028		3,028			3,453			3,34
Adjustments Attributable to Prior Years-FICA				-190		-190			-1,59
Adjustments Attributable to Prior Years-SECA				-481		-481	-192		-19
Total Federal Hospital Insurance Trust Fund	25,112		25,112	92,820		92,820	88,112		88,11
Railroad Retirement:									
Rail Pension and Supplemental Annuity	295		295	926	(**)	926	973	(**)	97
Social Security Equivalent Account	219		219		(**)	900	975		97
Total Employment and General Retirement	111,769		111,769	378,775	(**)	378,776	358,882		358,88
			,	0.0,0	()	0.0,0	000,002	()	000,00
Unemployment Insurance: Deposits by States	1,903		1,903	7,031		7,031	7,346		7,34
Federal Unemployment Taxes	1,903		1,903			1,824	3,964		3,95
Railroad Unemployment Taxes	32		32			67			6,50
Total Unemployment Insurance	3,038		3,038	8,929	8	8,922	11,375		11,30
						0,022			
Other Retirement:	254		254	1,474		1,474	1,475		1,47
Federal Employees' RetirementEmployee Share Non-Federal Employees Retirement	204		254			1,474			1,47
Total Other Retirement	256		256	1,483		1,483			1,48
Total Social Insurance and Retirement Receipts	115,064		115,064	389,188	7	389,181	371,742	11	371,73
Excise Taxes:	0.000	10	0.040	00 500	0.070	10.000	44.405	4 4 6 6	10.0
Miscellaneous Excise Taxes	2,262				2,976	19,622			13,31
Airport and Airway Trust Fund	1,209					4,349			3,76
Highway Trust Fund	3,351			12,226	103	12,123			10,53
Black Lung Disability Trust Fund	30		30		2 070	109	124		12
Total Excise Taxes	6,852				3,079	36,204			27,73
Estate and Gift Taxes	1,151		· · ·		288	6,126	· · · · · · · · · · · · · · · · · · ·		7,55
Customs Duties	6,662	34	6,628	25,077	622	24,455	13,143	508	12,63
Miscellaneous Receipts:									
Deposit of Earnings, Federal Reserve System	4,854		4,854			18,274	25,333		25,33
Universal Service Fund	825		825			3,288			3,07
	852	(**)	852		8	3,895	4,235		4,22
All Other	-								
	6,531	(**)	6,530	25,465	8	25,458	32,644	8	32,63
All Other	-				8 42,445	25,458 1,111,217			32,63 1,130,55
All Other Total Miscellaneous Receipts	6,531	3,338	339,980	1,153,662				46,708	

Note: Details may not add to totals due to rounding.

(**) Less than absolute value of \$500,000

... No Transactions

Joint Partner: Joint P	Outing Recent to the set of the set o			This Month		Current	t Fiscal Year	to Date	Prior	Fiscal Year t	Date
Similar 77 (^+) 77 321 1 30.00 304 1 1 Mouse of Representables 120 ('') 120 478 41 477 477 41 1 6 1 1 6 1	Signam 17 (") 170 182 1 200 394 1 Mouse of Representables 120 (") 120 478 41 477 470 1 John Brens 1 1 6 Comparison Discover Discove	Classification		Applicable Receipts	Outlays		Applicable Receipts	Outlays		Applicable Receipts	Outlays
House of Regressinations 120 (") 120 (") 120 (") 120 (") 14 1 <th1< th=""></th1<>	House of Regresentatives 120 (") 120 4.18 1 4.1 4.1 Captor Indea 30 30 141 141 141 141 Captor Indea 30 30 141 1 141 141 141 141 141 141 141 141 141 141 141 141	egislative Branch:								•	
House of Regresentatives 120 (") 120 478 4 47 470 470 470 Capto Ploid 30 30 11 16 17 18 17 17 18 17 17 18 17 17 18 17 18 17 17 18 17 18 17 18 17 18 18 18 18 18 18 18 17 18 18 18 18 18 18 18 18 1	House of Regresentatives 120 (") 120 4.18 1 4.1 4.1 Captor Indea 30 30 141 141 141 141 Captor Indea 30 30 141 1 141 141 141 141 141 141 141 141 141 141 141 141	Senate	77	7 (**)	77	321	1	320	304	1	30
Capital Protocing 30 30 30 30 30 30 30 30 30 30 30 30 <td>Capeta Policie 30 30 111 111</td> <td>House of Representatives</td> <td>120</td> <td></td> <td></td> <td>478</td> <td>3 1</td> <td>477</td> <td>470</td> <td>) 1</td> <td>46</td>	Capeta Policie 30 30 111 111	House of Representatives	120			478	3 1	477	470) 1	46
Cargesonia Budget Office 4 4 17 17 17 17 Libray of Congress 53 14 55 22 2 20 1 1 Corrent of Printing Otto 19 47 101 5 1 5 220 210 1 Government Printing Otto 15 1.5 1.5 1.5 1.7 2	Golgensesonal Biodget Office 4 4 17 17 17 17 Library of Congress 65 1 55 225 2 220 11 Library of Congress 65 1 55 225 42 220 15 Government Printing Office 63 52 200 58 24 Other Legislative Branch 8 8 35 7	Joint Items		1	1	6	;	6	6	;	
Architect the Capitol 53 (*) 53 222 3 3<	Achilard of the Capilol 53 (*) 53 222 1 5 3	Capitol Police	30)	30	141		141	141		14
Libray of Congress 55 1 55 235 4 237 237 5 3 Government Accountability Office 13 5 200 747 67 75 200 100 77 70	Library of Congress 55 1 55 24 257 4 251 <t< td=""><td>Congressional Budget Office</td><td>4</td><td>1</td><td>4</td><td>17</td><td></td><td>17</td><td>17</td><td></td><td>,</td></t<>	Congressional Budget Office	4	1	4	17		17	17		,
Government Printing Office 19	Government Printing Office 19	Architect of the Capitol	53	3 (**)	53	222	2 2	220	219) 1	21
Government Accountability Office 53	Government Accountability Office 53	Library of Congress	55	5 1	55	235	5 4	231	237	7 5	23
United States Tax Court 2 2 15 15 17 Proprietage Tax Pacaples from the Public	United States Tax Cout 2	Government Printing Office	19		19	47		47	61		6
Bit B Mathematical Section Mathema	Other Legislative Branch Agencies 8	· · · · · · · · · · · · · · · · · · ·									19
Propriority Receipts from the Public	Proprietary Receips from the Public										1
(*) (*) (*) (*) -6 -6 -2 Indiadglery Tensactions 423 4 419 1,770 144 1,667 1,655 166 1, Judicial Branch: 5 5 25 25 32 Courts of Appeals, District Courts, and Other Judicial 5 5 25 25 32 Cher 14 160 173 73 73 73 73 74 74 74 74 74 74 74 74 74 74 74 74 74 74 74 74 74 74 76 76	(*)		8								2
Total-Legislative Branch 423 4 419 1,710 14 1,697 1,685 16 1, 1,087 Suprome Courl of the Units States 5 5 25 25 32 Services 505 505 2,520 2,537 2,0 Other 14 14 14 17 17 37 2,0 Other 12 12 2,200 2,259 2,0 2,0 2,0 2,00 2,00 2,00 2,00 4,0 2,00 2,00 2,00 2,00 3,00 1,00 1,00 1,00 1,00 1,00 1,00 1,00 1,00 1,00 1,00 1,00 1,00 1,00 1,00 1,00 1,00 1,00	Total-Legislative Branch 423 4 419 1,710 14 1,687 1,685 16 1, 104/12 Supremo Court of the United States 5 5 2.5 2.5 3.2 2.5 <										
Judical Branch: Judical Branch: Contra of Appeals, District Courts, and Other Judical Services 5 5 25 25 32 Contra of Appeals, District Courts, and Other Judical Services 505 505 2.520 2.537 2 Other 14 14 167 173 73 74 74 74 73 73 73 74 74 74 74 74 74 74 74 74 74 74 74 75 75 75 75 75 75 75 75 76 76 76 76 75	Judicial Branch: Judicial Branch: Judicial Branch: Judicial Branch: Contro Appeals, District Courts, and Other Judicial 5			,							
Supreme Court of the United States 5 5 25 28 32 Services 505 2.500 2.537 2.520 2.537 2.520 2.537 2.520 2.537 2.520 2.537 7.3 </td <td>Supreme 5 5 25 28 32 Services 505 </td> <td>TotalLegislative Branch</td> <td>423</td> <td>3 4</td> <td>419</td> <td>1,710</td> <td>14</td> <td>1,697</td> <td>1,685</td> <td>16</td> <td>1,66</td>	Supreme 5 5 25 28 32 Services 505	TotalLegislative Branch	423	3 4	419	1,710	14	1,697	1,685	16	1,66
Courts Appeals. District Courts, and Other Judicial Services Sofs Sofs <td>Courte of Appeals, District Courts, and Other Judicial Services Soft </td> <td>Judicial Branch:</td> <td></td> <td></td> <td></td> <td></td> <td></td> <td></td> <td></td> <td></td> <td></td>	Courte of Appeals, District Courts, and Other Judicial Services Soft	Judicial Branch:									
Other 14	Other 14	•	Ę	5	5	25	;	25	32	2	3
Proprietary Receipts from the Public	Proprietary Receipts from the Public										2,53
Intrabudgetary Transactions (") 7.3 7.3 7.3 Total-Judicial Branch 554 12 512 2,600 500 2,556 45 2, Agriculture: 74 4.17 4.17 37.2 7.2 Agricultural Research Service 74 74 4.17 7.3 7.3 7.3 7.3 7.3 7.3 7.3 7.3 7.3 7.3 7.3 7.3 7.3 7.3 7.3 7.3 7.3	Infrasedons (") 7.3 7.3 7.3 7.3 7.3 7.3 7.3 7.33 7.33 7.33		14								17
Total-Judicial Franch 524 12 512 2,640 50 2,590 2,656 45 2,250 Department of Agriculture: 74	Total-Judicial Branch 524 12 512 2,640 50 2,690 2,666 45 2 Aprioulural Research Service Antional Institute of Food and Agriculture: 74										
Department of Agriculture:	Spanner of Agriculture:										-8
Agricultural Research Service 74	Agricultural Research Service 74 74 417 417 417 417 417 417 417 417 417 417 417 417 417 417 417	TotalJudicial Branch	524	4 12	512	2,640	50	2,590	2,656	i 45	2,61
National Institute of Food and Agriculture: Hesearch and Education Activities 44	National Institute of Food and Agriculture: Research and Education Activities 44 44 232	Department of Agriculture:									
Research and Education Activities 44	Research and Education Activities 44	-	74	1	74	417	·	417	372		37
Extension Activities 30 30 178 178 176 Other 8	Extension Activities 30 30 178 178 156 Other 8 71 375 333 300 Food Safety and Inspection Service 71 71 375 306 Apricultural Marketing Service 111 71 375 306 Administrative and Operation Service 118 52	National Institute of Food and Agriculture:									
Other 8 71 375 386 33 30 Animal and Plant Health Inspection Service 71 71 375 375 386 375 386 375 386 375 386 375 386 375 386 386 Androlly and Inspection Service 118 118 504 504 386 386 Management Agency: 7134 24 7,110 6,709 183 60, Staffses and Expenses 76 75 77 71 71 71 71 71 71 71 71 71 71 71 71 71 710	Other 8	Research and Education Activities	44	1	44	232		232	235	5	23
Animal and Plant Health Inspection Service 71 71 375 386 1 Food Safety and Inspection Service 11 11 292 351 1 Apricultural Marketing Service 118 118 504 504 386 18 Administrative and Operating Expenses 5	Animal and Plant Health Inspection Service 71 71 375 386 Food Safety and Inspection Service 11 11 292 351 Apricultural Marketing Service 118 504 504 366 Risk Management Agency: 5 5 5 25 7 6.709 183 6. Federal Crop Insurance Corporation Fund 988 (**) 987 7.134 24 7.10 6.709 183 6. Salaries and Expenses 76 76 375 375 384 Agricultural Disaster Relief Fund (**) (**) (**) (**) (**) (**) (**) Agricultural Event Agricultural Disaster Relief Fund (**) (**) Agricultural Credit Lorypratio 1.561	Extension Activities	30)	30	178	3	178	156	ii	15
Food Safety and Inspection Service 11 11 292 351 366 Agricultural Marketing Service 118 118 504 386 386 Administrative and Operating Expenses 5 5 25 27 Federal Crop Insurance Corporation Fund 988 (*') 997 7,134 24 7,110 6,709 183 6,6 Salaries and Expenses 5 (*') 987 7,714 24 7,110 6,709 183 6,6 Commodity Credit Corporation 1,584 568 1,016 17,528 16,363 16,147 1,868 14, Tobacco Trust Fund (*') (*') (*') 12 1,528 16,561 16,167 1,868 14, Tobacco Trust Fund (*') (*') 12 12 12 12 <td>Food Safety and Inspection Service 11 11 292 351 Agricultural Marketing Service 118 118 504 386 Administrative and Operating Expenses 5 5 25 25 27 Federal Crop Insurance Corporation Fund 988 (*') 997 7,134 24 7,110 6,709 183 6, Salardes and Expenses 5 ('') </td> <td>Other</td> <td>3</td> <td>3</td> <td>8</td> <td>33</td> <td>3</td> <td></td> <td></td> <td></td> <td>3</td>	Food Safety and Inspection Service 11 11 292 351 Agricultural Marketing Service 118 118 504 386 Administrative and Operating Expenses 5 5 25 25 27 Federal Crop Insurance Corporation Fund 988 (*') 997 7,134 24 7,110 6,709 183 6, Salardes and Expenses 5 ('')	Other	3	3	8	33	3				3
Agricultural Marketing Service 118 118 504 504 386 188 Risk Management Agency: 5 25 525 25 27 Federal Crop Insurance Corporation Fund 988 (*') 987 7,134 24 7,110 6,709 183 6,6 Farm Service Agency: (*') <td< td=""><td>Agricultural Marketing Service 118 118 504 386 Risk Management Agency: Administrative and Operating Expenses 5 5 25 25 27 Federal Crop Insurance Corporation Fund 988 (*') 987 7,134 24 7,110 6,709 183 6. Farm Service Agency: Statres and Expenses 76 77 375 384 Salaries and Expenses 76 76 375 (*')</td><td></td><td></td><td></td><td></td><td></td><td></td><td></td><td></td><td></td><td>38</td></td<>	Agricultural Marketing Service 118 118 504 386 Risk Management Agency: Administrative and Operating Expenses 5 5 25 25 27 Federal Crop Insurance Corporation Fund 988 (*') 987 7,134 24 7,110 6,709 183 6. Farm Service Agency: Statres and Expenses 76 77 375 384 Salaries and Expenses 76 76 375 (*')										38
Risk Management Agency: Administrative and Operating Expenses 5 5 25 26 27 Faderal Crop ration Fund 988 (*) 997 7,134 24 7,110 6,709 183 6.0 Fam Service Agency: 76 76 375 67 76 375 384 78 Salaries and Expenses 76 76 375 67 76 375 384 78 76 375 384 78 76 375 384 76 375 384 78 76 375 384 78 77 77 77 77 77 77 78 78 78 78 78 78 78 78 7	Risk Management Agency: Administrative and Operating Expenses 5 5 25 26 27 Fedral Crop Insurance Corporation Fund 988 (*) 987 7,134 24 7,110 6,709 183 6. Salares and Expenses 76 76 375 67 384 Solares and Expenses 76 76 375 (*) (*) (*) (*) (*) (*) (*) (*) (*) (*) (*) (*) (*) (*) (*) (*) (*) (*) (*) (*) (*) (*) (*) (*) (*) (*) (*) (*)										35
Administrative and Operating Expenses 5 2.5 2.7 Federal Crop Insurance Corporation Fund 988 (**) 997 7,134 2.4 7,110 6,709 183 6,1 Stalanes and Expenses 76 76 375 6,709 183 6,1 USDA Supplemental Assistance (*) 76 375 77 384 5 2.8 76 77 10 6,709 183 6,3 USDA Supplemental Assistance (*) (*) (*) (*) (*) (*) 76 375 78 384 76 76 76 76 76 76 78 76 76 77 77 76 76 76 76 76 76 76 76 <td>Administrative and Operating Expenses 5 5 2.5 25 2.7 Federal Crop Insurance Corporation Fund 988 (**) 997 7,134 24 7,110 6,709 183 6, Salaries and Expenses 76 76 375 384 4 4 4 4 4 4 4 4 4 76 375 6 4 4 4 4 4 4 4 4 4 4 4 4 4 4 35 1 4 186 14, 4 4 4 4 4 100 22 4 2 10 10 10 10 10 10 10<</td> <td></td> <td>118</td> <td>3</td> <td>118</td> <td>504</td> <td>·</td> <td>504</td> <td>386</td> <td>·····</td> <td>38</td>	Administrative and Operating Expenses 5 5 2.5 25 2.7 Federal Crop Insurance Corporation Fund 988 (**) 997 7,134 24 7,110 6,709 183 6, Salaries and Expenses 76 76 375 384 4 4 4 4 4 4 4 4 4 76 375 6 4 4 4 4 4 4 4 4 4 4 4 4 4 4 35 1 4 186 14, 4 4 4 4 4 100 22 4 2 10 10 10 10 10 10 10<		118	3	118	504	·	504	386	·····	38
Federal Crop Insurance Corporation Fund 988 (**) 987 7,134 24 7,110 6,709 183 6,i Farm Service Agency:	Federal Crop Insurance Corporation Fund 988 (**) 987 7,134 24 7,110 6,709 183 6, Farm Service Agency:		,	-		05		05	07	,	_
Farm Service Agency: Salaries and Expenses 76 75 375 384 5 Sub Stappelmental Assistance (**) (**) <td>Farm Service Agency: 76 76 375 375 384 Salaries and Expenses 76 77 375 384 USDA Supplemental Assistance (*') (*')<td></td><td></td><td></td><td></td><td></td><td></td><td></td><td></td><td></td><td>2</td></td>	Farm Service Agency: 76 76 375 375 384 Salaries and Expenses 76 77 375 384 USDA Supplemental Assistance (*') (*') <td></td> <td></td> <td></td> <td></td> <td></td> <td></td> <td></td> <td></td> <td></td> <td>2</td>										2
Salaries and Expenses 76 76 375 375 384 1 USDA Supplemental Assistance (") (")	Salaries and Expenses 76 76 375 375 384 USDA Supplemental Assistance (**) (**) <		988	3 (^^)	987	7,134	24	7,110	6,709	183	6,52
USDA Supplemental Assistance (**) (**)	USDA Supplemental Assistance (**) (**)										
Agricultural Disaster Relief Fund (**) (**) (**) (**) (**) Commodity Credit Corporation 1,584 558 1,016 17,581 1,528 16,053 16,147 1,868 14, Commodity Credit Corporation (**) <td>Agricultural Disaster Relief Fund (**) (**) (**) (**) (**) (**) (**) Commodity Credit Corporation 1,584 558 1,016 17,581 1,528 16,033 16,147 1,868 14, Agricultural Credit Insurance Fund (*) (</td> <td>· · · · · · · · · · · · · · · · · · ·</td> <td></td> <td></td> <td></td> <td></td> <td></td> <td></td> <td></td> <td></td> <td>38</td>	Agricultural Disaster Relief Fund (**) (**) (**) (**) (**) (**) (**) Commodity Credit Corporation 1,584 558 1,016 17,581 1,528 16,033 16,147 1,868 14, Agricultural Credit Insurance Fund (*) (· · · · · · · · · · · · · · · · · · ·									38
Commodity Credit Corporation 1,584 568 1,016 17,581 1,528 16,053 16,147 1,868 14,17 Tobacco Trust Fund (**) <t< td=""><td>Commodity Credit Corporation 1,584 568 1,016 17,581 1,528 16,053 16,147 1,868 14, Tobacco Trust Fund Agricultural Credit Insurance Fund 2 4 -2 81 17 64 110 28 Other 1 1 24 24 35 Total-Farm Service Agency 1.661 572 1,089 18,061 1,545 16,516 16,675 1,896 14, Natural Resources Conservation Service: </td><td></td><td></td><td></td><td></td><td></td><td></td><td></td><td></td><td></td><td>(*</td></t<>	Commodity Credit Corporation 1,584 568 1,016 17,581 1,528 16,053 16,147 1,868 14, Tobacco Trust Fund Agricultural Credit Insurance Fund 2 4 -2 81 17 64 110 28 Other 1 1 24 24 35 Total-Farm Service Agency 1.661 572 1,089 18,061 1,545 16,516 16,675 1,896 14, Natural Resources Conservation Service:										(*
Tobacco Trust Fund (**) <td>Tobacco Trust Fund (**) (**)<td>•</td><td></td><td>,</td><td></td><td></td><td></td><td></td><td></td><td></td><td>(*</td></td>	Tobacco Trust Fund (**) <td>•</td> <td></td> <td>,</td> <td></td> <td></td> <td></td> <td></td> <td></td> <td></td> <td>(*</td>	•		,							(*
Agricultural Credit Insurance Fund 2 4 -2 81 17 64 110 28 Other 1 1 24 24 35 Total-Farm Service Agency 1,661 572 1,089 18,061 1,552 16,516 16,675 1,896 14, Natural Resources Conservation Service:	Agricultural Credit Insurance Fund 2 4 -2 81 17 64 10 28 Other 1 1 24 24 35 Total-Farm Service Agency 1.661 572 1.089 18.061 1.545 16.516 16.675 1.896 14. Natural Resources Conservation Service:	· ·			,					,	14,27
Other 1 1 24 35 Total-Farm Service Agency 1,661 572 1,089 18,061 1,545 16,516 16,675 1,896 14, Natural Resources Conservation Service: 33 33 236 236 256 1 Conservation Operations 33 396 1.572 1,499 1 Other 12 396 78 41 1 20 78 1 1 20 1 1 1 1 1,690 14, Natural Resources Conservation Operations 33	Other 1 1 24 35 Total–Farm Service Agency 1,661 572 1,089 18,061 1,545 16,516 16,675 1,896 14, Natural Resources Conservation Service: 2 2 1,651 1,572 1,896 1,572 1,499 1 Conservation Operations 33 336 1,572 1,572 1,499 1 Other 12 12 78 78 41 1 24 35 1 1 24 35 1 1 1 1 1 1 1 1 1 1 1 1 1 1 1 1 1 1 1 1 1 1										(*
TotalFarm Service Agency 1,661 572 1,089 18,061 1,545 16,516 16,675 1,896 14, Natural Resources Conservation Service: 33 33 236 236 256 4 Farm Security and Rural Investment Programs 396 396 1,572 1,572 1,499 1,611 Guther 12 12 78 78 41 1,611 572 1,499 1,611 572 1,499 1,611 572 1,499 1,611 572 1,499 1,611 572 1,499 1,611 572 1,499 1,61 572 1,690 1,61 572 1,499 1,61 572 1,690 1,61 572 1,690 1,61 576 1,61 576 1,61 576 1,61 576 1,61 576 576 576 576 576 576 576 576 <t< td=""><td>TotalFarm Service Agency 1,661 572 1,089 18,061 1,545 16,516 16,675 1,896 14, Natural Resources Conservation Service: 33 33 236 236 256 Farm Security and Rural Investment Programs 396 396 1,572 1,572 1,499 1, Rural Development 12 12 78 76 41 Rural Housing Service: </td><td>-</td><td></td><td></td><td></td><td></td><td></td><td>0.4</td><td></td><td></td><td></td></t<>	TotalFarm Service Agency 1,661 572 1,089 18,061 1,545 16,516 16,675 1,896 14, Natural Resources Conservation Service: 33 33 236 236 256 Farm Security and Rural Investment Programs 396 396 1,572 1,572 1,499 1, Rural Development 12 12 78 76 41 Rural Housing Service:	-						0.4			
Natural Resources Conservation Service: 33 33 236 256 246 256 1,572 1,499 1,572	Natural Resources Conservation Service: 33 33 236 256 Farm Security and Rural Investment Programs 396 396 1,572 1,572 1,499 1, Other 12 12 78 78 41 Rural Development 70 26 61 Rural Housing Insurance Fund 64 -33 97 187 151 36 180 159 Rental Assistance Program 100 100 394 392 Other 4 4 44 48 4 44 48 Rural Utilities Service: 15 3 12 183 21 162 179 28 Foreign Agricultural Service 22 255 556 568 Foreign Agricultural Service: 22 24,134 <td></td> <td></td> <td></td> <td></td> <td></td> <td></td> <td></td> <td></td> <td></td> <td>3</td>										3
Conservation Operations 33 33 236 236 256 1 Farm Security and Rural Investment Programs 396 396 1,572 1,572 1,499 1, Other 12 12 78 78 41 1, Rural Development 70 26 61 78 Rural Housing Service: 151 36 180 159 Rural Housing Insurance Fund 64 -33 97 187 151 36 180 159 Rental Assistance Program 100 4 44 44 392 37 Rural Electrification and Telecommunications Fund 8 -44 52 533 1,502 -968 471 585 -0 Foreign Agricultural Service: 22 22 555 568 44 44 24,134 24,755	Conservation Operations 33 33 236 236 256 Farm Security and Rural Investment Programs 396 396 1,572 1,572 1,499 1, Other 12 12 78 78 41 1 Rural Development 30 26 26 61 Rural Housing Insurance Fund 64 -33 97 187 151 36 180 159 Rental Assistance Program 100 44 44 44 392 Rural Utilities Service: 4 44 48 450 453 1,502 -968 471 585 -568 450 -555 568 44 -22 555 555 568 44 -24 150		1,00	572	1,069	10,001	1,545	10,510	10,075	1,690	14,77
Farm Security and Rural Investment Programs 396 396 1,572 1,572 1,499 1, Other 12 12 78 78 41 12 Rural Development 730 78 41 12 Rural Housing Service: 730 26 26 61 Rural Housing Insurance Fund 64 40 394 392 394 Rental Assistance Program 100 100 394 394 392 4 Rural Utilities Service: 4 44 44 4 48 4 4 4 4 4 4 4 4 4 4 4 4 4	Farm Security and Rural Investment Programs3963961,5721,5721,4991,Other12127878411Rural Development-3030262661Rural Housing Service:30262661Rural Housing Insurance Fund64-339718715136180159Rental Assistance Program100100394394392Other44444448Rural Electrification and Telecommunications Fund8-44525331,502-968471585-Other153121832116217928Foreign Agricultural Service222255555556824,75524,								0.50		
Other 12 12 78 78 41 Rural Development -30 -30 26 26 61 Rural Housing Service: -30 26 26 61 Rural Housing Insurance Fund 64 -33 97 187 151 36 180 159 Rental Assistance Program 100 100 394 44 48 48 44 48 48 44 48 48 41 48 48 41 48 48 41 48 41 41 48 41 48 41 41 48 41 41 41 41 41 41 41 41 41 </td <td>Other 12 12 78 78 41 Rural Development -30 -30 26 26 61 Rural Housing Service: -33 97 187 151 36 180 159 Rural Housing Insurance Fund 64 -33 97 187 151 36 180 159 Rental Assistance Program 100 100 394 44 48 Rural Utilities Service: 4 44 44 48 Rural Electrification and Telecommunications Fund 8 -44 52 533 1,502 -968 471 585 - Other 15 3 12 183 21 162 179 28 Foreign Agricultural Service: 22 255 555 568 Supplemental Nutrition Service: 2,183 8,762 <!--</td--><td>1</td><td></td><td></td><td></td><td></td><td></td><td></td><td></td><td></td><td>25</td></td>	Other 12 12 78 78 41 Rural Development -30 -30 26 26 61 Rural Housing Service: -33 97 187 151 36 180 159 Rural Housing Insurance Fund 64 -33 97 187 151 36 180 159 Rental Assistance Program 100 100 394 44 48 Rural Utilities Service: 4 44 44 48 Rural Electrification and Telecommunications Fund 8 -44 52 533 1,502 -968 471 585 - Other 15 3 12 183 21 162 179 28 Foreign Agricultural Service: 22 255 555 568 Supplemental Nutrition Service: 2,183 8,762 </td <td>1</td> <td></td> <td></td> <td></td> <td></td> <td></td> <td></td> <td></td> <td></td> <td>25</td>	1									25
Rural Development -30 -30 26 26 61 Rural Housing Service: Rural Housing Insurance Fund 64 -33 97 187 151 36 180 159 Rental Assistance Program 100 100 394 394 392 394 Other 4 4 44 44 48 48 44 48 48 44 44 44 48 48 44 48 48 44 52 533 1,502 -968 471 585 - 505 568 48 22 2162 179 28 - 49 49 49 49 49 49 49 49 49 49 49 49 49 49	Rural Development -30 26 26 61 Rural Housing Service: Rural Housing Insurance Fund 64 -33 97 187 151 36 180 159 Rental Assistance Program 100 100 394 394 392 Other 4 4 44 44 48 Rural Electrification and Telecommunications Fund 8 -44 52 533 1,502 -968 471 585 - Other 15 3 12 183 21 162 179 28 Foreign Agricultural Service: 22 22 555 555 568 Foreign Agricultural Service: 22 22 555 568 Supplemental Nutrition Service: 2 24,134 24,755 24, 44 Supplemental Nutrition Programs 2,183 2,183 8,762			`				=0			1,49
Rural Housing Service: Rural Housing Insurance Fund 64 -33 97 187 151 36 180 159 Rental Assistance Program 100 100 394 394 392 37 Other 4 4 44 44 48 4 Rural Utilities Service: 4 44 44 48 585 - Rural Electrification and Telecommunications Fund 8 -44 52 533 1,502 -968 471 585 - Other 15 3 12 183 21 162 179 28 - Foreign Agricultural Service 22 22 555 555 568 44 Food and Nutrition Service: 24,134 24,134 24,755 24,134 Supplemental Nutrition Assistance Program 7,341 2,183 8,762 8,762	Rural Housing Service: Rural Housing Insurance Fund 64 -33 97 187 151 36 180 159 Rental Assistance Program 100 100 394 394 392 Other 4 4 44 44 48 Rural Lutilities Service: 4 44 44 48 Rural Electrification and Telecommunications Fund 8 -44 52 533 1,502 -968 471 585 -6 Other 15 3 12 183 21 162 179 28 - Foreign Agricultural Service 22 22 555 558 Food and Nutrition Service: 24,134 24,134 24,755 24, 64 Supplemental Nutrition Assistance Program 7,341 2,183 8,762 8,762 8,614 8, <t< td=""><td></td><td></td><td>`</td><td></td><td></td><td></td><td></td><td></td><td></td><td>4</td></t<>			`							4
Rural Housing Insurance Fund 64 -33 97 187 151 36 180 159 Rental Assistance Program 100 100 394 394 392 394 Other 4 4 44 44 48 4 Rural Utilities Service: 4 44 44 48 Rural Electrification and Telecommunications Fund 8 -44 52 533 1,502 -968 471 585 -0 Other 15 3 12 183 21 162 179 28 -0 Foreign Agricultural Service 22 22 555 568 24 Food and Nutrition Assistance Program 7,341 7,341 24,134 24,134 24,755 24, Child Nutrition Programs 2,183 2,183 8,762 8,614 8,762 Special Supplement	Rural Housing Insurance Fund 64 -33 97 187 151 36 180 159 Rental Assistance Program 100 100 394 394 392 Other 4 4 44 44 48 Rural Utilities Service: 4 44 44 48 Rural Electrification and Telecommunications Fund 8 -44 52 533 1,502 -968 471 585 - Other 15 3 12 183 21 162 179 28 Foreign Agricultural Service 22 22 555 568 Food and Nutrition Service: 21 163 24,134 24,755 24, Supplemental Nutrition Programs 2,183 2,183 8,762 8,762 8,614 8, Special Supplemental Nutrition Program for Women, 2,795 1,795	•	-30		-30	26)	26	61		6
Rental Assistance Program 100 100 394 394 392 392 Other 4 4 44 44 44 48 4 Rural Utilities Service: Rural Electrification and Telecommunications Fund 8 -44 52 533 1,502 -968 471 585 - Other 15 3 12 183 21 162 179 28 - Foreign Agricultural Service 22 22 555 568 24, 365 568 24, Food and Nutrition Service: 22 22,183 8,762 8,614 8,762 Supplemental Nutrition Programs 2,183 2,183 8,762 8,614 8,762 Special Supplemental Nutrition Program for Women, 1,795 1,852 1,4 Other 28 28 150 1,50 1,56	Rental Assistance Program 100 100 394 394 392 Other 4 4 44 44 48 Rural Utilities Service: 4 44 44 48 Rural Electrification and Telecommunications Fund 8 -44 52 533 1,502 -968 471 585 - Other 15 3 12 183 21 162 179 28 Foreign Agricultural Service 22 22 555 568 Food and Nutrition Service: 22 22,183 8,762 8,614 24, Supplemental Nutrition Programs 2,183 2,183 8,762 8,614 8, Special Supplemental Nutrition Program for Women, 2,183 2,795 1,795 1,852 1, Other 28 28 150 150 156	-	~	1 00	07	407	454		400	450	
Other 4 4 44 48 Rural Utilities Service: Rural Electrification and Telecommunications Fund 8 -44 52 533 1,502 -968 471 585 - Other 15 3 12 183 21 162 179 28 - Foreign Agricultural Service 22 22 555 555 568 24,134 24,134 24,755 24,755 24,755 24,755 24,755 24,755 24,755 24,755 24,755 24,755 24,755 24,755 24,755 24,755 24,755 24,755 24,755 24,755 24,755 8,762 8,614 8,762 8,614	Other 4 4 44 48 Rural Utilities Service: Rural Electrification and Telecommunications Fund 8 -44 52 533 1,502 -968 471 585 - Other 15 3 12 183 21 162 179 28 Foreign Agricultural Service 22 22 555 555 568 Food and Nutrition Service: 22 7,341 24,134 24,134 24,755 24, Child Nutrition Programs 2,183 2,183 8,762 8,762 8,614 8, Special Supplemental Nutrition Program for Women, 2,783 8,762 1,795 1,852 1, Other 28 28 150 1,50 156	-			400			00.4			
Rural Utilities Service: Rural Electrification and Telecommunications Fund 8 -44 52 533 1,502 -968 471 585 - Other 15 3 12 183 21 162 179 28 - Foreign Agricultural Service 22 22 555 555 568 24,134 24,134 24,755 24,755	Rural Utilities Service: Rural Electrification and Telecommunications Fund 8 -44 52 533 1,502 -968 471 585 - Other 15 3 12 183 21 162 179 28 Foreign Agricultural Service 22 22 555 555 568 Food and Nutrition Service: 2 7,341 24,134 24,134 24,755 24, Child Nutrition Programs 2,183 2,183 8,762 8,762 8,614 8, Special Supplemental Nutrition Program for Women, 2459 1,795 1,795 1,852 1, Other 28 28 150 150 156 1,	č						4.4			
Rural Electrification and Telecommunications Fund 8 -44 52 533 1,502 -968 471 585 - Other 15 3 12 183 21 162 179 28 - Foreign Agricultural Service 22 22 555 555 568 24,134 24,134 24,755 24,755 24,755 24,755 24,755 24,755 24,755 24,755 24,755 24,755 24,755 24,755 24,755 24,755 24,755 24,755 24,755 24,755 24,755 8,762 8,614 8,762 8,614 8,762 8,614 8,762 8,614 8,762 1,795 1,852 1,7,95 1,852 1,7,95 1,852 <t< td=""><td>Rural Electrification and Telecommunications Fund 8 -44 52 533 1,502 -968 471 585 - Other 15 3 12 183 21 162 179 28 Foreign Agricultural Service 22 22 555 555 568 24,134 24,755 24,755 24,755 24,755 24,755 24,755 24,755 8,762 8,614 8,762 8,614 8,762 8,614 8,762 8,614 8,762 1,795 1,852 1,795 1,852 1,795 1,852 1,795 1,852 1,795 1,56 1,795 1,56 1,795 1,56 1,795 1,56 1,795 1,56 1,795 1,50 <!--</td--><td></td><td>2</td><td>+</td><td>4</td><td>44</td><td>•</td><td>44</td><td>48</td><td>)</td><td>2</td></td></t<>	Rural Electrification and Telecommunications Fund 8 -44 52 533 1,502 -968 471 585 - Other 15 3 12 183 21 162 179 28 Foreign Agricultural Service 22 22 555 555 568 24,134 24,755 24,755 24,755 24,755 24,755 24,755 24,755 8,762 8,614 8,762 8,614 8,762 8,614 8,762 8,614 8,762 1,795 1,852 1,795 1,852 1,795 1,852 1,795 1,852 1,795 1,56 1,795 1,56 1,795 1,56 1,795 1,56 1,795 1,56 1,795 1,50 </td <td></td> <td>2</td> <td>+</td> <td>4</td> <td>44</td> <td>•</td> <td>44</td> <td>48</td> <td>)</td> <td>2</td>		2	+	4	44	•	44	48)	2
Other 15 3 12 183 21 162 179 28 Foreign Agricultural Service 22 22 555 555 568 48 Food and Nutrition Service: 7,341 24,134 24,134 24,755 24, Supplemental Nutrition Assistance Program 7,341 7,341 24,134 8,612 8,614 8,0 Special Supplemental Nutrition Program for Women, 24,139 1,795 1,852 8,0 Other 459 245 1,795 1,795 1,852 1,0	Other 15 3 12 183 21 162 179 28 Foreign Agricultural Service 22 22 555 555 568 Food and Nutrition Service: 3 7,341 24,134 24,134 24,755 24, Supplemental Nutrition Assistance Program 7,341 7,341 24,134 8,762 8,614 8, Special Supplemental Nutrition Program for Women, 2459 1,795 1,795 1,852 1, Other 28 28 150 150 156			3 11	50	522	1 500	060	171	585	-11
Foreign Agricultural Service 22 22 555 555 568 555 Food and Nutrition Service: Supplemental Nutrition Assistance Program 7,341 7,341 24,134 24,134 24,755 8,014 8,014 8,014 8,014 8,014 8,015 1,055 1,852 1,0 0,0000 1,0000 1,0000 1,0000	Foreign Agricultural Service 22 22 555 555 568 Food and Nutrition Service: 7,341 24,134 24,134 24,755 24,000 Supplemental Nutrition Assistance Program 7,341 7,341 24,134 24,134 24,755 24,000										
Food and Nutrition Service: Supplemental Nutrition Assistance Program 7,341 7,341 24,134 24,755 24,134 Child Nutrition Programs 2,183 2,183 8,762 8,762 8,614 8,16 Special Supplemental Nutrition Program for Women, 459 1,795 1,852 1,195 Other 28 28 150 150 156	Food and Nutrition Service: 7,341 7,341 24,134 24,755 24, 24,7				00						
Supplemental Nutrition Assistance Program 7,341 7,341 24,134 24,134 24,755 24, Child Nutrition Programs 2,183 2,183 8,762 8,762 8,614 8, Special Supplemental Nutrition Program for Women, 459 1,795 1,795 1,852 1, Other 28 28 150 150 156	Supplemental Nutrition Assistance Program 7,341 7,341 24,134 24,134 24,755 24, 24,755 24, 25, 25, 25, 25, 25, 24, 26,752 24, 26,752 24, 27,755 24, 28,752 24, 28,752 24, 28,752 24, 28,752 24, 28,752 24, 28,752 24, 27,753 24, 28,752 24, 27,753 24, 28,752 24, 27,753 24, 28,752 24,753				22						30
Child Nutrition Programs 2,183 2,183 8,762 8,762 8,614 8,762 Special Supplemental Nutrition Program for Women, Infants, and Children (WIC) 459 459 1,795 1,852 1,795 Other 28 28 150 150 156	Child Nutrition Programs 2,183 2,183 8,762 8,762 8,614 8,762 Special Supplemental Nutrition Program for Women, 459 1,795 1,795 1,852 1, Infants, and Children (WIC) 459 459 1,795 1,852 1, Other 28 28 150 150 156		7.04	1	7 0 4 4	04.404		01 101	04 755		04 75
Special Supplemental Nutrition Program for Women, Infants, and Children (WIC) 459 1,795 1,795 1,852 1,1 Other 28 28 150 150 156	Special Supplemental Nutrition Program for Women, 459 1,795 1,795 1,852 1, Infants, and Children (WIC) 28 459 1,795 1,795 1,852 1, Other 28 28 150 150 156										0.04
Infants, and Children (WIC) 459 459 1,795 1,852 1,795 Other 28 28 150 150 156 1	Infants, and Children (WIC) 459 459 1,795 1,852 1, Other 28 28 150 150 156 1	-	2,183	·····	2,183	0,702		0,702	0,014	•	8,61
Other 28 28 150 150 156	Other 28 28 150 150 156		AEC		450	1 705		1 705	1 050	,	1.00
											1,85
	10,011 10,011 34,842 34,842 35,370 35,									<u>`</u>	25.27

		This Month		Current	t Fiscal Year	to Date	Prior Fiscal Year to Date		
Classification	Gross Outlays	Applicable Receipts	Outlays	Gross Outlays	Applicable Receipts	Outlays	Gross Outlays	Applicable Receipts	Outlays
Department of Agriculture: - Continued									
Forest Service:									
National Forest System	141		141	578		578	539		
Capital Improvement and Maintenance	29		29	142		142	134		
Wildland Fire Management	108		108	906		906	1,309		
Forest Service Permanent Appropriations	7		7	67		67	61		
Other	-61		-61	232		232	230		2
TotalForest Service	224		224	1,925		1,925	2,273		
Other	61			474		461	400		
Proprietary Receipts from the Public			-77			-402			
Intrabudgetary Transactions	-229		-229	-858		-858	50		
TotalDepartment of Agriculture	13,702	580	13,122	67,440	3,658	63,782	67,120	3,482	63,6
Department of Commerce:									
Economic Development Administration	4		4			75	92		
Bureau of the Census	144		144	645		645	627		
International Trade Administration	21		21	118		118	131		
National Oceanic and Atmospheric Administration	189	· · /	189	1,476		1,474	1,751		,
National Institute of Standards and Technology	51		51	320		320	332		
National Telecommunications and Information Administration	11	()	11	1,381	. ,	1,381	68		
Other	10			209		182	153	-	
Proprietary Receipts from the Public			7			17			
Intrabudgetary Transactions	(**)		(**)	1		1	-2	•	
Offsetting Governmental Receipts	430		(**) 432	4 227		(**)	2 4 5 2		
TotalDepartment of Commerce	430	-1	432	4,227	13	4,215	3,152	/ 14	Z,4
Department of DefenseMilitary Programs:									
Military Personnel:	0.000		0.000	04.000		04.000	40.045		40.0
Department of the Army	2,663		2,663	21,020		21,020	18,315		
Department of the Navy	2,547 1,898		2,547	17,792		17,792	15,759		44 7
Department of the Air Force			1,898	13,349 7,909		13,349 7,909	11,741 6,837		0.0
Defense Agencies TotalMilitary Personnel	7,108		7,108	60,071		60,071	52,653		50.0
-	7,100		7,100	00,071		00,071	52,055		J2,0
Operation and Maintenance:	0.404		C 4C4	00 454		00.454	04.400		04.4
Department of the Army	6,164		6,164	22,451		22,451	21,189		21,1
Department of the Navy	4,782					20,213	17,691		
Department of the Air Force Defense Agencies	4,621		4,621	19,041		19,041	18,203		00.7
TotalOperation and Maintenance	5,819		5,819 21,386	23,447 85,152		23,447 85,152	22,765		70.0
	21,500		21,300	05,152		05,152	79,040		79,0
International Reconstruction and Other Assistance:				-		0	(**)		1
Department of the Army				6		6	(**)		(
Procurement:									
Department of the Army	1,451		1,451	6,241		6,241	5,692		5,6
Department of the Navy	3,055			14,904		14,904	14,286		
Department of the Air Force	4,677		4,677	14,889		14,889	13,903		
Defense Agencies	631			2,468		2,468	2,301		
TotalProcurement	9,814		9,814	38,501		38,501	36,182		36,1
Research, Development, Test, and Evaluation:									
Department of the Army	678		678			2,832	2,739		
Department of the Navy	1,374					6,252	5,470		
Department of the Air Force	3,164		3,164	12,112		12,112	9,247		
Defense Agencies	1,877		1,877	7,058		7,058	5,803		-
TotalResearch, Development, Test, and Evaluation	7,092		7,092	28,253		28,253	23,259		23,2
Military Construction:									
Department of the Army	62		62			694	610		6
Department of the Navy	128					468	512		
Department of the Air Force	100		100			433	286		2
Defense Agencies	203		203	870		870	911		
TotalMilitary Construction	493		493	2,466		2,466	2,319		2,3
Family Housing:									
Department of the Army	41		41	136		136	133		1
Department of the Navy	18					80	98		
Department of the Air Force	27		27			102	95		
Defense Agencies	13		13	32		32	29	(**)	

		[\$ millio This Month		Current	t Fiscal Year	to Data	Drior	Fiscal Year to	Data
Classification	0					to Date			Date
Classification	Gross Outlays	Applicable Receipts	Outlays	Gross Outlays	Applicable Receipts	Outlays	Gross Outlays	Applicable Receipts	Outlays
Department of DefenseMilitary Programs: - Continued									
Department of the Navy	g)	9	40		40	-4	۰	-
Defense Agencies:									
Working Capital Fund	1,124	·	1,124	4,087		4,087	1,834	·	1,83
Other	4	۰	4	136	;	136	159)	15
Allowances	-2		-2	23		23	(**))	(**
Trust Funds:									
Department of the Army	(**))	(**)	5	;	5	4	۰	
Department of the Navy	1		1	11		11	7		
Department of the Air Force	(**))	(**)	1		1	1		
Defense Agencies	25		25	90)	90	40)	4
Proprietary Receipts from the Public:									
Department of the Army		. 150	-150		. 36	-36		. 336	-33
Department of the Navy		. 7	-7		. 19	-19		. 51	-5
Department of the Air Force		11	11		. 17	-17		. 28	-2
Defense Agencies		. 107	-107		. 308	-308		. 335	-33
Intrabudgetary Transactions:									
Department of the Army	-19)	-19	-18		-18	56	;	5
Department of the Navy	-6)	-6	-18		-18	-21		-2
Department of the Air Force	42		42	103		103	-108	3	-10
Defense Agencies	-89)	-89	-124	·	-124	12		1
Offsetting Governmental Receipts:									
Department of the Army		. (**)	(**)					. (**)	(**
TotalDepartment of DefenseMilitary Programs	47,081	253	46,828	219,135	380	218,755	196,595	5 751	195,84
Department of Education:									
Office of Elementary and Secondary Education:									
Accelerating Achievement and Ensuring Equity	1,023	3	1,023	5,453		5,453	4,542	2	4,54
Impact Aid	62	2	62	1,060		1,060	405	5	40
Education Improvement Programs	316	i	316	1,575	i	1,575	1,343	3	1,34
Other	29)	29	96	;	96	100)	10
TotalOffice of Elementary and Secondary Education	1,431		1,431	8,184		8,184	6,390)	6,39
Office of Innovation and Improvement	69)	69	379		379	423	3	42
Office of English Language Acquisition	70)	70	291		291	235	i	23
Office of Special Education and Rehabilitative Services:									
Special Education	916	i	916	4,192		4,192	4,029)	4,02
Rehabilitation Services and Disability Research	229		229	1,143		1,143	1,128		1,12
Special Institutions for Persons with Disabilities	20)	20	77	·	77	69)	6
Office of Vocational and Adult Education	126	;	126	545		545	496	;	49
Office of Postsecondary Education:									
Higher Education	170)	170	784	·	784	717		71
	170		170	104		704	, 17		'

118

902

10,833

541

-46

3,563

116

900

10,833

541

-46

3,563

68

784

10,592

546

4,145

14,409

-884

9

195 200

.....

80

419

607

122

3,064

1,819

28,438

3

3

2

2

.....

5,370

.....

.....

5,374

65

782

546

4,145

-884

14,407 195

200

..... -5,370

80

419

3,064

607

122

1,819

23,064

7

10,592

2

2

.....

10	1	9	14	3	10	
7,061	1	7,060	14,904	3	14,901	
61		61	218		218	
40		40	181		181	
20		20	241		241	
	557	-557		4,568	-4,568	
-4		-4	8		8	
10,266	558	9,708	31,264	4,573	26,691	:
						_
107		107	450		450	
913		040	0 500		0.500	
915		913	3,533		3,533	
152		152	3,533 570		3,533 570	
			,		,	
152		152	570		570	
152		152	570		570	
	7,061 61 40 20 -4 10,266	7,061 1 61 40 20 557 -4 10,266 558 107	7,061 1 7,060 61 61 40 40 20 20 557 -557 -4 -4 10,266 558 9,708 107 107	7,061 1 7,060 14,904 61 61 218 40 40 181 20 20 241 557 -557 -4 -4 8 10,266 558 9,708 31,264	7,061 1 7,060 14,904 3 61 61 218 40 40 181 20 20 241 557 -557 4,568 -4 -4 8 10,266 558 9,708 31,264 4,573	7,061 1 7,060 14,904 3 14,901 61 61 218 218 40 40 181 218 20 20 241 241 557 -557 4,568 -4,568 -4 -4 8 8 10,266 558 9,708 31,264 4,573 26,691 107 107 450 450

58

228

5,352

106

1,604

-12

1

1

.....

57

227

5,352

106

1,604

-12

Other

Total--Office of Postsecondary Education

Office of Federal Student Aid: Student Financial Assistance

Student Aid Administration Federal Direct Student Loans

Federal Family Education Loans

		This Month		Curren	t Fiscal Year	to Date	Prior	Fiscal Year to	o Date
Classification	Gross Outlays	Applicable Receipts	Outlays	Gross Outlays	Applicable Receipts	Outlays	Gross Outlays	Applicable Receipts	Outlays
epartment of Energy: - Continued									
Other Defense Activities	92	2	92	239)	239	209		2
Defense Nuclear Waste Disposal	(**))	(**)	1		1	1		
Energy Programs:			()						
Science	495		495	1,953	3	1,953	1,779		1,7
Energy Supply	114		114	553	`	550	451		4
Energy Efficiency and Renewable Energy	145		145	575		575			5
Fossil Energy Research and Development	61		61	213		040			1
Uranium Enrichment Decontamination and Decommissioning	01		01	210	s	215	171		1
Fund	24		24	221		221	221		2
Advanced Technology Vehicles Manufacturing Loan Program	(**)		(**)	1			2		_
Title 17 Innovative Technology Loan Guarantee Program	1		1	5		-			
Other	100		74	374					3
TotalEnergy Programs	941		915				3,535		3,5
Power Marketing Administration	288		-20	1,366			,		
Departmental Administration	21	110	21	75					
Proprietary Receipts from the Public		`	-110			404			-1,1
ntrabudgetary Transactions	-76	<u> </u>	-76	-481		-481	-521		-5
TotalDepartment of Energy	3,009	443	2,566	11,741	2,553	9,188	10,675	2,383	8,2
epartment of Health and Human Services:									
Food and Drug Administration	-100) 1	-101	563	3 2	561	278	3	2
Health Resources and Services Administration	960)	960	3,879		0.070	3,614		3,6
ndian Health Service	193		193	1,247		4.047	1,339		1,3
Centers for Disease Control and Prevention	583		583	2,409		0,400	2,546		2,
National Institutes of Health	2,854		2,854	11,889		44.000	11,031		11,0
Substance Abuse and Mental Health Services Administration	282		282	1,233		4 000	1,207		
Agency for Healthcare Research and Quality	38		38				108		.,-
Centers for Medicare and Medicaid Services:	20.004		20.004	400.040	,	400.040	404.000		404.0
Grants to States for Medicaid	32,884		32,884	128,813					124,8
Payments to Health Care Trust Funds	34,102		34,102	113,620					107,4
Children's Health Insurance Fund	1,479		1,479	5,594			5,035		5,0
State Grants and Demonstrations	28	3	28	132		132	172		
Federal Hospital Insurance Trust Fund:									
Benefit Payments	26,345	;	26,345	102,148	3	102,148	89,744	·	89,7
Administrative Expenses	266		266	1,313	3	1,313	1,370		1,3
TotalFederal Hospital Insurance Trust Fund	26,612		26,612	103,461		103,461	91,114	·	91,1
Health Care Fraud and Abuse Control	103	3	103	490)	490	460		4
Federal Supplementary Medical Insurance Trust Fund:								· · · · ·	
Benefit Payments	27,796	;	27,796	114,111		114,111	95,649	1	95,6
Administrative Expenses	304		304	1,242		4 0 4 0			1,2
Medicare Prescription Drugs:	004	·	004	1,272	· ·····	1,272	1,207		1,2
Benefit Payments	7,412)	7,412	26,713	2	26,713	24,276		24,2
Administrative Expenses							120		2 4 ,2 1
TotalFederal Supplementary Medical Insurance Trust							120		
	35 511		35 511	142,065		142 065	121,282	,	101 0
Fund	35,511		35,511						121,2
Other	-16	<u> </u>	-16	5,154		5,154	2,955		2,9
TotalCenters for Medicare and Medicaid Services	130,703	3	130,703	499,328	3	499,328	453,316	·	453,3
Administration for Children and Families:									
Temporary Assistance for Needy Families	1,213	3	1,213	5,322		5,322	5,489		5,4
Contingency Fund	4		4	53		50			
Payments to States for Child Support Enforcement and									
Family Support Programs	304	۰	304	1,174	·	1,174	1,165		1,
Low Income Home Energy Assistance	435		435			4 500	1,334		1,:
Refugee and Entrant Assistance	208		208	882		000			· · · ·
Child Care Entitlement to States	213		213	851		054	1,121		1,
Payments to States for the Child Care and Development	210		210	001		001	1,121		، ،
Block Grant	288	3	288	1,167	,	1,167	602	,	
Social Services Block Grant					,	E 4 7			
	171	`	171	547			496		
Children and Families Services Programs	966)	966	3,992		3,992	3,723		3,7
Payments to States for Foster Care and Adoption Assistance	700	h	700	0 640		0 = 40	0.000		
	720)	720	2,546)	2,546	2,896		2,8
Other	32		32	171		171	167		1

		This Month		Current	Fiscal Year	to Date	Prior	Fiscal Year to	o Date
Classification	Gross Outlays	Applicable Receipts	Outlays	Gross Outlays	Applicable Receipts	Outlays	Gross Outlays	Applicable Receipts	Outlays
Department of Health and Human Services: - Continued	005		005	050		050	507		
Administration for Community Living	205	-	205	653		653			5
Departmental Management	405	`	405	1,047		1,047		,	1,3
Other	83		83	255					1
Proprietary Receipts from the Public Intrabudgetary Transactions:		. 10,557	-10,557		41,322	-41,322		. 37,730	-37,7
Payments for Health Insurance for the Aged:									
Federal Supplementary Medical Insurance Trust Fund	-28,766		-28,766	-108,278		-108,278	-102,250	1	-102,2
Payments for Tax and Other Credits:	-20,700)	-20,700	-100,270		-100,270	-102,230)	-102,2
Federal Hospital Insurance Trust Fund	-5,347	7	-5,347	-5,372		-5,372	-5,251		-5,2
Other	-5,047		-5	-763		-763			-28
TotalDepartment of Health and Human Services	106,643	3 10,558	96,085	426,436	41,324	385,112	385,369	37,733	347,6
Department of Homeland Security:									
Departmental Management and Operations	63	3	63	375		375	448	3	44
Citizenship and Immigration Services	231	I	231	1,239		1,239	1,327		1,3
United States Secret Service	123	3	123	669		669	699)	69
Transportation Security Administration	209)	209	1,941		1,941	2,349)	2,34
Immigration and Customs Enforcement	294	ł	294	2,198		2,198	2,392		2,39
U.S. Customs and Border Protection	941	(**)	941	4,880	7	4,873	4,664	7	4,6
United States Coast Guard	361	I	361	3,558		3,558	3,564	·	3,50
National Protection and Programs Directorate	152		152	668		668	656	<u> </u>	6
Federal Emergency Management Agency:									
State and Local Programs	53	3	53	275		275	416	i	4
Firefighter Assistance Grants	2	2	2	114	·	114	220)	22
Disaster Relief	1,104	ł	1,104	5,445		5,445	8,912	2	8,9
National Flood Insurance Fund	172	2 131	42	1,134	322	812	8,744	1,509	7,23
Other	90		90	492		492			53
TotalFederal Emergency Management Agency	1,421	131	1,290	7,462	322	7,139	18,823	3 1,509	17,3 <i>°</i>
Science and Technology	42	2	42	280		280	302		30
Domestic Nuclear Detection Office	19)	19	70		70	110)	11
Other	43	3	43	169		169	156	i	15
Proprietary Receipts from the Public		. 51	-51			-323			-54
Intrabudgetary Transactions	66		66	128		128			2
Offsetting Governmental Receipts		. 542	-542		3,215	-3,215		. 3,469	-3,46
TotalDepartment of Homeland Security	3,967	7 724	3,243	23,637	3,867	19,770	35,510	5,530	29,97
Department of Housing and Urban Development:									
Public and Indian Housing Programs:									
Tenant Based Rental Assistance	1,836	з	1,836	7,231		7,231	6,892		6,89
Housing Certificate Fund	31	I	31	46		46	44	۰	4
Public Housing Capital Fund	140)	140	704	·	704	638	3	63
Public Housing Operating Fund	438	3	438	1,564		1,564	1,448	3	1,44
Revitalization of Severely Distressed Public Housing									
(Hope VI)	(**)		(**)	6		6			
Native American Housing Block Grant	37		37	181		181			1
Other	9	<u></u>	9	52					4
TotalPublic and Indian Housing Programs	2,490)	2,490	9,784		9,784	9,244	·	9,24
Community Planning and Development:									
Housing Opportunities for Persons with AIDS	25		25	96		96			9
Community Development Fund	441		441	1,807		1,807			2,00
Home Investment Partnership Program	69		69	271		271	313		3
Neighborhood Stabilization Program	1			6		6			
Homeless Assistance Grants	175			719					6
Other		,	6	38		38			
TotalCommunity Planning and Development	717		717	2,936		2,936	3,117		3,1
Housing Programs:									
Credit Accounts:									
FHA-Mutual Mortgage Insurance Fund, Program Account	5		5			32			:
FHA-Mutual Mortgage Insurance Capital Reserve Account	-559		-559	-2,086		-2,086	-2,419)	-2,4
FHA-Mutual Mortgage and Cooperative Housing Insurance									
Fund, Liquidating Account	1		(**)	6					
FHA-General and Special Risk Fund, Liquidating Account	5	5 7	-2	34	61	-28	33	3 76	-4
Housing for the Elderly or Handicapped Fund,									
Liquidating Account	-11	8	-19	-45	23	-67	-12	2 68	-6

		This Month		Current	t Fiscal Year	to Date	Prior	Fiscal Year to	o Date
Classification	Gross Outlays	Applicable Receipts	Outlays	Gross Outlays	Applicable Receipts	Outlays	Gross Outlays	Applicable Receipts	Outlays
epartment of Housing and Urban Development: - Continued	•								
HUD Project-Based Rental Assistance	998	3	998	3,989		3,989	3,862		3,8
Housing for the Elderly	53		53	,		237	249		2
Housing for Persons with Disabilities	15		15	59		59	54		
Other Assisted Housing Programs	7		7	31		31	42		
Other	(**)						18		
TotalHousing Programs	515			2,263			1,891		
Government National Mortgage Association:				_,_ • •		_,	.,		.,.
Guarantees of Mortgage-Backed Securities	-26	i (**)	-26	-95	i 1	-96	-53	3 1	
Management and Administration	121		101	538		500	570		
Dther	7		7	68		68	82		
Proprietary Receipts from the Public:				00		00	01	• •••••	
FHA-General and Special Risk Fund		. 23	-23		. 182	-182		. 216	-2
Other		40			0			4	
ntrabudgetary Transactions	(**)		(**)	-4		-4	-1		
Difsetting Governmental Receipts			-1		-			-	
	3,824			15,491			14,851		
FotalDepartment of Housing and Urban Development	3,024	21	3,/9/	15,491	294	15,197	14,001	400	14,4
epartment of the Interior:									
and and Minerals Management:									
Bureau of Land Management:									
Management of Lands and Resources	24		24	295		295	333		
Other	7								
Bureau of Ocean Energy Management	2		2	29			47		
Office of Surface Mining Reclamation and Enforcement	262		262	406		406	503		
TotalLand and Minerals Management	295	6 8	286	830	20	811	1,005	5 22	
Nater and Science:									
Bureau of Reclamation:									
Water and Related Resources	78	3	78	344		344	267		
Other	53	3 76	-23	205	132	74	166	5 112	
Central Utah Project	(**))	(**)	13	i	13	8	3	
United States Geological Survey	26	<u> </u>	26	361		361	370)	3
TotalWater and Science	157	76	81	924	132	792	811	112	6
Fish and Wildlife and Parks:									
United States Fish and Wildlife Service	150)	150	886	i	886	970)	:
National Park Service	100)	100	899)	899	1,097		1,0
TotalFish and Wildlife and Parks	251		251	1,785		1,785	2,066	;	2,0
ndian Affairs:									
Bureau of Indian Affairs and Bureau of Indian Education	158	3 (**)	158	777	· (**)	776	671	(**)	
TotalIndian Affairs	158	. ,	158	777		776	671		
Departmental Offices:									
Mineral Leasing and Associated Payments	123	2	123	1,081		1,081	507	,	
Other	60		60			160	145		
Insular Affairs	28		28	122		400	145		
Office of the Special Trustee for American Indians	4		4			50	98		
Department-Wide Programs	97		97	420		420	1,425		1,4
TotalDepartmental Offices	312		312	1,841			2,320		
· ·	-								
Other	14	000	14		0.540	93		4 4 4 6	
Proprietary Receipts from the Public									
ntrabudgetary Transactions	-15		-15	841			-116		-
FotalDepartment of the Interior	1,172	. 447	725	7,090	2,694	4,396	6,862	1,578	5,
epartment of Justice:									
General Administration	51		51	454	·	454	450)	
egal Activities and U.S. Marshals:									
General Legal Activities	207		207	1,821		1,821	723	3	
United States Attorneys	121		121	591		591	673	3	
United States Marshals Service	89)	89	425	;	425	428	3	
Assets Forfeiture Fund	52		52	948		948	1,071		4
Other	117	·	117	628		628	600)	
Other			628	3,067		3,067	3,134		2
Federal Bureau of Investigation	628	·····	020	0,001					
	628 146		146	757		757	834		
Federal Bureau of Investigation		;		757	·	757		·	

Table 5. Outlays of the U.S. Government, January 2019 and Other Periods - Continued [\$ millions]

Classification Department of Justice: - Continued State and Local Law Enforcement Assistance Community Oriented Policing Services Crime Victims Fund Other Other Proprietary Receipts from the Public Intrabudgetary Transactions Offsetting Governmental Receipts TotalDepartment of Justice Department of Labor: Employment and Training Administration: Training and Employment Services Office of Job Corps Community Service Employment for Older Americans Federal Unemployment Benefits and Allowances Federal Additional Unemployment Compensation Program-Recovery Act State Unemployment Insurance and Employment Service Operations Payments to the Unemployment Trust Fund Program Administration	Gross Outlays 297 20 274 110 30 -40 -2,574 267 119 32 29 (**)	This Month Applicable Receipts	Outlays 297 20 274 110 30 -24 -40 -57 2,462 267 119 32 29	Current Gross Outlays 545 58 856 327 176 -423 12,914 1,055 514 129	 1,282 208 1,613	Outlays 545 58 856 327 176 -1,282 -423 -208 11,301 1,055	Prior I Gross Outlays 289 62 522 282 126 543 12,631		Outlays 289 62 522 282 126 -157 543 -167 12,184
Department of Justice: - Continued State and Local Law Enforcement Assistance Community Oriented Policing Services Crime Victims Fund Other Other Proprietary Receipts from the Public Intrabudgetary Transactions Offsetting Governmental Receipts TotalDepartment of Justice Department of Labor: Employment and Training Administration: Training and Employment Services Office of Job Corps Community Service Employment for Older Americans Federal Unemployment Benefits and Allowances Federal Unemployment Insurance and Employment Service Operations Program-Recovery Act State Unemployment Insurance and Employment Service Operations Payments to the Unemployment Trust Fund	Outlays 297 200 274 110 300 2,574 267 119 32 29	Receipts	297 20 274 110 30 -24 -40 -57 2,462 267 119 32	Outlays 545 58 856 327 176 -423 12,914 1,055 514	Receipts	545 58 856 327 176 -1,282 -423 -208 11,301 1,055	Outlays 289 62 522 282 126 543 12,631	Receipts	289 62 522 126 -157 543 -167 12,184
State and Local Law Enforcement Assistance Community Oriented Policing Services Crime Victims Fund Other Other Proprietary Receipts from the Public Intrabudgetary Transactions Offsetting Governmental Receipts TotalDepartment of Justice Department of Labor: Employment and Training Administration: Training and Employment Services Office of Job Corps Community Service Employment for Older Americans Federal Unemployment Benefits and Allowances Federal Additional Unemployment Compensation Program-Recovery Act State Unemployment Insurance and Employment Service Operations Payments to the Unemployment Trust Fund	20 274 110 30 -40 2,574 267 119 32 29	 24 57 112	20 274 110 30 -24 -40 -57 2,462 267 119 32	58 856 327 176 -423 12,914 1,055 514	 1,282 208 1,613	58 856 327 176 -1,282 -423 -208 11,301 1,055	62 522 282 126 543 12,631	 157 167	62 522 282 126 -157 543 -167 12,184
State and Local Law Enforcement Assistance Community Oriented Policing Services Crime Victims Fund Other Other Proprietary Receipts from the Public Intrabudgetary Transactions Offsetting Governmental Receipts TotalDepartment of Justice Department of Labor: Employment and Training Administration: Training and Employment Services Office of Job Corps Community Service Employment for Older Americans Federal Unemployment Benefits and Allowances Federal Additional Unemployment Compensation Program-Recovery Act State Unemployment Insurance and Employment Service Operations Payments to the Unemployment Trust Fund	20 274 110 30 -40 2,574 267 119 32 29	 24 57 112	20 274 110 30 -24 -40 -57 2,462 267 119 32	58 856 327 176 -423 12,914 1,055 514	 1,282 208 1,613	58 856 327 176 -1,282 -423 -208 11,301 1,055	62 522 282 126 543 12,631	 157 167	62 522 282 126 -157 543 -167 12,184
Community Oriented Policing Services Crime Victims Fund Other Other Proprietary Receipts from the Public Intrabudgetary Transactions Offsetting Governmental Receipts TotalDepartment of Justice Department of Labor: Employment and Training Administration: Training and Employment Services Office of Job Corps Community Service Employment for Older Americans Federal Unemployment Benefits and Allowances Federal Unemployment Benefits and Allowances Federal Additional Unemployment Compensation Program-Recovery Act State Unemployment Insurance and Employment Service Operations Payments to the Unemployment Trust Fund	20 274 110 30 -40 2,574 267 119 32 29	 24 57 112	20 274 110 30 -24 -40 -57 2,462 267 119 32	58 856 327 176 -423 12,914 1,055 514	 1,282 208 1,613	58 856 327 176 -1,282 -423 -208 11,301 1,055	62 522 282 126 543 12,631	 157 167	62 522 282 126 -157 543 -167 12,184
Crime Victims Fund Other Other Proprietary Receipts from the Public Intrabudgetary Transactions Offsetting Governmental Receipts TotalDepartment of Justice Department of Labor: Employment and Training Administration: Training and Employment Services Office of Job Corps Community Service Employment for Older Americans Federal Unemployment Benefits and Allowances Federal Unemployment Benefits and Allowances Federal Additional Unemployment Compensation Program-Recovery Act State Unemployment Insurance and Employment Service Operations Payments to the Unemployment Trust Fund	274 110 30 -40 2,574 267 119 32 29	 24 57 112 	274 110 30 -24 -40 -57 2,462 267 119 32	856 327 176 -423 12,914 1,055 514	1,282 208 1,613	856 327 176 -1,282 -423 -208 11,301 1,055	522 282 126 543 12,631	 157 167	522 282 126 -157 543 -167 12,184
Other Other Proprietary Receipts from the Public Intrabudgetary Transactions Offsetting Governmental Receipts TotalDepartment of Justice Department of Labor: Employment and Training Administration: Training and Employment Services Office of Job Corps Community Service Employment for Older Americans Federal Unemployment Benefits and Allowances Federal Additional Unemployment Compensation Program-Recovery Act State Unemployment Insurance and Employment Service Operations Payments to the Unemployment Trust Fund	110 30 -40 2,574 267 119 32 29	24 57 112 	110 30 -24 -40 -57 2,462 267 119 32	327 176 -423 12,914 1,055 514	1,282 208 1,613	327 176 -1,282 -423 -208 11,301 1,055	282 126 543 12,631	 157 167	282 126 -157 543 -167 12,184
Proprietary Receipts from the Public Intrabudgetary Transactions Offsetting Governmental Receipts TotalDepartment of Justice Department of Labor: Employment and Training Administration: Training and Employment Services Office of Job Corps Community Service Employment for Older Americans Federal Unemployment Benefits and Allowances Federal Unemployment Benefits and Allowances Federal Additional Unemployment Compensation Program-Recovery Act State Unemployment Insurance and Employment Service Operations Payments to the Unemployment Trust Fund	-40 -2,574 2,574 267 119 32 29	24 57 112 	-24 -40 -57 2,462 267 119 32	-423 12,914 1,055 514	1,282 208 1,613	-1,282 -423 -208 11,301 1,055	 543 12,631	157 167	-157 543 -167 12,184
Intrabudgetary Transactions Offsetting Governmental Receipts TotalDepartment of Justice Department of Labor: Employment and Training Administration: Training and Employment Services Office of Job Corps Community Service Employment for Older Americans Federal Unemployment Benefits and Allowances Federal Unemployment Benefits and Allowances Federal Additional Unemployment Compensation Program-Recovery Act State Unemployment Insurance and Employment Service Operations Payments to the Unemployment Trust Fund	-40 2,574 267 119 32 29	 57 112 	-40 -57 2,462 267 119 32	-423 12,914 1,055 514	208 1,613	-423 -208 11,301 1,055	543 12,631	167	543 -167 12,184
Offsetting Governmental Receipts TotalDepartment of Justice Department of Labor: Employment and Training Administration: Training and Employment Services Office of Job Corps Community Service Employment for Older Americans Federal Unemployment Benefits and Allowances Federal Unemployment Benefits and Allowances Federal Additional Unemployment Compensation Program-Recovery Act State Unemployment Insurance and Employment Service Operations Payments to the Unemployment Trust Fund	2,574 267 119 32 29	57 112	-57 2,462 267 119 32	12,914 1,055 514	208 1,613 	-208 11,301 1,055	12,631	167	-167 12,18 4
TotalDepartment of Justice Department of Labor: Employment and Training Administration: Training and Employment Services Office of Job Corps Community Service Employment for Older Americans Federal Unemployment Benefits and Allowances Federal Additional Unemployment Compensation Program-Recovery Act State Unemployment Insurance and Employment Service Operations Payments to the Unemployment Trust Fund	2,574 267 119 32 29	<u> 112</u> 	2,462 267 119 32	12,914 1,055 514	1,613 	11,301 1,055	12,631		12,184
Department of Labor: Employment and Training Administration: Training and Employment Services Office of Job Corps Community Service Employment for Older Americans Federal Unemployment Benefits and Allowances Federal Additional Unemployment Compensation Program-Recovery Act State Unemployment Insurance and Employment Service Operations Payments to the Unemployment Trust Fund	267 119 32 29	·····	267 119 32	1,055 514	·····	1,055		447	
Employment and Training Administration: Training and Employment Services Office of Job Corps Community Service Employment for Older Americans Federal Unemployment Benefits and Allowances Federal Additional Unemployment Compensation Program-Recovery Act State Unemployment Insurance and Employment Service Operations Payments to the Unemployment Trust Fund	119 32 29		119 32	514			1,038		
Training and Employment Services Office of Job Corps Community Service Employment for Older Americans Federal Unemployment Benefits and Allowances Federal Additional Unemployment Compensation Program-Recovery Act State Unemployment Insurance and Employment Service Operations Payments to the Unemployment Trust Fund	119 32 29		119 32	514			1,038		
Office of Job Corps Community Service Employment for Older Americans Federal Unemployment Benefits and Allowances Federal Additional Unemployment Compensation Program-Recovery Act State Unemployment Insurance and Employment Service Operations Payments to the Unemployment Trust Fund	119 32 29		119 32	514			1,038		
Community Service Employment for Older Americans Federal Unemployment Benefits and Allowances Federal Additional Unemployment Compensation Program-Recovery Act State Unemployment Insurance and Employment Service Operations Payments to the Unemployment Trust Fund	32 29		32						1,038
Federal Unemployment Benefits and Allowances Federal Additional Unemployment Compensation Program-Recovery Act State Unemployment Insurance and Employment Service Operations Payments to the Unemployment Trust Fund	29			129		514	510		510
Federal Additional Unemployment Compensation Program-Recovery Act State Unemployment Insurance and Employment Service Operations Payments to the Unemployment Trust Fund			29			129	129		129
Program-Recovery Act State Unemployment Insurance and Employment Service Operations Payments to the Unemployment Trust Fund	(**)			121		121	147		147
State Unemployment Insurance and Employment Service Operations Payments to the Unemployment Trust Fund	(**)								
Operations Payments to the Unemployment Trust Fund			(**)	-1		-1	-1		-1
Payments to the Unemployment Trust Fund	-29		-29	-217		-217	5		5
	-29		-2.9	-217		-217	3		3
i regram / anniherateri	15		15	40		40	39		39
Unemployment Trust Fund:									
Federal-State Unemployment Insurance:									
State Unemployment Benefits	3,111		3,111	9,283		9,283	9,982		9,982
State Administrative Expenses	315		315	1,362		1,362	1,197		1,197
Federal Administrative Expenses	216		216	268		268	112		112
Other				3		3	11		11
TotalUnemployment Trust Fund	3,642		3,642	10,916		10,916	11,303		11,303
Other	(**)		(**)	17		17	49		49
TotalEmployment and Training Administration	4,075		4,075	12,576		12,576	13,223		13,223
Pension Benefit Guaranty Corporation	532	21	510	2,155		-2,927	2,100	4,845	-2,745
Office of Workers' Compensation Programs:				_,	-,	_,	_,	.,	_,
Special Benefits	245		245	-823		-823	-477		-477
Energy Employees Occupational Illness Compensation Fund	122		122	455		455	412		412
Special Benefits for Disabled Coal Miners	6		6	24		24	28		28
Black Lung Disability Trust Fund	21		21	74		74	66		66
Other	42		42	132		132	123		123
Wage and Hour Division	30		30	91		91	92		92
Occupational Safety and Health Administration	65		65	193		193	179		179
Mine Safety and Health Administration	46		46	129		129	119		119
Bureau of Labor Statistics	41		41	181		181	188		188
Departmental Management	-257		-257	19		19	252		252
Other	41		41	113		113	107		107
Proprietary Receipts from the Public		(**)	(**)		1	-1		1	-1
Intrabudgetary Transactions	-1		-1	-88		-88	-99		-99
TotalDepartment of Labor	5,005	22	4,983	15,231	5,084	10,147	16,313	4,846	11,467
Department of State:									
Administration of Foreign Affairs:									
Diplomatic and Consular Programs	862		862	3,313		3,313	2,262		2,262
Educational and Cultural Exchange Programs	50		50	223		223	236		236
Embassy Security, Construction, and Maintenance	76		76	508		508	705		705
Payment to Foreign Service Retirement and Disability Fund				20		20	20		20
Foreign Service Retirement and Disability Fund	 82		 82	30 322		30 322	30 318		30 318
Other	335		335	886		886	665		665
TotalAdministration of Foreign Affairs	1,405		1,405	5,281		5,281	4,215		4,215
International Organizations and Conferences	3		3			1,507	979		979
Global Health and Child Survival	3 526		3 526	2,901		2,901	2,727		2,727
Migration and Refugee Assistance	526		526	2,901		2,901	571		2,727
International Narcotics Control and Law Enforcement	89		89	349		349	350		350
Andean Counterdrug Programs				(**)		(**)	(**)		(**)
Other	34		34	155		155	154		154
Proprietary Receipts from the Public		298	-298		1,001	-1,001		-14	14
Intrabudgetary Transactions	-142		-142	-94		-94	-71		-71
TotalDepartment of State	1,965	298	1,668	10,974	1,001	9,973	8,923	-14	8,937

		This Month		Curren	t Fiscal Year	to Date	Prior	Fiscal Year to	Date
Classification	Gross Outlays	Applicable Receipts	Outlays	Gross Outlays	Applicable Receipts	Outlays	Gross Outlays	Applicable Receipts	Outlays
Department of Transportation:									
Office of the Secretary	58	3	58	215		215	284	<u>۱۰۰۰۰</u>	2
Federal Aviation Administration: Operations	-711		-711	115	;	115	43	3	
Airport and Airway Trust Fund:									
Grants-In-Aid for Airports	278	3	278	1,296	i	1,296	1,097	· · · · ·	1,0
Facilities and Equipment	99)	99	814		814	833		8
Research, Engineering, and Development	12	2	12	46	;	46	48	3	
Trust Fund Share of FAA Operations	850)	850	2,650		2,650	3,278	3	3,
TotalAirport and Airway Trust Fund	1,239)	1,239	4,807		4,807	5,255	5	5,
Other	24	7	17	64	13	51	61	10	
TotalFederal Aviation Administration	552	2. 7	546	4,985	13	4,972	5,360) 10	5,
Federal Highway Administration:									
Highway Trust Fund:									
Federal-Aid Highways	2,625	;	2,625	13,485		13,485	13,113	3	13,
Other	(**)	(**)	1		1	2	2	
Other Programs	62		62			372	205	5	:
TotalFederal Highway Administration	2,687		2,687	13,858		13,858	13,320)	13,
Federal Motor Carrier Safety Administration	40)	40	182		182	178	3	
National Highway Traffic Safety Administration	81		81	382		382	395		
Federal Railroad Administration: Capital and Debt Service Grants to the National Railroad									
Passenger Corporation				1		1	61	I	
Other		·	4			442	556	<u> </u>	
TotalFederal Railroad Administration	4	·	4	443		443	617		
Federal Transit Administration:									
Formula Grants	1		1	3		3	5	5	
Capital Investment Grants	62		62			370	718	3	
Transit Formula Grants	716		716			2,775	2,840		2,
Other	80		80			314	235		
TotalFederal Transit Administration	858		858			3,462	3,799		3,
Maritime Administration	73		73				149		
Other Device and Device	33	()	33				175	07	
Proprietary Receipts from the Public Intrabudgetary Transactions: Other			-2				-94		
Offsetting Governmental Receipts	(**	(**)	(**) (**)		2	(**) -3		1	
									04.4
TotalDepartment of Transportation	4,386	9	4,377	23,662	65	23,597	24,183	3 59	24,
epartment of the Treasury:									
Departmental Offices: Exchange Stabilization Fund		. 59	-59	18	190	-172	21	107	
Grants for Specified Energy Property in Lieu of Tax Credit			-55				16		
Housing and Economic Recovery Programs	(**		(**)			(**)	(**)		
Troubled Asset Relief Program	87		87			480	911		
Other	146	i	146	471		471	44()	
Bureau of the Fiscal Service:									
Payment to the Resolution Funding Corporation	652		652	1,314		1,314	1,314	l	1,
Financial Agent Services	64		64			057	243		,
Claims, Judgements, and Relief Acts	3		3			005	698		
Other	22	2	22	343	(**)	342	1,140		1,
TotalBureau of the Fiscal Service	740)	740	2,609		2,608	3,396		3,
Federal Financing Bank	-53	3	-53	-720		-720	-612	2	-
Alcohol and Tobacco Tax and Trade Bureau:									
Salaries and Expenses	8	3	8	38		38	38	3	
Internal Revenue Collections for Puerto Rico	35	;	35	141		141	102		
Bureau of Engraving and Printing	46	;	46	2	!	2	43	3	
United States Mint	135	5 295	-160	517	708	-191	607	777	-
Internal Revenue Service:									
Taxpayer Services	187		187	827	·	827	755	5	
Enforcement	324	۰	324	1,543		1,543	1,571		1,
Enioroomone									

Classification	Gross	Applicable		Gross	Annillashia				
	Outlays	Receipts	Outlays	Outlays	Applicable Receipts	Outlays	Gross Outlays	Applicable Receipts	Outlays
epartment of the Treasury: - Continued									
Build America Bond Payments, Recovery Act	136		136	1,002		1,002	1,217		1,2
Refundable Premium Tax Credits and Cost Sharing									
Reductions	3,476		3,476	16,613		16,613	12,721		12,7
Payment Where Earned Income Credit Exceeds Liability for	07		07	400		400	055		0
Tax Payment Where Child Tax Credit Exceeds Liability for Tax	27 21		27 21			429 192	255 130		2:
Payment Where American Opportunity Tax Credit Exceeds	21		21	102	•••••	102	100	•••••	
Liability for Tax	46		46	56		56	88		;
Refunding Internal Revenue Collections, Interest	55		55	539		539	608		60
Other	176	()	176	,		1,345	1,130	()	1,12
TotalInternal Revenue Service	4,607	. ,	4,607		. ,	23,863	19,850		
Comptroller of the Currency	108	2	106	391	21	370	537	15	52
nterest on the Public Debt:									
Interest on Treasury Debt Securities (Gross):			~~~~~	101.000		101 000			107 7
Public Issues (Accrual Basis)	26,882 929		26,882 929			121,339 70,693	107,770 66,299		00.00
Special Issues (Cash Basis) TotalInterest on Treasury Debt Securities (Gross)	27,811		27,811			192,032	174,068		174,00
TotalInterest on the Public Debt	27,811		27,811	192,032		192,032	174,068		474.00
	9					38			
Other Proprietary Receipts from the Public		00	9 -82		= 0.40	-7,842	38		
ntrabudgetary Transactions	-201		-02			-7,042	-667		
FotalDepartment of the Treasury	33,478		33,040			210,407	198,788		193,78
epartment of Veterans Affairs:			00,040	210,100	0,702	210,407		0,001	
loint DOD-VA Medical Facility Demonstration Fund	38		38	149		149	129		12
/eterans Health Administration:			00	110		110	120		
Veterans Choice Fund, Veterans Health Administration	416		416	1,480		1,480	1,334		1,33
Medical Services	5,107	· ·····	5,107	20,923		20,923	18,879		18,87
Medical Support and Compliance	537		537			2,292	2,118		
Medical Facilities	484		484			1,995	1,828		
Other	93	53	40	433	164	269	420	163	25
Benefits Programs:									
Public Enterprise Funds: Housing Accounts	(**)	1	-1	(**)	4	-4	2	4	
Other	54					-4			
Compensation and Pensions	575		575			31,960	22,466		00.44
Readjustment Benefits	796		796			5,079	4,325		4.00
Veterans Housing Benefit Program Fund	7	·	7	28		28	133		13
Insurance Funds:									
National Service Life	62		62			234	249		24
Veterans Special Life	17		16			25	57		
Other TotalBenefits Programs	11		11 1,466			30 37,349	33 27,569		27,2
Departmental Administration:	1,522		1,400	57,000	510	57,545	21,505		
Construction	67		67	496		496	499		49
Information Technology Systems	383		383			1,514	1,500		4 54
General Operating Expenses	326		326			1,427	1,211		
Other	127		127			500	531		C (
Proprietary Receipts from the Public:									
National Service Life						-14			
Other						-1,339			
ntrabudgetary Transactions	-2		-2			-5			
TotalDepartment of Veterans Affairs	9,097	483	8,614	68,928	1,833	67,095	56,010	1,744	54,20
orps of Engineers:									
Construction	158		158			423	617		0.
Operation and Maintenance	288					1,060	840		
Flood Control and Coastal Emergencies Rivers and Harbors Contributed Funds	-74 28		-74 28			306 116	466 117		46 11
Other	242		20 242			587	371		0.
Proprietary Receipts from the Public		50			005	-225		000	
ntrabudgetary Transactions	1		1			1	(**)		/*
TotalCorps of Engineers	643					2,269	2,412		

		This Month			Fiscal Year	to Date	Prior	Fiscal Year to	o Date	
Classification	Gross Outlays	Applicable Receipts	Outlays	Gross Outlays	Applicable Receipts	Outlays	Gross Outlays	Applicable Receipts	Outlays	
ther Defense Civil Programs: - Continued										
Payment to Military Retirement Fund				87,996		87,996	82,877	7	82,8	
Military Retirement Fund	427		427	,		19,951	14,972		14,9	
Retiree Health Care:				,		,	,		,	
Payment to Department of Defense Medicare-Eligible										
Retiree Health Care Fund				5,720		5,720	6,567	7	6,	
Department of Defense Medicare-Eligible Retiree Health				-, -		-, -	- /		- ,	
Care Fund	1,200)	1,200	3,748		3,748	3,630)	3.	
Educational Benefits	12		12			79			- ,	
Other	22		22			108				
Proprietary Receipts from the Public		0			0			7		
Intrabudgetary Transactions	88		88			-95,980	-90,430		-90,	
TotalOther Defense Civil Programs	1,749			,			,		-	
	-,,		.,	,•_•		,	,.•.	-	,	
nvironmental Protection Agency:	-	7	7	445		445	000			
Science and Technology	7		7			145		7		
Environmental Programs and Management	81		81	781		781	857		1	
State and Tribal Assistance Grants	518		518				1,513	、	1,	
Payment to the Hazardous Substance Superfund						246				
Hazardous Substance Superfund	35		35			337	442			
Other	15		2							
Proprietary Receipts from the Public										
Intrabudgetary Transactions	-3		-3			-189			-	
Offsetting Governmental Receipts										
TotalEnvironmental Protection Agency	653	3 31	622	3,009	87	2,922	3,228	3 131	3,	
xecutive Office of the President:										
The White House	(**)	(**)	14		14	18	3		
Office of Management and Budget	1	1	1	30		30	32	2		
Unanticipated Needs	2	2	2	8		8	11	1		
Other	6	з	6	66		66	71	1		
Proprietary Receipts from the Public		. (**)	(**)		(**)	(**)		(++)		
Intrabudgetary Transactions	(**		(**)	(**)		(**)	(**			
TotalExecutive Office of the President)) (**)	9			119	132			
General Services Administration:										
Real Property Activities	660)	660	539		539	-195	5	-	
Supply and Technology Activities	-72		-72			-139				
General Activities	67		67			146				
Proprietary Receipts from the Public		4	4		4			5		
Intrabudgetary Transactions			-3			-11		-		
TotalGeneral Services Administration	652								-	
	032		000	554			-102	, 3		
nternational Assistance Programs:				0.57		0.57				
Millennium Challenge Corporation	52	2	52	257		257	223	3		
International Security Assistance:										
Pakistan Counterinsurgency Capability Fund							Ę	5		
Foreign Military Financing Program	95	5	95	2,177		2,177	1,179)	1,	
Economic Support Fund	305	5	305	1,962		1,962	1,799		1,	
Other	86	6	86	510	7	503	387	7 7		
TotalInternational Security Assistance	485	5	485	4,648	7	4,642	3,369	9 7	3	
Multilateral Assistance:										
Other	3	2	3	305		305	306	3		
TotalMultilateral Assistance		2	3			205		<u>`</u>		
		3	5							
Agency for International Development:		4						2		
Development Assistance Program	174		174			742				
Assistance for Europe, Eurasia and Central Asia	40		40							
International Disaster Assistance	311		311			1,109	940			
Operating Expenses	88		88			439				
Other	30									
Proprietary Receipts from the Public		27	27	•••••	109	-109				
Intrabudgetary Transactions	1	1	1	-3		-3	(**)		
TotalAgency for International Development	644	1 61	583	2,916	239	2,677	2,448	3 (**)	2	
Overseas Private Investment Corporation:										
Overseas Private Investment Corporation Accounts	28	3 4	24	51	38	13	38	3 55		
Proprietary Receipts from the Public		20			407					

	,	[\$ millio	ns]						
		This Month		Curren	t Fiscal Year	to Date	Prior	Fiscal Year to	o Date
Classification	Gross Outlays	Applicable Receipts	Outlays	Gross Outlays	Applicable Receipts	Outlays	Gross Outlays	Applicable Receipts	Outlays
International Assistance Programs: - Continued									
Peace Corps	15	5 (**)	15	122	2 1	122	130) 1	128
Military Sales Program:									
Foreign Military Sales Trust Fund	2,606		2,606	11,201		11,201	10,647		10,647
Other	29	9 (**)	29	61	l (**)	61	17	' 1	16
Proprietary Receipts from the Public			-2,932			-14,868			-10,867
Other	-2		-3	30					4(
TotalInternational Assistance Programs	3,860	3,028	832	19,592	2 15,262	4,330	17,219	10,986	6,233
National Aeronautics and Space Administration:									
Science	378		378	1,949		1,949			1,922
Aeronautics	28		28	195		195		,	213
Exploration	119		119	1,216		1,216			1,337
Cross Agency Support	235		235	1,036		1,036			915
Space Operations	92		92	1,544		1,544			
Other	27		27	424		424			472
Proprietary Receipts from the Public	••••		(**)			-1			(**
Intrabudgetary Transactions	(**		(**)	(**)		(**)	-1		-1
TotalNational Aeronautics and Space Administration	878	3 (**)	878	6,365	5 1	6,364	6,633	3 (**)	6,632
National Science Foundation:									
Research and Related Activities	37		371	1,727		1,727	1,758		1,758
Education and Human Resources	66		66	295		295			
Other	28		28	191		191	233		
Proprietary Receipts from the Public			-4			-18			
TotalNational Science Foundation	46	5 4	461	2,213	3 18	2,196	2,285	5 10	2,275
Office of Personnel Management:									
Government Payment for Annuitants, Employees Health and									
Life Insurance Benefits	816	6	816	4,391		4,391	4,233	3	4,233
Postal Service Retiree Health Benefits Fund	623	3	623	1,241	I	1,241	1,177	7	1,177
Civil Service Retirement and Disability Fund	7,633	3	7,633	29,279		29,279	28,369)	28,369
Employees Life Insurance Fund	26	1 299	-37	1,011	1,236	-226	960) 1,191	-232
Employees and Retired Employees Health Benefits Fund	4,795	5 4,375	421	18,838	18,622	216	17,359	18,173	-813
Other	-74	1	-74	141	I	141	128	3	128
Proprietary Receipts from the Public		. (**)	(**)		. 1	-1		. 1	-1
Intrabudgetary Transactions:									
Postal Service Contributions	-	1	-1	-636	3	-636	-672	2	-672
Civil Service Retirement and Disability Fund:									
Other	-2	2	-2	-12	2	-12	-13	3	-13
TotalOffice of Personnel Management	14,052	2 4,673	9,378	54,252	19,859	34,393	51,541	19,365	32,176
Small Business Administration:									
Salaries and Expenses	37	7	37	249) (**)	249	362	2 (**)	362
Business Loans Program	(**		(**)	1		1			
Disaster Loans Program	23		23	99		98			
Other	11		11	65		59			
Proprietary Receipts from the Public		00			00			(**)	
Intrabudgetary Transactions			-1	(**		(**)			
TotalSmall Business Administration	70					431			
Social Security Administration:									
-	0.47	1	0 171	17 040)	17 0 4 2	10.267	7	10.267
Payments to Social Security Trust Funds	9,17	4	9,171	17,843		17,843			19,367
Supplemental Security Income Program	514	+	514	19,733	·····	19,733	15,184	·	15,184
Federal Old-Age and Survivors Insurance Trust Fund									
(Off-Budget):									
Benefit Payments	73,775		73,775	287,992		287,992			271,434
Administrative Expenses	344	1	344	1,343	3	1,343	1,268	3	1,268
TotalFederal Old-Age and Survivors Insurance Trust									
Fund (Off-Budget)	74,118	3	74,118	289,336	<u> </u>	289,336	272,702	2	272,702
Federal Disability Insurance Trust Fund (Off-Budget):									
Benefit Payments	12,242	2	12,242	47,645	5	47,645	47,436	3	47,436
Administrative Expenses	124	1	124	873	3	873	945	5	945
TotalFederal Disability Insurance Trust Fund									
(Off-Budget)	12,366	3	12,366	48,517		48,517	48,382	2	48,382
Other		1	1	51		51	50)	50
Proprietary Receipts from the Public:									
On-Budget		. 230	-230		. 816	-816		. 774	-774
		200	200		010	010			

		This Month		Current	Fiscal Year	to Date	Prior	Fiscal Year t	o Date
Classification	Gross Outlays	Applicable Receipts	Outlays	Gross Outlays	Applicable Receipts	Outlays	Gross Outlays	Applicable Receipts	Outlays
ocial Security Administration: - Continued Off-Budget		. 2	-2		11	-11		. 11	-
Intrabudgetary Transactions:									
Off-Budget ¹	-9,171		-9,171	-17,843		-17,843	-19,366	<u></u>	-19,3
TotalSocial Security Administration	87,000	232	86,768	357,638	827	356,811	336,318	3 786	335,5
ndependent Agencies:									
Broadcasting Board of Governors	15	(**)	15	213	()		248	3 (**)	2
Bureau of Consumer Financial Protection	46		46		()				1
Corporation for National and Community Service	81	(**)	81	315		105			
Corporation for Public Broadcasting				465		465	451	l	4
District of Columbia: Courts	13	; <u></u>	13	87	(**)	87	114	1	1
General and Special Payments	63		45				188		1
Equal Employment Opportunity Commission	6		6				125		. 1
Export-Import Bank of the United States	6		6						
Federal Communications Commission:									
Universal Service Fund	751		751	3,400					3,2
Other	61	1	60	167	8	159	73	8 8	
Federal Deposit Insurance Corporation:									
Deposit Insurance Fund	60		60				-5,104		-5,1
FSLIC Resolution Fund	(**)			. ,				,	
TotalFederal Deposit Insurance Corporation	60			· · · ·		,	· · · · · · · · · · · · · · · · · · ·		,
Federal Drug Control Programs	20		20						
Federal Housing Finance Agency	19		19						
nstitute of Museum and Library Services	16		16					· · ·	
ntelligence Community Management Account _egal Services Corporation	93 79		93 79			100	128 144		1
Vational Archives and Records Administration	6		5						
National Credit Union Administration	34		16						
National Endowment for the Arts	4	. (**)	4			42			,
National Endowment for the Humanities	6		6	38		38	48		
National Labor Relations Board	19	(**)	19	88	(**)	88	93		
Nuclear Regulatory Commission	73	107	-34	297	302	-5	306	6 287	
Postal Service:									
Off-Budget:	17.005	40.404	505	00.000	00.450	445	00.407		
Public Enterprise Funds Other	17,605		-585	38,038 58		50	,		-2
				50		50	01	·····	
Railroad Retirement Board: Federal Windfall Subsidy	2)	2	6		6	7	7	
Federal Payments to the Railroad Retirement Accounts	167		167	399		200			3
Railroad Unemployment Insurance Trust Fund:	107		107	000		000	000	9	
Benefit Payments	ç		9	31		31	38	3	
Transfer To Administrative Funds	2		2	8		8	5	5	
Rail Industry Pension Fund:									
Benefit Payments	463		463)	1,8
OASDI Certifications	(**)		(**)	(**)		()			
Transfer to Administrative Funds	ç		9						
Other National Railroad Retirement Investment Trust:				(**)		(**)	(**))	
Administrative Expenses	11		11	24		24	29	2	
Transfers to the Railroad Retirement Trust Funds from			11	24		24	28	9	
the National Railroad Retirement Investment Trust	275		275	639		639	867	7	8
Railroad Social Security Equivalent Benefit Account:									
Benefit Payments	624		624	2,438		2,438	2,392	2	2,3
Transfer To Administrative Funds	3		3	13		13	10		
Other	-1		-1						
Proprietary Receipts from the Public		-996	996		-1,979	1,979		. 1,387	-1,3
Intrabudgetary Transactions:									
Other	-443		-443						-1,2
TotalRailroad Retirement Board	1,121		,						2,9
Securities and Exchange Commission	34		43					. ,	Ę
Smithsonian Institution	68		68		. ,			. ,	3
Tennessee Valley Authority Other	2,974 333		-188 114						-1 5
Othor		219	114	1,137	402	135	1,001	520	5

		This Month		Current Fiscal Year to Date			Prior	o Date	
Classification	Gross Outlays	Applicable Receipts	Outlays	Gross Outlays	Applicable Receipts	Outlays	Gross Outlays	Applicable Receipts	Outlays
Indistributed Offsetting Receipts: Other Interest					. (**)	(**)		. (**)	(
					. ()	()		. ()	
Employer Share, Employee Retirement: Department of Health and Human Services:									
Federal Hospital Insurance Trust Fund:									
Federal Employer Contributions	-301		-301	-1,310)	-1,310	-1,266	3	-1,2
Postal Service Employer Contributions	-55		-55	-212		-212	-225		-2
Department of State:									
Foreign Service Retirement and Disability Fund	-33	3	-33	-119)	-119	-111		-1
Other Defense Civil Programs:									
Military Retirement Fund	-1,862	2	-1,862	-14,580)	-14,580	-12,273	3	-12,2
Department of Defense Medicare-Eligible Retiree Health									
Care Fund				-7,763	3	-7,763	-8,384	ł	-8,3
Office of Personnel Management:									
Civil Service Retirement and Disability Fund	-1,885	5	-1,885	-10,127		-10,127	-10,451	l	-10,4
Social Security Administration:									
Federal Old-Age and Survivors Insurance Trust Fund:									
Federal Employer Contributions	-1,277	·····	-1,277	-4,730)	-4,730	-4,560)	-4,5
Federal Disability Insurance Trust Fund:									
Federal Employer Contributions	-217		-217	-1,033		-1,033	-1,077		-1,0
Other	-2		-2			-2	(**)		20.0
TotalEmployer Share, Employee Retirement	-5,632	·····	-5,632	-39,875)	-39,875	-38,348	3	-38,3
Interest Received by Trust Funds:									
Judicial Branch:			(1.1)			(11)			
Judicial Survivors Annuity Fund	(**))	(**)	(**)	(**)	2		
Department of Health and Human Services:	40		40	0.444		0.444	2.004		2.0
Federal Hospital Insurance Trust Fund	-12)	-12	,	`	-3,414	-3,601	1	
Federal Supplementary Medical Insurance Trust Fund	-18	·····	-18	-1,269		-1,269	-1,074	•	-1,0
Department of Homeland Security: Oil Spill Liability Trust Fund	-10	1	-10	-50	1	-50	-27	7	
Other	-3		-10	-11		-50	-7		
Department of Labor:	~	,	-0	-1		-11	-1		
Unemployment Trust Fund	-4	l	-4	-838	3	-838	-669)	-6
Department of State:									
Foreign Service Retirement and Disability Fund	(**))	(**)	-276	3	-276	-272	2	-2
Department of Transportation:									
Airport and Airway Trust Fund	-3	3	-3	-156	3	-156	-130)	-*
Department of Veterans Affairs:									
National Service Life Insurance Fund	(**)		(**)	-55		-55	-66		
United States Government Life Insurance Fund	(**)		(**)	(**		(**)	(**		
Corps of Engineers	-12		-12	-68	3	-68	-48	3	
Other Defense Civil Programs:									
Military Retirement Fund	60		60	-2,453		-2,453	-2,636		-2,6
Educational Benefits Fund	-1		-1	10		10	-13		
Armed Forces Retirement Home	(**)	>	(**)	-1		-1	(**		
Environmental Protection Agency Office of Personnel Management:	-3		-3	-10)	-10	-6)	
Civil Service Retirement and Disability Fund	-2	>	-2	-12,916	\$	-12,916	-12,766	\$	-12,7
Social Security Administration:	-2	<u> </u>	-2	-12,910)	-12,910	-12,700)	-12,1
Federal Old-Age and Survivors Insurance Trust Fund	-25	5	-25	-39,778	3	-39,778	-40,738	3	-40,7
Federal Disability Insurance Trust Fund	-4		-4			-1,384	-987		-(
Independent Agencies:				1,00		1,001	001		,
Railroad Retirement Board	-6)	-6	-15	5	-15	-17	·	
Other	-2		-2			-7	-5		
Other	-85		-85			-351	-255		-2
TotalInterest Received by Trust Funds	-130)	-130	-63,042		-63,042	-63,315	5	-63,3
Rents and Royalties on the Outer Continental Shelf Lands		. 448	-448		. 2,364	-2,364		. 1,671	-1,6
TotalUndistributed Offsetting Receipts	-5,762	2 448	-6,210	-102,917	2,365	-105,281	-101,663	3 1,671	-103,3
otal Outlays	375,422			1,591,006		1,421,467	1,464,117		1,306,2
Total On-Budget	282,027		256,094	1,279,824		· ·	1,173,553		
Total Off-Budget	93,396		75,203	311,182		273,018	290,564		
otal Surplus (+) or Deficit (-)		10,100	+8,683	011,102		-310,250	200,00		-175,7
		-			-			-	
Total On-Budget		-	-2,257			-321,362			-190,3
Total Off-Budget			+10,940			+11,112			+14,

[\$ millions]

MEMORANDUM

Receipts Offset Against Outlays (In Millions)

	Current Fiscal Year to Date	Comparable Period Prior Fiscal Year
Proprietary Receipts	79,077	68,696
Intrabudgetary Transactions	335,200	322,893
Governmental Receipts	3,740	3,939
Total Receipts Offset Against Outlays	418,016	395,528

1 Includes FICA and SECA tax credits, non-contributory military service credits, special benefits for the aged and credit for the unnegotiated OASI benefit checks.

Note: Details may not add to totals due to rounding.

... No Transactions

(**) Less than absolute value of \$500,000

Table 6. Means of Financing the Deficit or Disposition of Surplus by the U.S. Government, January 2019 and Other Periods

[\$ millions]

	[\$ millio	ons]						
Assets and Liabilities Directly Related to	(-) denote	let Transactions as net reduction o ty or asset accou	nts	C	ccount Balances urrent Fiscal Year	•		
Budget Off-Budget Activity	This Month	Fiscal Yea This Year	r to Date Prior Year	Beginn This Year	ing of This Month	Close of This Month		
Liability Accounts:	1 1							
Borrowing from the Public:								
Treasury Securities, Issued Under General Financing Authorities:								
Debt Held by the Public	-440	340,072	129,741	15,761,154	16,101,666	16,101,226		
Intragovernmental Holdings	8,767	126,293	119,089	5,754,904	5,872,429	5,881,196		
Total Treasury Securities Outstanding	8,327	466,365	248,830	21,516,058	21,974,096	21,982,423		
Plus Premium on Treasury Securities	1,612	1,877	-1,282	27,640	27,905	29,517		
Less Discount on Treasury Securities	156	4,718	3,622	105,827	110,389	110,545		
Total Treasury Securities Net of Premium and Discount	9,784	463,524	243,926	21,437,870	21,891,610	21,901,394		
Agency Securities, Issued Under Special Financing Authorities (See	110		00	00.000	00.040	00.70		
Schedule B; for Other Agency Borrowing, See Schedule C) Total Federal Securities	-142	-24	-30	22,822	22,940	22,797		
	9,641	463,499	243,896	21,460,692	21,914,550	21,924,191		
Deduct:								
Federal Securities Held as Investments of Government Accounts (See Schedule D)	9,075	125,176	119,130	5.737.252	5,853,354	5,862,428		
Less Discount on Federal Securities Held as Investments of	9,075	123,170	119,150	5,757,252	3,033,334	5,002,420		
Government Accounts	-463	1,409	1,313	27,744	29,616	29,152		
Net Federal Securities Held as Investments of Government		.,	.,	,	20,010	20,101		
Accounts	9,538	123,767	117,816	5,709,509	5,823,738	5,833,276		
Total Borrowing from the Public	103	339,732	126,080	15,751,183	16,090,812	16,090,915		
Accrued Interest Payable to the Public	10,288	8,716	7,518	73,519	71,947	82,235		
Allocations of Special Drawing Rights	350	192	1,548	49,274	49,117	49,467		
Uninvested balances, Deposit Funds	2,286	2,665	181,056	20,724	21,103	23,389		
Miscellaneous Liability Accounts (Includes Checks Outstanding Etc.)	-3,130	-1,543	-1,496	8,528	10,116	6,986		
Total Liability Accounts	9,897	349,763	314,706	15,903,229	16,243,094	16,252,992		
Asset Accounts (Deduct)		,			-, -,	-, - ,		
Cash and Monetary Assets:								
U.S. Treasury Operating Cash:								
Federal Reserve Account ¹	1,459	18,885	116,473	384,713	402,138	403,597		
Balance	1,459	18,885	116,473	384,713	402,138	403,597		
Special Drawing Rights:								
Total Holdings	362	247	1,622	50,918	50,803	51,165		
SDR Certificates Issued to Federal Reserve Banks				-5,200	-5,200	-5,200		
Balance	362	247	1,622	45,718	45,603	45,965		
Reserve Position on the U.S. Quota in the IMF:								
U.S. Subscription to International Monetary Fund:								
Direct Quota Payments				111,629	111,629	111,629		
Maintenance of Value Adjustments	822	452	3,637	4,169	3,799	4,621		
Letter of Credit Issued to IMF	-84	3,142	187	-103,138	-99,912	-99,996		
Dollar Deposits with the IMF	-10	-9	-10	-305	-304	-314		
Receivable/Payable (-) for Interim Maintenance of Value Adjustments	-689	-357	-3,279	3,009	3,341	2,652		
Balance	-009	3,229	-3,279	15,364	18,554	18,593		
Loans to International Monetary Fund		-1,288	-1,961	4,861	3,573	3,573		
Other Cash and Monetary Assets	-62	-1,288	-175	26,463	26,617	26,556		
· · · · · · · · · · · · · · · · · · ·								
Total Cash and Monetary Assets	1,799	21,165	116,492	477,118	496,484	498,283		
Non-Federal Securities of the National Railroad Retirement	1.040	0.500	E0.4	25 540	24.054	00.000		
Investment Trust Net Activity, Guaranteed Loan Financing (See Schedule E)	-1,246	-2,503 1,746	534 -71	25,512 4,781	24,254 6,529	23,009 6,527		
Net Activity, Direct Loan Financing (See Schedule E)	-2 17,474	19,132	20,764	1,372,059	1,373,717	1,391,191		
Miscellaneous Asset Accounts	687	-41	1,490	-518	-1,246	-559		
Total Asset Accounts	18,713	39,499	139,209	1,878,951	1,899,737	1,918,450		
Excess of Liabilities (+) or Assets (-)	-8,816	310,263	175,497	14,024,278	14,343,357	14,334,541		
Transactions Not Applied to Current Year's Surplus or Deficit (See	-,	,	-,		,,	,,.		
Schedule A for Details)	133	-13	220		-146	-13		
Total Budget and Off-Budget Federal Entities (Financing of Deficit (+)								

1 Major sources of information used to determine Treasury's operating cash balance include Federal Reserve Banks, Treasury Regional Finance Centers, Internal Revenue Service Centers, various electronic systems, and information on the Public Debt. Information is presented on a modified cash basis. Deposits are reflected as received and withdrawals are reflected as processed.

Note: Details may not add to totals due to rounding.

... No Transactions

Table 6. Schedule A-Analysis of Change in Excess of Liabilities of the U.S. Government, January 2019 and Other Periods

	[\$ millions]		
Classification	This Month	Fiscal Yea	r to Date
Classification	This Month	This Year	Prior Year
Excess of Liabilities Beginning of Period:			
Based on Composition of Unified Budget in Preceding Period	14,343,357	14,024,278	13,202,375
Adjustments During Current Fiscal Year for Changes in Composition of			
Unified Budget:		(**)	40 740
Revisions by Federal Agencies to the Prior Budget Results		(**)	42,742
Excess of Liabilities Beginning of Period (Current Basis)	14,343,357	14,024,278	13,245,117
Budget Surplus (-) or Deficit:			
Based on Composition of Unified Budget in Prior Fiscal Year	-8,683	310,250	175,717
Total Surplus (-) or Deficit (Table 2)	-8,683	310,250	175,717
Total-On-Budget (Table 2)	2,257	321,362	190,388
Total-Off-Budget (Table 2)	-10,940	-11,112	-14,671
Transactions Not Applied to Current Year's Surplus or Deficit:			
Premium/Discount on Buyback of U.S. Treasury Securities		-2	-1
Other	-133	15	-220
Total-Transactions Not Applied to Current Year's Surplus or Deficit	-133	13	-220
Excess of Liabilities Close of Period	14,334,541	14,334,541	13,420,613

Note: Details may not add to totals due to rounding.

... No Transactions

(**) Less than absolute value of \$500,000

Table 6. Schedule B-Securities Issued by Federal Agencies Under Special Financing Authorities, January 2019 and Other Periods

Classification	Net Transactions (-) denotes net reduction of liability accounts				s Ir	
	This Month	Fiscal Yea	ar to Date	Beginr	ning of	Close of
		This Year	Prior Year	This Year	This Month	This Month

Agency Securities, Issued Under Special Financing Authorities:

Total Agency Securities	-142	-24	-30	22,822	22,940	22,797
Tennessee Valley Authority	-143	-27	-32	22,696	22,813	22,670
National Archives and Records Administration				27	27	27
Federal Communications Commission				(**)	(**)	(**)
Independent Agencies:						
Architect of the Capitol	1	2	3	80	81	82
Legislative Branch:						
Obligations Not Guaranteed by the United States, Issued By:						
Federal Housing Administration				19	19	19
Department of Housing and Urban Development:						
Obligations Guaranteed by the United States, Issued By:						
geney eccanded, located ender operial i marcing Authoniteer						

Note: Details may not add to totals due to rounding.

(**) Less than absolute value of \$500,000

... No Transactions

Table 6. Schedule C (Memorandum)-Federal Agency Borrowing Financed Through the Issue of Treasury Securities,January 2019 and Other Periods

		Transactions		A Ci		
Classification	This Month	Fiscal Yea		Beginn		Close of
		This Year	Prior Year	This Year	This Month	This Month
Borrowing from the US Treasury:						
Department of Agriculture:						
Farm Service Agency:						
Commodity Credit Corporation	6,121	12,887	2,996	9,148	15,913	22,03
Agricultural Credit Insurance Fund	1	280	621	12,812	13,092	13,09
Farm Storage Facility Loans	-101	125	180	1,041	1,267	1,16
Apple Loans Fund				(**)	(**)	(*
Emergency Boll Weevil Loan Fund		-1	-1	4	4	
Rural Housing Service:			004	17.050	(7.000	47.07
Rural Housing Insurance	39	226	331	17,652	17,839	17,87
Rural Community Facility Loans Fund	19	319	571	8,731	9,031	9,05
Multifamily Housing Revitalization Loan Account	(**)	18	10	414	432	43
Rural Business - Cooperative Service: Rural Business and Industry Loans				57	57	
Rural Development Loan Fund	(**)			286	287	28
Rural Economic Development Loan Fund	(**)	2	4	186	192	19
Renewable Energy Guaranteed Loan Account				100	192	18
Renewable Energy Guaranteed Loan Account Rural Microenterprise Investment Loans		(**)		38	39	3
Biorefinery Assistance Loan Account				15	15	1
Rural Utilities Service:				15	15	1
Rural Water and Waste Disposal Fund		172	232	12,514	12,687	12,68
Rural Electrification and Telecommunications Fund		157	111	5,907	6,048	6,06
Rural Telephone Bank				119	119	11
Distance Learning and Telemedicine Program			2	785	785	78
Foreign Agricultural Service				453	453	45
Department of Commerce:				400	400	
National Oceanic and Atmospheric Administration:						
Fisheries Finance		2	55	453	454	45
Department of DefenseMilitary Programs:		-	00	100	101	
Family Housing Improvement Loans	25	25	25	1,685	1,685	1,71
Department of Education:	20	20	20	1,000	1,000	.,,,,,,,,,,,,,,,,,,,,,,,,,,,,,,,,,,,,,,
College Housing and Academic Facilities Loans				19	19	1
Federal Direct Student Loans	565	72,843	71,478	1,173,744	1,246,022	1,246,58
Teach Grant Loans	17	30	32	609	622	63
Temporary Student Loan Purchase Authority		-872	-184	45,247	44,375	44,37
Federal Family Education Loans				38,880	38,880	38,88
Department of Energy:				,	,	,
Bonneville Power Administration Fund	-24	-157	-56	5,531	5,398	5,37
Western Area Power Administration - Recovery Act				97	97	ç
Title 17 Innovative Technology Loans	1	3	(**)	514	516	51
Department of Health and Human Services:			()			
Consumer Operated and Oriented Plan				407	407	40
Consumer Operated and Oriented Plan Program Contingency Fund				65	65	6
Department of Homeland Security:						
National Flood Insurance Fund			-9,900	20,525	20,525	20,52
Disaster Assistance Loan Fund	(**)	1	1	16	17	1
Department of Housing and Urban Development:						
Public and Indian Housing Programs:						
Low-Rent Public Housing - Loans and Other Expenses				116	116	11
Native Hawaiian Housing Loans		(**)		7	7	
Housing Programs:		、,				
Emergency Homeowners' Relief Fund				(**)	(**)	(*
Federal Housing Administration		25	25	24,709	24,734	24,73
Green Retrofit Program for Multifamily Housing-Recovery Act				11	11	1
Department of the Interior:						
Bureau of Indian Affairs and Bureau of Indian Education				18	18	
Bureau of Reclamation Loan Fund				30	30	3
Assistance to American Samoa Loan Fund				8	8	
Department of Labor:						
Black Lung Disability Trust Fund				4,566	4,566	4,56

Table 6. Schedule C (Memorandum)-Federal Agency Borrowing Financed Through the Issue of Treasury Securities, January 2019 and Other Periods - Continued

		Transactions		Account Balances Current Fiscal Year				
Classification	This Month	Fiscal Yea		Beginn	-	Close of		
		This Year	Prior Year	This Year	This Month	This Month		
Borrowing from the US Treasury: - Continued								
Repatriation Loans		(**)	(**)	3	3			
Department of Transportation:								
Federal Highway Administration: Transportation Infrastructure Finance and Innovation Fund	282	695	943	16,081	16 405	16,77		
Federal Railroad Administration:	202	095	943	10,001	16,495	10,77		
Railroad Rehabilitation and Improvement Loan Fund	5	5		477	477	48		
Other				(**)	(**)	(*		
Maritime Administration:				()	(/	, v		
Maritime Guaranteed Loan (Title XI) Fund				152	152	15		
Department of the Treasury:								
Departmental Offices:								
Community Development Financial Institutions Fund		4	3	89	93	ç		
Temporary Credit and Liquidity Program				4,029	4,029	4,02		
Troubled Asset Relief Program				60	60	6		
Small Business Lending Financing Fund				202	202	20		
Federal Financing Bank Revolving Fund	528	1,299	248	61,584	62,355	62,88		
Department of Veterans Affairs:								
Veterans Housing Benefit Program Fund		181	26	463	644	64		
Native American Veteran Housing Fund		5	4	71	76	7		
Vocational Rehabilitation Loan Fund		2	(**)	1	3			
Corps of Engineers:		(11)						
Washington Aqueduct		(**)	(**)	1	(**)	(*		
International Assistance Programs:								
International Security Assistance:			0.55		0.000			
Foreign Military Loan Program			955	3,066	3,066	3,06		
Military Debt Reduction				46	46	2		
Agency for International Development:				00	00	,		
International Debt Reduction				36	36	3		
Development Credit Authority Loan Fund				1 3,475	1 3,632	2.60		
Overseas Private Investment Corporation	62	218	190	3,475	3,032	3,69		
Small Business Administration: Business Loan Fund		2	(**)	2,158	2,160	2,16		
Disaster Loan Fund		1,389	3,388	9,054	10,444	10,44		
Independent Agencies:		1,000	0,000	3,004	10,444	10,+-		
Export-Import Bank of the United States	20	37	115	20,213	20,229	20,25		
Presidio Trust				40	40	20,20		
Railroad Retirement Board:								
Social Security Equivalent Benefit Account	383	1,457	1,463	3,725	4,799	5,18		
Smithsonian Institution:		, -	,	-, -	,	- , -		
John F. Kennedy Center Parking Facilities				20	20	2		
Total Borrowing from the US Treasury	7,963	91,389	73,886	1,512,469	1,595,896	1,603,85		
Borrowing from the Federal Financing Bank:								
Department of Agriculture:								
Rural Utilities Service:								
Rural Electrification and Telecommunications Fund	411	677	-496	46,288	46,554	46,96		
Department of Education:				,	,	,		
Historically Black College and University Capital Financing								
Fund	-3	-15	30	1,449	1,436	1,43		
Department of Energy:				, -	,	, -		
Advanced Technology Vehicles Manufacturing Loans		-148	-148	2,209	2,061	2,06		
Title 17 Innovative Technology Loans	119	25	-130	11,067	10,973	11,09		
Department of Health and Human Services:				,	-,	,		
Health Maintenance Organization Loan and Loan Guarantee Fund				(**)	(**)	(*		
Department of Housing and Urban Development:					× 7			
Department of Housing and Orban Development.								
Housing Programs:		400	111	1,666	1,770	1,76		
	-2	103						
Housing Programs:	-2	103						
Housing Programs: Federal Housing Administration	-2	103						
Housing Programs: Federal Housing Administration Department of the Treasury:	-2	103	75	696	822	8		
Housing Programs: Federal Housing Administration Department of the Treasury: Departmental Offices:			75	696	822	82		
Housing Programs: Federal Housing Administration Department of the Treasury: Departmental Offices: Community Development Financial Institutions Fund		126		696	822 4	8		
Housing Programs: Federal Housing Administration Department of the Treasury: Departmental Offices: Community Development Financial Institutions Fund Department of Veterans Affairs:			75 (**)			8:		
Housing Programs: Federal Housing Administration Department of the Treasury: Departmental Offices: Community Development Financial Institutions Fund Department of Veterans Affairs: Guaranteed Transitional Housing Loans for Homeless Veterans		126				8:		
Housing Programs: Federal Housing Administration Department of the Treasury: Departmental Offices: Community Development Financial Institutions Fund Department of Veterans Affairs: Guaranteed Transitional Housing Loans for Homeless Veterans Independent Agencies:		126 (**)	(**)	4	4	82 13,20 77,3 4		

Note: Details may not add to totals due to rounding.

Note: This table includes lending by the Federal Financing Bank accomplished by the purchase of agency financial assets, by the acquisition of agency debt securities, and by direct loans on behalf of an agency. The Federal Financing Bank borrows from Treasury and issues its own securities and in turn may loan

these funds to agencies in lieu of agencies borrowing directly through Treasury or issuing their own securities. ... No Transactions

28

(**) Less than absolute value of \$500,000

Table 6. Schedule D-Investments of Federal Government Accounts in Federal Securities, January 2019 and Other Periods [\$ millions]

	[\$ mill	10113]				
Classification	Net	Purchases or Sale	s (-)		ies Held as Invest urrent Fiscal Yea	
	This Month	Fiscal Yea		Beginn	-	Close of
Enderel Frieder		This Year	Prior Year	This Year	This Month	This Month
Federal Funds: Department of Agriculture				221	221	221
Department of Agriculture						
Department of DefenseMilitary Programs:			5			······
Department of DefenseMiniary Programs. Defense Cooperation Account		(**)		8	8	8
Department of Energy	-19		-18	56,372	56,321	56,302
Department of Health and Human Services	-13	10,236	3		10,236	10,236
Department of Homeland Security	-114	70		732	916	802
Department of Housing and Urban Development:	-11-	10		102	010	002
Housing Programs:						
Federal Housing Administration Fund	-1,854	-246	2,663	26,975	28,583	26,729
Government National Mortgage Association:	1,001	210	2,000	20,010	20,000	20,120
Guarantees of Mortgage-Backed Securities	33	-322	-1,335	16,293	15,938	15,971
Department of the Interior	193		37	9,642	8,421	8,614
Department of Justice	(**)	-1,044	539	1,161	116	116
Department of Labor	-949		3,142	31,688	35,744	34,795
Department of State:	0.10	2,.01	-,	.,	,	.,,,,,,,,,,,,,,,,,,,,,,,,,,,,,,,,,,,,,,
Foreign Service Retirement and Disability Fund	1	2	2	17	18	19
Other		(**)	(**)	15	15	15
Department of Transportation		13	5	2,289	2,302	
Department of the Treasury	57	102	88	23,930	23,975	24,032
Department of Veterans Affairs:				-,	-,	,
Veterans Reopened Insurance Fund	-2	-4	-6	101	99	97
Servicemen'S Group Life Insurance Fund		(**)	(**)	1	1	1
Other Defense Civil Programs:		()	()			
Uniformed Services Retiree Health Care Fund	-1,297	12,383	12,220	240,183	253,862	252,565
Office of Personnel Management:	, -	,	, -	-,	,	- ,
Postal Service Contributions	-621	-605	-1,367	47,145	47,161	46,539
Independent Agencies:			,	, -	, -	-,
Federal Deposit Insurance Corporation:						
Deposit Insurance Fund	-37	2,871	5,186	96,431	99,339	99,302
FSLIC Resolution Fund	2	7	3	852	857	859
Federal Housing Finance Agency	-15	47	39	56	117	102
National Credit Union Administration	-15	275	3,111	15,326	15,616	15,601
Postal Service	689	115	111	10,493	9,918	10,608
Tennessee Valley Authority	(**)	(**)	(**)	25	25	25
Other	. ,	. ,	. ,			
Treasury Securities	409	249	80	13,547	13,387	13,796
Other	77	-268	840	11,288	10,944	11,021
Total Treasury Securities	-3,463	25,888	25,347	604,790	634,141	630,678
Total Federal Funds	-3,463	25,888	25,347	604,790	634,141	630,678
Trust Funds:			20,047			
Legislative Branch:						
	(**)	4	1	01	20	20
Library of Congress United States Tax Court	(**)	-1	-1	21	20	
		(**)		12	13	
Other Iudicial Branch:	-1	3	(**)	30	34	33
Judicial Branch: Judicial Retirement Funds	-11	(**)	7	1,220	1,231	1,220
Department of Agriculture				1,220	6	
Department of Commerce				6,243	6,320	
•	(**)	11	4	0,243	0,320	0,320
Department of DefenseMilitary Programs:	1	-3	-3	110	100	100
Voluntary Separation Incentive Fund Other	1 -118		-3	112 1,385	108 1,828	109 1,710
	-118	320	-20	1,385	1,628	1,710
Department of Health and Human Services:	E 444	0.750	0.005	202.005	200 440	20E E 5
Federal Hospital Insurance Trust Fund Federal Supplementary Medical Insurance Trust Fund	5,441 3,304	2,752 9,265	8,865 19,593	202,805 98,197	200,116 104,159	
Other	3,304		19,593	3,787	3,809	
Department of Homeland Security	-1		129	3,787	8,733	
		-12		8,507		
Department of the Interior Department of Labor:	(**)	-12	106	44	32	32
Unemployment Trust Fund	-2,126	-2,537	-2,749	72,576	72,164	70,038
Other	-2,120		-2,749	72,576	42	
Outer	-/	-35	-38	70	42	34

Other Department of State:

Table 6. Schedule D-Investments of Federal Government Accounts in Federal Securities, January 2019 and Other Periods - Continued

[\$	mill	ions]
-----	------	-------

Classification	Net I	Purchases or Sales	s (-)	Securities Held as Investments Current Fiscal Year				
Classification		Fiscal Yea	ar to Date	Beginn	ing of	Close of		
	This Month	This Year	Prior Year	This Year	This Month	This Month		
Trust Funds: - Continued								
Foreign Service Retirement and Disability Fund	-45	113	107	19,184	19,342	19,297		
Other	(**)	-3	-3	49	46	46		
Department of Transportation:								
Airport and Airway Trust Fund	-300	605	-400	14,212	15,117	14,817		
Highway Trust Fund	158	-3,405	-3,951	41,212	37,649	37,807		
Department of the Treasury	-99	-350	-543	3,184	2,933	2,833		
Department of Veterans Affairs:								
General Post Fund, National Homes	23	23		90	90	113		
National Service Life Insurance	-52	-165	-164	3,015	2,901	2,850		
United States Government Life Insurance Fund	(**)	(**)	(**)	2	2	2		
Veterans Special Life Insurance Fund	-16	-26	-17	1,487	1,477	1,461		
Corps of Engineers	127	791	554	9,372	10,035	10,163		
Other Defense Civil Programs:								
Military Retirement Fund	1,493	85,707	84,331	743,421	827,636	829,128		
Other	-17	-51	-39	1,131	1,097	1,080		
Environmental Protection Agency	-20	-77	-97	5,538	5,481	5,461		
National Aeronautics and Space Administration		(**)	(**)	17	16	16		
Office of Personnel Management:								
Civil Service Retirement and Disability Fund								
Treasury Securities	-5,453	-4,755	-27,943	922,994	923,691	918,238		
Employees Life Insurance Fund	37	226	231	46,616	46,805	46,842		
Employees and Retired Employees Health Benefits Fund	-420	-176	866	27,370	27,614	27,194		
Social Security Administration:								
Federal Old-Age and Survivors Insurance Trust Fund	8,541	5,261	8,350	2,801,254	2,797,974	2,806,515		
Federal Disability Insurance Trust Fund	1,834	5,634	6,131	93,401	97,201	99,035		
Independent Agencies:								
Harry S Truman Scholarship Foundation	-4	-5	(**)	52	51	47		
Japan-United States Friendship Commission		-1		36	35	35		
Railroad Retirement Board								
Treasury Securities	239	-66	411	2,619	2,314	2,553		
Other								
Treasury Securities	-50	-151	-70	1,196	1,095	1,045		
Total Treasury Securities	12,537	99,288	93,782	5,132,462	5,219,213	5,231,750		
Total Trust Funds	12,537	99,288	93,782	5,132,462	5,219,213	5,231,750		
Grand Total	9,075	125,176	119,130	5,737,252	5,853,354	5,862,428		

Note: Details may not add to totals due to rounding.

Note: Investments are in Treasury securities unless otherwise noted.

... No Transactions

(**) Less than absolute value of \$500,000

Table 6. Schedule E-Net Activity, Guaranteed and Direct Loan Financing, January 2019 and Other Periods [\$ millions]

	[\$ milli	ons]				
Classification		Net Transactions notes net reductio asset accounts	on of	A C		
	This Month	Fiscal Yea This Year	r to Date Prior Year	Beginr This Year	ning of This Month	Close of This Month
		THIS TEAT	FIIOI Tedi	This feat		
Guaranteed Loan Financing Activity:						
Department of Agriculture:						
Farm Service Agency:						
Commodity Credit Corporation Export Fund	(**)	-19	-19	197	178	17
Agricultural Credit Insurance Fund	(**)	1	2	-200	-199	-19
Natural Resources Conservation Service:				(**)	(**)	(*
Agricultural Resource Conservation Demonstration Program				(**)	(**)	(*)
Rural Housing Service: Rural Community Facility Loans	(**)	-1	-1	-42	-43	-4
Rural Housing Insurance Fund	(**)	-1	-1	-42	-43	-4
Rural Business - Cooperative Service:	1	-21	70	425	393	40.
Rural Business and Industry Loans	(**)	-6	-22	-178	-184	-18
Renewable Energy Guaranteed Loan Account	-1	-4	-3	-48	-51	-5
Biorefinery Assistance Loan Account		-3	-18	-60	-62	-6
Rural Utilities Service:						
Rural Water and Waste Disposal Fund		(**)	(**)	-25	-25	-2
Department of Commerce:						
General Administration:						
Emergency Oil, Gas, and Steel Account				5	5	:
Department of DefenseMilitary Programs				-69	-69	-6
Department of Education:						
Office of Student Financial Assistance:						
Federal Family Education Loans	29	-355	-220	22,125	21,741	21,77
Department of Energy:				(00	400	10
Title 17 Innovative Technology Loans				-138	-138	-13
Department of Health and Human Services: Health Resources and Services Administration:						
Health Center Loans				-1	-1	
Health Education Assitance Loans				-70	-70	-7(
Department of Housing and Urban Development:				-70	-10	-1
Public and Indian Housing Programs:						
Indian Housing Loans	-1	-3	2	-205	-207	-20
Native Hawaiian Housing Loans	(**)	(**)	(**)	4	4	
Community Planning and Development:						
Community Development Loans		(**)	(**)	-17	-17	-1
Housing Programs:						
FHA-Mutual Mortgage Insurance Loans	348	2,721	1,510	-3,634	-1,261	-912
FHA-General and Special Risk Fund	44	732	320	-4,353	-3,666	-3,62
Home Ownership Preservation Entity Fund	(**)	(**)	1	-17	-17	-1
Government National Mortgage Association:						
Guarantees of Mortgage-Backed Securities	-147	-592	-633	8,964	8,520	8,373
Department of the Interior:	(**)	0	4	04	00	0
Bureau of Indian Affairs and Bureau of Indian Education	(**)	-2	-1	-21	-23	-2
Department of Transportation: Office of the Secretary:						
Minority Business Resource Center Fund			(**)	(**)	(**)	(**
Federal Highway Administration:						(
Transportation Infrastructure Finance and Innovation Fund				(**)	(**)	(**
Maritime Administration:						(
Maritime Guaranteed Loan (Title XI) Fund	1	-28	(**)	34	5	
Department of the Treasury:			. ,			
Departmental Offices:						
Air Transportation Stabilization Fund				(**)	(**)	(**
Troubled Assets Insurance Financing Fund				(**)	(**)	(**
Troubled Asset Relief Program		(**)	(**)	-4	-4	-
Department of Veterans Affairs:						
Veterans Benefits Administration:						
Veterans Housing Benefit Program Fund	-43	-237	-535	-11,299	-11,493	-11,536
International Assistance Programs:						
Agency for International Development:						

Table 6. Schedule E-Net Activity, Guaranteed and Direct Loan Financing, January 2019 and Other Periods - Continued [\$ millions]

Long Quarter loss to first in the sector of the s		[\$ millio	onsj				
This Month This Year Prior Year This Year This Worth This Worth Guarantees to large	Classification		notes net reduction	n of			
This Month This Year Prior Year This Year This Worth This Worth Guarantees to large			Fiscal Yea	r to Date	Beginn	ing of	Close of
Utware Expan Centl Insurance Fund 1.149 -1,149 -1,149 -1,233 Uton an Environmental Cede Guarantee Loans 1 2 1 -49 -47 - More entropies and Entropies Development 1 2 3 -323 -123 -1233 -123 -1233 -123 -123 -1233 -123 -123 -123 -133 -13< -13< -13		This Month				-	
Utware Expan Centl Insurance Fund 1.149 -1,149 -1,149 -1,233 Uton an Environmental Cede Guarantee Loans 1 2 1 -49 -47 - More entropies and Entropies Development 1 2 3 -323 -123 -1233 -123 -1233 -123 -123 -1233 -123 -123 -123 -133 -13< -13< -13		•	I		· · · ·	•	
Utware Expan Centl Insurance Fund 1.149 -1,149 -1,149 -1,233 Uton an Environmental Cede Guarantee Loans 1 2 1 -49 -47 - More entropies and Entropies Development 1 2 3 -323 -123 -1233 -123 -1233 -123 -123 -1233 -123 -123 -123 -133 -13<	Guaranteed Loan Financing Activity: - Continued						
Long Quarter loss to first in the sector of the s					-1 149	-1 149	-1,149
Ubtan and Environmenial Could Gazamined Loans 1 2 1 4.9 4.7 Microanteprise and Small Enterprise Development 1 2.2 3 6.92 4.80 4.100 Development Credit Aubriny Loan Fund 1.9 1.100 1.008 1.008 1.008 1.008 1.008 2.007 2.00					,	,	-1,253
Development Codit Authon V Lano Fund 1 -2 -3 -42 -46 -4.10 Coresses Privale Investment Corporation 38 23 -49 227 214 220 Bauliness Administration:						,	-47
Development Codit Authon V Lano Fund 1 -2 -3 -42 -46 -4.10 Coresses Privale Investment Corporation 38 23 -49 227 214 220 Bauliness Administration:	Microenterprise and Small Enterprise Development	(**)	(**)		(**)	(**)	(**)
Oversease Private Investment Corporation 38 23 4-9 227 214 227 214 227 214 227 214 227 214 227 214 227 214 227 214 2270 7.58 Bausiness Lann Fund	Development Credit Authority Loan Fund			-3		-96	-95
Small Business Lamines		-19			-1,105	-1,086	-1,105
Business Lan Fund -94 -977 -483 -2.324 -2.507 -2.08 Exporting of Bank of the United States -164 -177 6 -8822 .9855 -1.00 Reak Activity, Guarantee Lans Financing 2 1746 .74 4.781 6.529 6.557 Direct Loan Financing Activity, Iourantee Lans Financing -71 -206 -100 10.063 10.048 10.34 8.57 Farm Storage Facility Loans Fund -71 -206 -100 10.063 10.048 10.48	Overseas Private Investment Corporation	36	23	-49	227	214	250
Independent Agencies: 104 177 6 5.82 9.50 1.100 Net Activity, Guaranteel Loan Financing 2 1.746 71 4.781 6.529 6.53 Desct Loan Financing Activity; 3 32 778 4.781 6.529 6.53 Tam Stroke Agency:	Small Business Administration:						
Exportmont Bank of the United States -1.04 -1.77 6 -8.82 -8.65 -1.00 Direct Loan Financing Activity: - 1.746 7.71 4.781 6.529 6.55 Direct Loan Financing Activity: -	Business Loan Fund	-94	-277	-483	-2,324	-2,507	-2,601
Not Activity, Guarantead Loan Financing 2 1,746 -71 4,781 6,629 6,53 Department of Apriculturs Train Series April Apriculturs -71 -266 -106 10,663 10,468 10,38 10	Independent Agencies:						
Direct Loan Financing Activity: - <t< td=""><td>Export-Import Bank of the United States</td><td>-164</td><td>-177</td><td>6</td><td>-852</td><td>-865</td><td>-1,029</td></t<>	Export-Import Bank of the United States	-164	-177	6	-852	-865	-1,029
Department of Agriculture: Agricultural Credit Insurance Fund -71 -286 -196 10,663 10,468 10.3 Agricultural Credit Insurance Fund (*') (*') (*') Farm Strate Credit Loss Fund (*') (*') (*') Rural Housing Service: (*') (*') (*') Rural Housing Insurance Fund -86 (*') (*') Rural Housing Service: (*') (*	Net Activity, Guaranteed Loan Financing	-2	1,746	-71	4,781	6,529	6,527
Fam Service Agency: Service Agency: Service Agency: Applicularity Coredit Insurance Fund -71 2.68 1.06.69 10.6.79 10.6.5 10.6.	Direct Loan Financing Activity:						
Fam Service Agency: Service Agency: Service Agency: Applicularity Coredit Insurance Fund -71 2.68 1.06.69 10.6.79 10.6.5 10.6.							
Agricultural Credit Insurance Fund -71 266 10.663 10.468 10.3 Appel Learns Fund							
Apple Leam's Fund	Agricultural Credit Insurance Fund	-71	-266	-196	10,663	10,468	10,397
Emergency Boll Weevil Loan Fund	Farm Storage Facility Loans	-13	33	23	788	834	821
Emergency Boll Weevil Loan Fund	Apple Loans Fund				(**)	(**)	(**)
Rural Community Facility Leans Fund 8 333 391 8,379 8,704 8,704 Rural Housing Insurance Fund -66 -188 -166 15,10 15,607 15,55 Muttlamily Housing Revitalization Lean Account (**) 4 7 380 384 381 Rural Business - Cooperative Service:	Emergency Boll Weevil Loan Fund		-1	-1		3	3
Rural Housing Insurance Fund -86 -188 -166 15,710 15,607 155,53 Rural Business - Cooperative Service:	Rural Housing Service:						
Multinamity Housing Revitalization Lan Account (**) 4 7 380 384 331 Rural Business - Cooperative Service:	Rural Community Facility Loans Fund	8	333	391	8,379	8,704	8,712
Rural Business - Cooperative Service:	Rural Housing Insurance Fund	-86	-188	-166	15,710	15,607	15,522
Rural Business - Cooperative Service: (**)	Multifamily Housing Revitalization Loan Account	(**)	4	7	380	384	384
Rural Development Loan Fund -2 -9 -8 279 272 2 Rural Economic Development Loan Fund -4 5 -1 170 178 11 Rural Microenterprise Investment Loans -1 -1 2 36 36 36 Rural Water Disposal Loans -21 -105 11,558 11,65 11,65 11,65 11,65 11,65 10,65 10,05 10,05 10,05 10,05 10,05 10,05 10,05 10,05 10,05 10,05 10,05 10,05 10,05 10,05 10,05 10,05 10,05 10,05 10,05	Rural Business - Cooperative Service:						
Rural Economic Development Lean Fund -4 5 -1 170 178 11 Rural Microenterprise Investment Leans -1 -1 2 36 36 36 Rural Utities Service: - -1 -1 2 36 36 36 Rural Electification and Telecommunications Fund 44 756 -444 49,142 49,855 49,88 Rural Telephone Bank -2 -7 -12 118 114 1 Distance Learning and Telemedicine Program -7 -28 -95 767 745 77 Rural Development Insurance Fund	Rural Business and Industry Loan Fund	(**)	(**)	(**)	6	6	6
Rural Microenterprise Investment Leans -1 -1 2 36 36 Rural Water and Waste Disposal Leans -21 -21 -105 11,558 12,558 12,558 12,558 12,558 13,558 12,558 13,558 12,558 13,558 12,55	Rural Development Loan Fund	-2	-9	-8	279	272	270
Rural Water and Waste Disposal Loans 21 -21 -105 11,558 11,558 11,558 Rural Electrification and Telecommunications Fund 44 756 -444 49,142 49,855 49,885 Rural Electrification and Telecommunications Fund -2 -7 -12 118 114 11 Dislance Learning and Telemedicine Program -7 -28 -95 777 745 77 Rural Development Insurance Fund 10.65 10.05 10.05 Foreign Agricultural Service: 10.65 10.65 10.05 PL 480 Difect Loan Fund -3 -50 -52 429 382 3 International Det Reduction	Rural Economic Development Loan Fund	-4	5	-1	170	178	175
Rural Water and Waste Disposal Loans -21 -21 -105 11,558 12,558 158	Rural Microenterprise Investment Loans	-1	-1	2	36	36	35
Rural Electrification and Telecommunications Fund 44 756 -444 49,142 49,855 49,855 Rural Telephone Bank -2 -7 -12 118 114 114 114 Distance Learning and Telemedicine Program -7 -28 -95 767 745 7.7 Rural Development Insurance Fund 1,065	Rural Utilities Service:						
Rural Telephone Bank -2 -7 -12 118 114 11 Distance Learning and Telemedicine Program -7 -28 -95 767 745 77 Rural Development Insurance Fund 1.065 1.065 1.065 1.065 Foreign Agricultural Service: 1.065 249 382 33 International Debt Reduction .4 .5 .49 .53 .4 Department of Commerce: .4 .5 .49 .53 .4 Department of Commerce:	Rural Water and Waste Disposal Loans	-21	-21	-105	11,558	11,558	11,538
Distance Learning and Telemedicine Program -7 -28 -95 767 745 77 Rural Development Insurance Fund 1.065 1.065 1.01 Foreign Agricultural Service: 1.05 1.065 1.01 PL 480 Direct Loan Fund -3 -50 -52 429 382 33 International Debt Reduction -4 -5 -49 -53 -4 Department of Commerce: -4 -5 449 44 Department of Education: -1 -11 27 452 442 44 Department of Education: -1 1.11 27 452 442 44 Department of Education: -1 -1 1 85 1.65 1.66 Department of Education: (**) 3 3 - 1.66 1.65 1.66 <td>Rural Electrification and Telecommunications Fund</td> <td></td> <td>756</td> <td>-444</td> <td>49,142</td> <td>49,855</td> <td>49,898</td>	Rural Electrification and Telecommunications Fund		756	-444	49,142	49,855	49,898
Rural Development Insurance Fund 1,065 1,065 1,005 Foreign Agricultural Service:	Rural Telephone Bank						112
Foreign Agricultural Service: P.L. 480 Direct Loan Fund		-7	-28	-95			738
P.L. 480 Direct Loan Fund -3 -50 -52 429 382 33 International Debl Reduction -4 -5 -49 -53 -53 Department of Commerce: -4 -5 -49 -53 -53 National Oceanic and Atmospheric Administration: -1 -11 27 452 442 44 Department of Defense-Military Programs 17 -3 -1 1,665 1,665 1,665 Department of Education:					1,065	1,065	1,065
International Debt Reduction -4 -5 -49 -53 -4 Department of Commerce: National Oceanic and Atmospheric Administration: -							
Department of Commerce: National Oceanic and Atmospheric Administration: Fisheries Finance -1 -11 27 452 442 44 Department of DefenseMilitary Programs 17 -3 -1 1,685 1,665 1,665 Department of Education: (**) (**) 3 3		-3					379
National Oceanic and Atmospheric Administration: Value of the series Finance Value of the series of the			-4	-5	-49	-53	-53
Fisheries Finance -1 -11 27 452 442 44 Department of Defense–Military Programs 17 -3 -1 1,665 1,517 7 36 1,302 1,151,75 1,517,75 Teach Grant Loans 1,7881 21,374 24,327 1,303,673 65,673 65,517 65,673 65,673 65,517 1,970 1,97 1,975 1,975 1,975 1,975							
Department of DefenseMilitary Programs 17 -3 -1 1,685 1,665 1,615 Department of Education: Office of Postsecondary Education:	· ·						
Department of Education: Office of Postsecondary Education: Image: College Housing and Academic Facilities Loans Image: College Housing and Facilities Loans Image: College Housing Automa Facilities Loans Imag							442
Office of Postsecondary Education: Office of Postsecondary Education: College Housing and Academic Facilities Loans (**) (**) 3 3 Historically Black College and University Capital Financing Fund 5 7 36 1,302 1,304 1,304 Office of Student Financial Assistance: -<		17	-3	-1	1,685	1,665	1,682
College Housing and Academic Facilities Loans (**) (**) 3 3 Historically Black College and University Capital Financing Fund 5 7 36 1,302 1,304 1,304 Office of Student Financial Assistance: 5 7 36 1,302 1,304 1,31 Office of Student Financial Assistance: 5 7 36 1,302 1,133,872 1,151,75 Teach Grant Loans -2 1 7 584 586 56 Temporary Student Loan Purchase Authority -570 -2,232 -2,587 67,335 65,673 65,17 Department of Energy: - - -148 -148 2,117 1,970 1,970 Title 17 Innovative Technology Loans -148 -148 2,117 10,630 10,724 Department of Health and Human Services: 59 59 54 Consumer Operated and Oriented Plan 59 59 54 <	•						
Historically Black College and University Capital Financing Fund 5 7 36 1,302 1,304 1,304 Office of Student Financial Assistance: 5 7 36 1,302 1,304 1,304 Office of Student Financial Assistance: 24,327 1,130,378 1,133,872 1,151,77 Teach Grant Loans -2 1 7 584 586 56 Temporary Student Loan Purchase Authority -570 -2,232 -2,587 67,335 65,673 65,674 Department of Energy: -148 -148 2,117 1,970 1,970 Advanced Technology Vehicles Manufacturing Loans -148 -148 2,117 1,970 1,970 Title 17 Innovative Technology Loans 120 26 -130 10,724 10,630 10,724 Department of Health and Human Services: 59 59 59 Consumer Operated and Oriented Plan Program Contingency Fund 59 59	-		(11)	(***)	0	2	
Fund 5 7 36 1,302 1,304 1,303 Office of Student Financial Assistance: -			(**)	(^^)	3	3	3
Office of Student Financial Assistance: Instrument of Student Loans 17,881 21,374 24,327 1,130,378 1,133,872 1,151,74 Teach Grant Loans -2 1 7 584 586 581 Temporary Student Loan Purchase Authority -570 -2,232 -2,587 67,335 65,673 65,101 Department of Energy:		F	7	20	4 000	4 00 4	4 200
Federal Direct Student Loans 17,881 21,374 24,327 1,130,378 1,133,872 1,151,74 Teach Grant Loans -2 1 7 584 586 586 Temporary Student Loan Purchase Authority -570 -2,232 -2,587 67,335 65,673 665,073 Department of Energy: - </td <td></td> <td>5</td> <td>/</td> <td>30</td> <td>1,302</td> <td>1,304</td> <td>1,309</td>		5	/	30	1,302	1,304	1,309
Teach Grant Loans -2 1 7 584 586 586 Temporary Student Loan Purchase Authority -570 -2,232 -2,587 67,335 65,673 65,107 Department of Energy: - - - - - - - - - - - 67,335 65,673 65,107 01,97 069,107 <td></td> <td>47.004</td> <td>04.074</td> <td>04.007</td> <td>4 400 070</td> <td>4 400 070</td> <td>4 4 5 4 7 5 0</td>		47.004	04.074	04.007	4 400 070	4 400 070	4 4 5 4 7 5 0
Temporary Student Loan Purchase Authority -570 -2,232 -2,587 67,335 65,673 65,673 Department of Energy: Advanced Technology Vehicles Manufacturing Loans -148 -148 2,117 1,970 1,970 Title 17 Innovative Technology Loans 120 26 -130 10,724 10,630 10,724 Department of Health and Human Services: - - - - Consumer Operated and Oriented Plan -4 (**) 391 387 383 Consumer Operated and Oriented Plan Program Contingency Fund 59 59 59 Department of Homeland Security: 59 59 59 Disaster Assistance Loan Fund (**) 1 (**) -28 -27 -27 Department of Housing and Urban Development: 1 (**) -28 -27 -27			,				
Department of Energy:Advanced Technology Vehicles Manufacturing Loans148-1482,1171,9701,970Title 17 Innovative Technology Loans12026-13010,72410,63010,724Department of Health and Human Services:4(**)391387387Consumer Operated and Oriented Plan4(**)595949Department of Homeland Security:595949Disaster Assistance Loan Fund(**)1(**)-28-27-27Department of Housing and Urban Development:595949							584
Advanced Technology Vehicles Manufacturing Loans148-1482,1171,9701,970Title 17 Innovative Technology Loans12026-13010,72410,63010,724Department of Health and Human Services:		-570	-2,232	-2,587	07,335	05,073	05,103
Title 17 Innovative Technology Loans12026-13010,72410,63010,724Department of Health and Human Services:4(**)391387387Consumer Operated and Oriented Plan4(**)391387387Consumer Operated and Oriented Plan Program Contingency Fund595959Department of Homeland Security:1(**)-28-27-27Department of Housing and Urban Development:			440	140	0 4 4 7	4.070	4 070
Department of Health and Human Services:-4(**)39138738Consumer Operated and Oriented Plan4(**)39138738Consumer Operated and Oriented Plan Program Contingency Fund595959Department of Homeland Security:1(**)-28-27-27Department of Housing and Urban Development:1(**)-28-27-27							
Consumer Operated and Oriented Plan4(**)39138738Consumer Operated and Oriented Plan Program Contingency Fund595959Department of Homeland Security:Disaster Assistance Loan Fund(**)1(**)-28-27-27Department of Housing and Urban Development:		120	20	-130	10,724	10,630	10,750
Consumer Operated and Oriented Plan Program Contingency Fund595959Department of Homeland Security:Disaster Assistance Loan Fund(**)1(**)-28-27-27Department of Housing and Urban Development:				(**)	204	207	207
Department of Homeland Security: Disaster Assistance Loan Fund (**) 1 (**) -28 -27 -4 Department of Housing and Urban Development: <td< td=""><td></td><td></td><td></td><td></td><td></td><td></td><td>387 59</td></td<>							387 59
Disaster Assistance Loan Fund (**) 1 (**) -28 -27 -27 Department of Housing and Urban Development: -27 -27 -27 -27						59	55
Department of Housing and Urban Development:		(**)	1	(**)	20	77	-27
		()	1	()	-20	-21	-21
BUINUU FUURAUN	Housing Programs:						

Table 6. Schedule E-Net Activity, Guaranteed and Direct Loan Financing, January 2019 and Other Periods - Continued

[\$ millions]

Classification		Net Transactions notes net reductio asset accounts	A C			
		Fiscal Yea	ar to Date	Beginr	ning of	Close of
	This Month	This Year	Prior Year	This Year	This Month	This Month
Direct Loan Financing Activity: - Continued		·			·	
Emergency Homeowners' Relief Fund	(**)	(**)	(**)	-2	-2	
FHA-Mutual Mortgage Insurance Loans			(**)	(**)	(**)	(**)
FHA-General and Special Risk Fund	-2	118	134	1,764	1,883	1,882
Green Retrofit Program for Multifamily Housing Fund	(**)	(**)	(**)	10	10	10
Department of the Interior:						
Bureau of Reclamation				31	31	31
Bureau of Indian Affairs and Bureau of Indian Education	(**)	(**)	(**)	3	3	3
Assistance to American Samoa Loan Fund				8	8	8
Department of State:						
Administration of Foreign Affairs:						
Repatriation Loans	(**)	(**)	(**)	1	1	1
Department of Transportation:						
Federal Highway Administration:						
Transportation Infrastructure Finance and Innovation Fund	250	154	678	15,986	15,890	16,140
Tiger Tifia Loan Fund	-1	-1	-482	49	49	48
Federal Railroad Administration:						
Railroad Rehabilitation and Improvement Loan Fund	5	-7	-30	421	410	414
Department of the Treasury:						
Departmental Offices:						
Community Development Financial Institutions Fund	-1	126	74	783	910	909
GSE Mortgage-Backed Securities Purchase Program				4,613	4,613	4,613
Temporary Credit and Liquidity Program	-82	-223	-238	3,967	3,826	3,744
Troubled Asset Relief Program	-1	-15	-13	29	15	14
Small Business Lending Program	-4	-8	-24	187	183	179
Bureau of the Fiscal Service				(**)	(**)	(**
Department of Veterans Affairs:				()	()	X .
Veterans Benefits Administration:						
Veterans Housing Benefit Program Fund	-5	-14	-8	371	362	357
Native American Veteran Housing Fund	(**)	(**)	-1	66	66	66
Transitional Housing Loans	(**)	(**)	(**)	(**)	(**)	(**)
Vocational Rehabilitation Loan Fund	(**)	(**)	(**)	(**)	(**)	(**)
International Assistance Programs:	()	()	()	()	()	
International Security Assistance:						
Foreign Military Loan Program	-100	437	-100	2,153	2,690	2,590
Military Debt Reduction				34	34	34
Agency for International Development:				01	01	0
International Debt Reduction	18	-26	-27	-84	-128	-110
	10	-16		0.400	0.454	0.404
Overseas Private Investment Corporation International Monetary Programs			26	-278	-278	
Small Business Administration:				-270	-210	-270
Business Loan Fund	-3	-5	-8	170	169	166
Disaster Loan Fund	-3	-5 376	-0 808	7,764	8,063	
Independent Agencies:	11	370	000	7,704	0,003	0,140
Export-Import Bank of the United States	18	-1,331	-894	17,082	15,733	15,751
	18	-1,331	-094	17,082	10,733	15,751
Federal Communications Commission:		/**\	/**\	/**\	/**\	/**
Spectrum Auction Loan Fund	47.474	(**)	(**)	(**)	(**)	
Net Activity, Direct Loan Financing	17,474	19,132	20,764	1,372,059	1,373,717	1,391,191

Note: Details may not add to totals due to rounding.

Note: Federal credit programs provide benefits to the public in the form of direct loans and loan guarantees. This table reflects cash transactions and balances of the nonbudgetary financing fund accounts that result from the disbursement of loans, collection of fees, repayment of principal, sale of collateral, interest, and subsidy received from the credit program accounts at

net present value in accordance with the Credit Reform Act of 1990. Unreimbursed costs such as administrative expenses and subsidy payments are reported on a cash basis and included within each program's budgetary totals in Table 5. ... No Transactions

(**) Less than absolute value of \$500,000

This Page Intentionally Left Blank

Table 7. Receipts and Outlays of the U.S. Government by Month, Fiscal Year 2019 [\$ millions]

				[ð	millions	1								
Classification	Oct.	Nov.	Dec.	Jan.	Feb.	March	April	Мау	June	July	Aug.	Sept.	Fiscal Year to Date	Com- parable Period Prior F.Y.
Pagainta:	· · · · · · ·	Į				1	1	ļ	1	<u>I</u>	1	Į	· · · · ·	Į
Receipts: Individual Income Taxes	100 066	02 271	150 557	107 126									569.93 ⁻	1 600 706
Corporation Income Taxes	128,866 8,000	,	150,557 46,755	6,754									59,863	, -
Social Insurance and Retirement Receipts:	8,000	-1,040	40,755	0,754									39,000	5 75,555
Employment and General Retirement	83,255	89,824	93 928	111,769									378,776	358,881
Unemployment Insurance	2,941	2,650	292										8,922	
Other Retirement	357	446	424	256									1,483	
Excise Taxes	14,715	7,535	7,179	6,776									36,204	,
Estate and Gift Taxes	1,954	1,405	1,675	1,092									6,126	
Customs Duties	5,551	6,285	5,992	6,628									24,45	
Miscellaneous Receipts	7,053	6,091	5,783	6,530									25,458	3 32,637
TotalReceipts This Year	252,692	205,961	312,584	339,980									1,111,21	7
(On-Budget)	190,915	139,336	242,999	253,837									827,087	7
(Off-Budget)		66,625		· ·									284,130	
		-	-											
TotalReceipts Prior Year		208,374		· · ·										. 1,130,550
(On-Budget)	175,308	143,890	263,995	278,535										. 861,728
(Off-Budget)	60,033	64,484	61,801	82,503										. 268,821
Outlays:														
Legislative Branch	444	372	461	419									1,697	7 1,669
Judicial Branch	672	777	628	512									2,590	2,612
Department of Agriculture:														
Commodity Credit Corporation	5,410	3,697	5,930	1,016									16,053	3 14,278
Foreign Agricultural Service	339	85	109	22									555	5 568
Other	12,562	13,321	9,207	12,084									47,174	4 48,792
Department of Commerce	660	2,110	1,013	432									4,215	5 2,438
Department of DefenseMilitary Programs:														
Military Personnel	26,063	15,849	11,052	7,108									60,07	1 52,653
Operation and Maintenance	20,019	22,206	21,542	21,386									85,152	2 79,848
International Reconstruction and Other														
Assistance	6												6	6 (**)
Procurement	7,788	10,700	10,199	9,814									38,50	1 36,182
Research, Development, Test, and Evaluation	7,068		7,610	7,092									28,253	
Military Construction	806		631	493									2,466	
Family Housing	76		77	99									350	
Revolving and Management Funds	1,210		398	1,137									4,263	
Other	351	-295	-63	-301									-308	
Total Department of DefenseMilitary Programs	63,386		51,445										218,75	
Department of Education	5,097	5,630	6,256	9,708									26,69	,
Department of Energy	2,919	1,808	1,895	2,566									9,188	8,292
Department of Health and Human Services:														
National Institutes of Health	2,629	3,660	2,746	2,854									11,889	9 11,031
Centers for Medicare and Medicaid Services:	04.00	00 505	00.445	00.00									100.01	404.005
Grants to States for Medicaid	31,891			32,884									128,813	,
Federal Hospital Insurance Trust Fund	25,734	34,295	16,821	26,612									103,46	1 91,114
Federal Supplementary Medical Insurance	26 550	EQ 400	17 000	25 544									140.00	= 101.000
Trust Fund Other		,		,									142,06	
Other Administration for Children and Families	30,669 4,264		30,357 4,594										124,989	
Administration for Children and Families Other		4,820		4,555 -42,027									-144,339	
Department of Homeland Security	-34,561		6,527	-42,027									-144,338	,
Department of Housing and Urban Development	3,782		3,954	3,797									15,197	
Department of the Interior	2,130		1,063	725									4,396	
Department of Justice	1,612		3,947										11,30	
Department of Labor:	.,012	0,270	2,517	_, 102									. 1,00	,
Unemployment Trust Fund	2,415	2,217	2,642	3,642									10,916	6 11,303
Other	-4,582		1,404	1,341									-768	
Department of State	3,000		2,038										9,973	
Department of Transportation:	.,	.,	,	, 2 50									2,214	-,
Highway Trust Fund	3,967	3,833	3,060	2,625									13,486	6 13,115
Other	2,433		3,293										10,11	
Department of the Treasury:														
Interest on Treasury Debt Securities (Gross)	31,648	35,371	97,203	27,811									192,032	2 174,068

Table 7. Receipts and Outlays of the U.S. Government by Month, Fiscal Year 2019 - Continued [\$ millions]

				۲۹	millions	1	1					1	1	
Classification	Oct.	Nov.	Dec.	Jan.	Feb.	March	April	Мау	June	July	Aug.	Sept.	Fiscal Year to Date	Com- parable Period Prior F.Y.
Outlays: - Continued	• •		+			+	•	•	•	•	-	1		•
Other	6,097	6,791	258	5,229									18,375	5 19,719
Department of Veterans Affairs:	0,097	0,791	230	5,229									10,57	19,719
Compensation and Pensions	7,943	15,280	8,161	575									31,960) 22,466
National Service Life	65		59										220	
Other	8,832		7,842										34,914	
Corps of Engineers	641	771	264	593									2,269	
Other Defense Civil Programs	4,747		5,406	1,747									21,615	
Environmental Protection Agency	730	761	808	622									2,922	3,097
Executive Office of the President	32	45	33	9									119) 132
General Services Administration	47	139	-307	656									535	5 -143
International Assistance Programs:														
International Security Assistance	1,781	1,073	1,302	485									4,641	3,363
Multilateral Assistance	304	-6	4	3									305	5 306
Agency for International Development	827	656		583									2,677	
Other	-803		,	-239									-3,293	
National Aeronautics and Space Administration	1,787		1,992										6,364	
National Science Foundation	632			461									2,196	
Office of Personnel Management	9,161	8,108	7,746	9,378									34,393	
Small Business Administration	100	111	131	90									431	586
Social Security Administration:														
Federal Old-Age and Survivors Insurance Trust	74 770	74 504	74 055	74 440									000.000	070 700
Fund (Off-Budget)	/1,//0	71,591	71,855	74,118									289,336	6 272,702
Federal Disability Insurance Trust Fund	10 175	11 024	10.040	10.000									10 517	7 40.000
(Off-Budget) Other	12,175 4,707			12,366 283									48,517 18,958	
Independent Agencies:	4,707	9,115	4,000	203									10,950	14,440
Deposit Insurance Fund	-48	-90	-2,609	60									-2,687	′ -5,104
FSLIC Resolution Fund	-2		,										-7	
Postal Service:		_		_										-
Off-Budget:														
Public Enterprise Funds	343	267	-139	-585									-115	5 -275
Other	3	46	10										58	8 81
Tennessee Valley Authority	14	146	-58	-188									-86	6 -113
Other	3,047	4,423	2,609	3,608									13,686	9,026
Undistributed Offsetting Receipts:														
Employer Share, Employee Retirement	-21,629												-39,875	
Interest Received by Trust Funds	1,329	-2,538	-61,702	-130									-63,042	-63,315
Rents and Royalties on the Outer Continental														4 07 4
Shelf Lands	-1,848		-389	-448									-2,364	
Other	(**)	(**)											(**)) (**)
Totals This Year:	252 402	440.964	226 422	224 207									1,421,467	,
Total Outlays		410,864												
(On-Budget)		328,697											1,148,449	
(Off-Budget)		82,166		75,203									273,018	
Total-Surplus (+) or Deficit (-)	-100,491	-204,903	-13,539	8,683									-310,250)
(On-Budget)	-88,207	-189,361	-41,537	-2,257									-321,362	
(Off-Budget)	-12,284	-15,541	27,997	10,940									11,112	
Total Borrowing from the Public	80,897	200,137	58,595	103									339,732	2 126,080
Total-Outlays Prior Year	298,555	346,922	348,989	311,801										. 1,306,266
(On-Budget)	229,104	270,084	311,314	241,614										. 1,052,116
(Off-Budget)	69,451	76,838	37,676	70,186										. 254,150
Total-Surplus (+) or Deficit (-) Prior Year		-138,547												
(On-Budget)		-126,194												400.000
(Off-Budget)	-9,418	-12,354	24,120	12,317										. 14,671

Note: Details may not add to totals due to rounding.

(**) Less than absolute value of \$500,000

... No Transactions

Table 8. Trust Fund Impact on Budget Results and Investment Holdings as of January 31, 2019

[\$	mil	lions]
-----	-----	--------

Classification		This Month		Fis	cal Year to D	ate	Securities Held as Investments Current Fiscal Year			
	_		_	_		_	Beginr	ing of	Close of	
	Receipts	Outlays	Excess	Receipts	Outlays	Excess	This Year	This Month	This Month	
Trust Receipts, Outlays, and Investments Held:										
Airport and Airway	1,212	1,252	-40	4,506	4,852	-347	14,212	15,117	14,817	
Black Lung Disability	30	21	9	109	74	35				
Federal Disability Insurance	14,166	12,366	1,800	54,233	48,517	5,716	93,401	97,201	99,035	
Federal Employees Life and Health		384	-384		-9	9	73,986	74,418	74,036	
Federal Employees Retirement	2,178	7,728	-5,550	25,014	29,650	-4,637	943,409	944,277	938,767	
Federal Hospital Insurance	31,414	26,715	4,699	105,789	103,951	1,838	202,805	200,116	205,557	
Federal Old-Age and Survivors Insurance	82,673	74,118	8,554	294,675	289,336	5,340	2,801,254	2,797,974	2,806,515	
Federal Supplementary Medical Insurance	38,940	35,511	3,428	148,291	142,065	6,226	98,197	104,159	107,463	
Hazardous Substance Superfund	15	35	-19	299	337	-38	4,918	4,822	4,786	
Highways	3,399	3,454	-55	12,427	16,778	-4,351	41,212	37,649	37,807	
Military Advances	2,932	2,606	326	14,868	11,201	3,667				
Military Retirement	1,802	427	1,376	105,029	19,951	85,077	743,421	827,636	829,128	
Railroad Retirement	-34	1,384	-1,418	898	4,962	-4,064	2,619	2,314	2,553	
Unemployment	3,043	3,653	-610	9,847	10,954	-1,107	72,576	72,164	70,038	
Veterans Life Insurance	10	78	-68	70	259	-189	4,503	4,380	4,312	
All Other Trust	714	634	80	2,506	2,157	349	35,950	36,987	36,936	
Total Trust Fund Receipts and Outlays and Investments										
Held from Table 6-D	182,494	170,364	12,130	778,563	685,037	93,526	5,132,462	5,219,213	5,231,750	
Less: Interfund Transactions	62,262	62,262		371,139	371,139					
Trust Fund Receipts and Outlays on the Basis of										
Tables 4 & 5	120,231	108,101	12,130	407,423	313,898	93,526				
Total Federal Fund Receipts and Outlays	219,814	223,261	-3,447	704,077	1,107,854	-403,776				
Less: Interfund Transactions	65	65		284	284					
Federal Fund Receipts and Outlays on the Basis of										
Table 4 & 5	219,749	223,196	-3,447	703,793	1,107,569	-403,776				
Net Budget Receipts & Outlays	339,980	331,297	8,683	1,111,217	1,421,467	-310,250				

Note: Details may not add to totals due to rounding.

Note: Interfund receipts and outlays are transactions between Federal funds and trust funds such as Federal payments and contributions, and interest and profits on investments in Federal securities. They have no net effect on overall budget

receipts and outlays since the receipt side of such transactions is offset against budget outlays. In this table, Interfund receipts are shown as an adjustment to arrive at total receipts and outlays of trust funds respectively. ... No Transactions

Table 9. Summary of Receipts by Source, and Outlays by Function of the U.S. Government, January 2019 and Other Periods

[\$ mi	illions]	

Classification	This Month	Fiscal Year to Date	Comparable Period Prior Fiscal Year
Receipts			
Individual Income Taxes	197,136	569,931	602,726
Corporation Income Taxes	6,754	59,863	75,533
Social Insurance and Retirement Receipts:			
Employment and General Retirement	111,769	378,776	358,881
Unemployment Insurance	3,038	8,922	11,364
Other Retirement	256	1,483	1,486
Excise Taxes	6,776	36,204	27,738
Estate and Gift Taxes	1,092	6,126	7,550
Customs Duties	6,628	24,455	12,634
Miscellaneous Receipts	6,530	25,458	32,637
Total	339,980	1,111,217	1,130,550
let Outlays			
National Defense	52,467	240,612	216,818
International Affairs	2,525	14,603	15,562
General Science, Space, and Technology	1,806	10,320	10,475
Energy	152	-246	643
Natural Resources and Environment	2,180	11,480	14,314
Agriculture	2,159	25,228	22,556
Commerce and Housing Credit	286	-4,155	-6,277
Transportation	4,908	28,755	29,240
Community and Regional Development	2,039	10,621	20,882
Education, Training, Employment, and Social Services	11,836	36,039	32,443
Health	43,995	177,889	165,045
Medicare	51,476	204,820	175,997
Income Security	31,724	146,211	136,197
Social Security	86,483	337,842	321,082
Veterans Benefits and Services	8,508	67,138	54,457
Administration of Justice	4,121	22,222	21,154
General Government	1,450	5,476	6,401
Net Interest	29,263	128,849	109,297
Undistributed Offsetting Receipts	-6,080	-42,239	-40,019
Total	331,297	1,421,467	1,306,266

Note: Details may not add to totals due to rounding.

Explanatory Notes

1. Flow of Data into Monthly Treasury Statement

The Monthly Treasury Statement (MTS) is assembled from data in the central accounting system. The major sources of data include monthly accounting reports by Federal entities and disbursing officers, and daily reports from the Federal Reserve banks. These reports detail accounting transactions affecting receipts and outlays of the Federal Government and off-budget Federal entities, and their related effect on the assets and liabilities of the U.S. Government. Information is presented in the MTS on a modified cash basis.

2. Notes on Receipts

Receipts included in the report are classified into the following major categories: (1) budget receipts and (2) offsetting collections (also called applicable receipts). Budget receipts are collections from the public that result from the exercise of the Government's sovereign or governmental powers, excluding receipts offset against outlays. These collections, also called governmental receipts, consist mainly of tax receipts (including social insurance taxes), receipts from court fines, certain licenses, and deposits of earnings by the Federal Reserve System. Refunds of receipts are treated as deductions from gross receipts.

Offsetting collections are from other Government accounts or the public that are of a business-type or market-oriented nature. They are classified into two major categories: (1) offsetting collections credited to appropriations or fund accounts, and (2) offsetting receipts (i.e., amounts deposited in receipt accounts). Collections credited to appropriation or fund accounts normally can be used without appropriation action by Congress. These occur in two instances: (1) when authorized by law, amounts collected for materials or services are treated as reimbursements to appropriations and (2) in the three types of revolving funds (public enterprise, intra governmental, and trust); collections are netted against spending, and outlays are reported as the net amount.

Offsetting receipts in receipt accounts cannot be used without being appropriated. They are subdivided into two categories: (1) proprietary receipts - these collections are from the public and they are offset against outlays by agency and by function, and (2) intra governmental funds - these are payments into receipt accounts from Governmental appropriation or fund accounts. The transactions may be intrabudgetary when the payment and receipt both occur within the budget or from receipts from off-budget Federal entities in those cases where payment is made by a Federal entity whose budget authority and outlays are excluded from the budget totals.

Intrabudgetary transactions are subdivided into three categories: (1) interfund transactions, where the payments are from one fund group (either Federal funds or trust funds) to a receipt account in the other fund group; (2) Federal intrafund transactions, where the payments and receipts both occur within the Federal fund group; and (3) trust intrafund transactions, where the payments and receipts both occur within the trust fund group.

Offsetting receipts are generally deducted from budget authority and outlays by function, by subfunction, or by agency. There are four types of receipts, however, that are deducted from budget totals as undistributed offsetting receipts. They are: (1) agencies' payments (including payments by off-budget Federal entities) as employers into employees retirement funds, (2) interest received by trust funds, (3) rents and royalties on the Outer Continental Shelf lands, and (4) other interest (i.e., interest collected on Outer Continental Shelf money in deposit funds when such money is transferred into the budget).

3. Notes on Outlays

Outlays are generally accounted for on the basis of checks issued, electronic funds transferred, or cash payments made. Certain outlays do not require issuance of cash or checks. An example is charges made against appropriations for that part of employees' salaries withheld for taxes or savings bond allotments - these are counted as payments to the employee and credits for whatever purpose the money was withheld. Outlays are stated net of offsetting collections (including receipts of revolving and management funds) and of refunds. Interest on the public debt (public issues) is recognized on the accrual basis. Federal credit programs subject to the Federal Credit Reform Act of 1990 use the cash basis of accounting and are divided into two components. The portion of the credit activities that involve a cost to the Government (mainly subsidies) is included within the budget program accounts. The remaining portion of the credit activities are in non-budget financing accounts. Outlays of off-budget Federal entities are excluded by law from budget totals. However, they are shown separately and combined with the onbudget outlays to display total Federal outlays.

4. Processing

The data on payments and collections are reported by account symbol into the central accounting system. In turn, the data are extracted from this system for use in the preparation of the *MTS*.

There are two major checks which are conducted to assure consistency of the data reported:

1. Verification of payment data. The monthly payment activity reported by Federal entities on the Statements of Transactions is compared to the payment activity of Federal entities as reported by disbursing officers.

2. Verification of collection data. Reported collections appearing on Statements of Transactions are compared to deposits as reported by Federal Reserve Banks.

5. Other Sources of Information About Federal Government Financial Activities

- A Glossary of Terms Used in the Federal Budget Process, 2005 (Available from the U.S. Government Accountability Office, at calling 202-512-6000. This glossary provides a basic reference document of standardized definitions of terms used by the Federal Government in the budget making process).
- Daily Treasury Statement (Available on the internet at http://www.fms.treas.gov/dts/). The Daily Treasury Statement is published each working day of the Federal Government and provides data on the cash and debt operations of the Treasury.
- Monthly Statement of the Public Debt of the United States (Available on the internet at http://www.treasurydirect.gov/govt/reports/pd/ mspd/mspd.htm). This publication provides detailed information concerning the public debt.
- Treasury Bulletin (Available from GPO, Washington, D.C. 20401 on a subscription or single copy and on the internet at http://www.fiscal.treasury.gov/fsreports/rpt/treasBulletin/treasBulle tin_home.htm). Quarterly, contains a mix of narrative, tables, and charts on Treasury issues, Federal financial operations, international statistics, and special reports.
- Budget of the United States Government, Fiscal Year 20_ (Available from GPO, Washington, D.C. 20401 on a subscription basis only and on the internet at http://www.access.gpo.gov/usbudget). This publication is a single volume which provides budget information and contains:

- Appendix, The Budget of the United States Government, FY 20___

- The United States Budget in Brief, FY 20 ____
- Analytical Perspectives
- Historical Tables
- Combined Statement of Receipts, Outlays, and Balances of the United States Government (Available from Bureau of the Fiscal Service, U.S. Department of Treasury, Washington, D.C. 20227 and on the internet at http://www.fiscal.treasury.gov/fsreports/rpt/combStmt/combStmt_home.htm). This report includes budgetary results at the summary level and presents individual receipt and appropriation accounts at the detail level.

Scheduled Release

The release date for the February 2019

Statement will be 2:00 p.m. EST March 22, 2019.

Internet service subscribers can access the current issue of the Monthly Treasury Statement through the Bureau of the Fiscal Service's website:

http://www.fiscal.treasury.gov/fsreports/rpt/mthTreasStmt/mthTreasStmt_home.htm