

Monthly Treasury Statement

of Receipts and Outlays of the United States Government

For Fiscal Year 2017 Through May 31, 2017, and Other Periods

Highlight

The budget estimates provided in Tables 2 and 3 are based on the FY 2018 Budget, which was released by the Office of Management and Budget on May 23, 2017.

Receipts, Outlays, and Surplus/Deficit for May 2017



Cumulative Receipts, Outlays, and Surplus/Deficit through Fiscal Year 2017 Receipts by Source: Outlays by Function:



Compiled and Published by Department of the Treasury Bureau of the Fiscal Service

	C	on	tents	
Summary	Page	2	Receipts/Outlays by Month	Page 31
Receipts	Page	6	Federal Trust Funds/Securities	Page 33
Outlays	Page	7	Receipts by Source/Outlays by Function	Page 34
Means of Financing	Page	21	Explanatory Notes	Page 35

Introduction

The Monthly Treasury Statement of Receipts and Outlays of the United States Government (MTS) is prepared by the Bureau of the Fiscal Service, Department of the Treasury and, after approval by the Fiscal Assistant Secretary of the Treasury, is normally released on the 8th workday of the month following the reporting month. The publication is based on data provided by Federal entities, disbursing officers, and Federal Reserve banks.

AUDIENCE

The *MTS* is published to meet the needs of those responsible for or interested in the cash position of the Treasury, those who are responsible or interested in the Government's budget results; and individuals and businesses whose operations depend upon or are related to the Government's financial operations.

DISCLOSURE STATEMENT

This statement summarizes the financial activities of the Federal Government and off-budget Federal entities conducted in accordance with the Budget of the U.S. Government, i.e., receipts and outlays of funds, the surplus or deficit, and the means of financing the deficit or disposing of the surplus. Information is presented on a modified cash basis; receipts are accounted for on the basis of collections; refunds of receipts are treated as deductions from gross receipts; revolving and management fund receipts, reimbursements and refunds of monies previously expended are treated as deductions from gross outlays; and interest on the public debt (public issues) is recognized on the accrual basis. Major information sources include accounting data reported by Federal entities, disbursing officers, and Federal Reserve banks.

TRIAD OF PUBLICATIONS

The *MTS* is part of a triad of Treasury financial reports. The *Daily Treasury Statement* is published each working day of the Federal Government. It provides data on the cash and debt operations of the Treasury based upon reporting of the Treasury account balances by Federal Reserve banks. The *MTS* is a report of Government receipts and outlays, based on agency reporting. The *Combined Statement of Receipts, Outlays, and Balances of the United States Government* is the official publication of the detailed receipts and outlays of the Government. It is published annually in accordance with legislative mandates given to the Secretary of the Treasury.

DATA SOURCES AND INFORMATION

The Explanatory Notes section of this publication provides information concerning the flow of data into the *MTS* and sources of information relevant to the *MTS*.

Table 1. Summary of Receipts, Outlays, and the Deficit/Surplus of the U.S. Government, Fiscal Years 2016 and 2017, by Month

	[\$ millions]	-	
Period	Receipts	Outlays	Deficit/Surplus (-)
FY 2016			
October	211,046	347,604	136,558
November	204,968	267,837	62,869
December	349,631	364,075	14,444
January	313,579	258,416	-55,163
February	169,147	361,757	192,610
March	227,848	335,891	108,043
April	438,432	331,977	-106,455
Мау	224,604	277,111	52,507
June	329,572	323,320	-6,252
July	209,998	322,817	112,819
August	231,327	338,438	107,112
September	356,623	323,178	-33,445
Year-to-Date	3,266,774	3,852,420	585,646
Y 2017			
October	221,692	267,523	45,831
November	199,875	336,544	136,669
December	319,204	346,540	27,336
January	344,069	292,812	-51,257
February	171,713	363,757	192,044
March	216,584	392,816	176,232
April	455,605	273,177	-182,428
Мау	240,418	328,844	88,426
Year-to-Date	2,169,160	2,602,013	432,853

Note: Details may not add to totals due to rounding.

Table 2. Summary of Budget and Off-Budget Results and Financing of the U.S. Government, May 2017 and Other Periods

[\$	mil	lions	5]
-----	-----	-------	----

Classification	This Month	Current Fiscal Year to Date	Budget Estimates Full Fiscal Year ¹	Comparable Prior Period Year to Date (2016)	Budget Estimates Next Fiscal Year (2018) ¹
Total On-Budget and Off-Budget Results:					
Total Receipts	240,418	2,169,160	3,459,708	2,139,254	3,654,292
On-Budget Receipts	171,413	1,606,591	2,602,295	1,608,207	2,762,138
Off-Budget Receipts	69,005	562,569	857,413	531,047	892,154
Total Outlays	328,844	2,602,013	4,062,223	2,544,667	4,094,450
On-Budget Outlays	253,114	2,064,502	3,246,744	2,021,473	3,227,792
Off-Budget Outlays	75,730	537,511	815,479	523,195	866,658
Total Surplus (+) or Deficit (-)	-88,426	-432,853	-602,515	-405,413	-440,158
On-Budget Surplus (+) or Deficit (-)	-81,701	-457,911	-644,449	-413,266	-465,654
Off-Budget Surplus (+) or Deficit (-)	-6,725	+25,058	+41,934	+7,853	+25,496
Total On-Budget and Off-Budget Financing	88,426	432,853	602,515	405,413	440,158
Means of Financing:					
Borrowing from the Public	5,134	120,066	656,090	764,724	529,231
Reduction of Operating Cash, Increase (-)	82,754	163,481	3,312	-99,700	
By Other Means	538	149,307	-56,887	-259,610	-89,073

1 These estimates are based on the FY 2018 Budget, released by the Office of Management and Budget on May 23, 2017.

Oct FY 2016

Nov

Dec

Jan

Feb

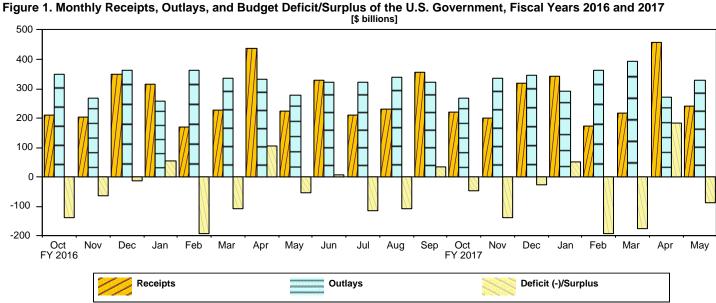
Mar

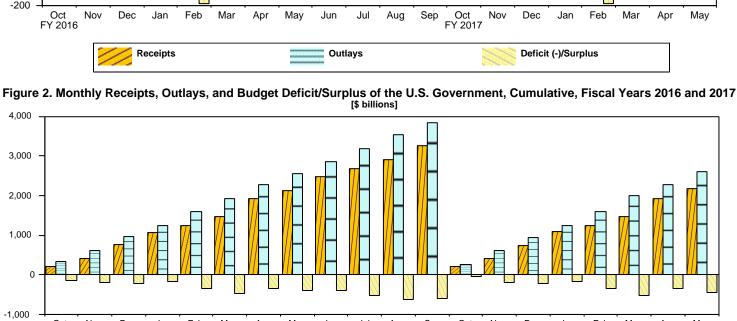
Apr

May

Jun

Note: Details may not add to totals due to rounding. ... No Transactions





FYTD Receipts FYTD Outlays Deficit (-)/Surplus

Aug

Jul

Sep

Oct FY 2017

Nov

Dec

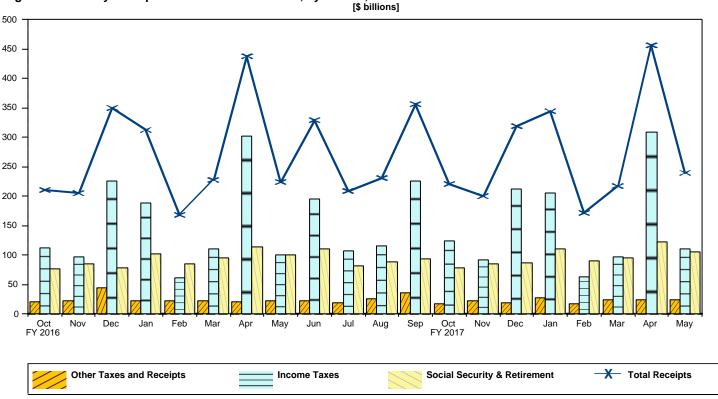
Jan

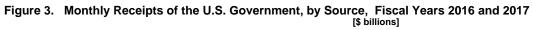
Feb

Mar

Apr

May







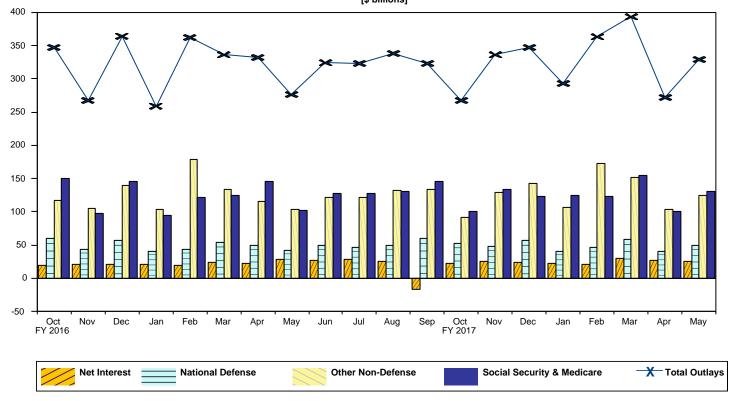


Table 3. Summary of Receipts and Outlays of the U.S. Government, May 2017 and Other Periods [\$ millions]

	[\$ millions]					
Classification	This Month	Current Fiscal Year to Date	Comparable Prior Period Year to Date	Budget Estimates Full Fiscal Year ¹		
Budget Receipts						
Individual Income Taxes	103,981	1,048,691	1,037,796	1,659,940		
Corporation Income Taxes	5,935	165,890	162,116	323,614		
Social Insurance and Retirement Receipts:						
Employment and General Retirement (Off-Budget)	69,005	562,569	531,047	857,413		
Employment and General Retirement (On-Budget)	19,664	174,627	166,023	263,740		
Unemployment Insurance	17,431	36,948	39,491	49,341		
Other Retirement	325	2,729	2,547	4,186		
Excise Taxes	8,123	49,968	52,044	86,981		
Estate and Gift Taxes	2,015	16,504	14,864	23,139		
Customs Duties	2,421	22,367	22,899	33,943		
Miscellaneous Receipts	11,516	88,867	110,426	157,411		
Total Receipts	240,418	2,169,160	2,139,254	3,459,708		
-						
(On-Budget)	171,413	1,606,591	1,608,207	2,602,295		
(Off-Budget)	69,005	562,569	531,047	857,413		
Budget Outlays	249	2.007	0.070	E 4E2		
Legislative Branch	348	2,997	2,870	5,153		
Judicial Branch	579	4,905	4,877	8,099		
Department of Agriculture	9,920	99,797	100,212	132,967		
Department of Commerce	739	7,077	5,992	10,742		
Department of DefenseMilitary Programs	46,434	369,865	370,998	573,009		
Department of Education	4,873	44,515	47,361	111,781		
Department of Energy	1,687	16,522	16,878	26,986		
Department of Health and Human Services	93,501	709,989	705,462	1,130,733		
Department of Homeland Security	3,060	31,368	28,381	51,394		
Department of Housing and Urban Development	3,058	25,055	16,875	56,816		
Department of the Interior	954	6,782	7,546	13,471		
Department of Justice	3,912	20,468	18,729	38,244		
Department of Labor	3,982	28,613	27,840	45,084		
Department of State	2,094	17,436	16,160	30,101		
Department of Transportation	6,225	47,059	45,939	79,397		
Department of the Treasury						
Interest on Treasury Debt Securities (Gross)	27,813	285,202	250,119	474,506		
Other	8,078	109,075	115,422	92,509		
Department of Veterans Affairs	14,798	107,809	110,326	174,354		
Corps of Engineers	486	4,483	4,003	6,921		
Other Defense Civil Programs	5,189	33,934	41,100	58,011		
Environmental Protection Agency	569	5,554	5,947	8,597		
Executive Office of the President	33	279	257	427		
General Services Administration	132	-370	-559	-243		
International Assistance Programs	905	14,814	12,627	26,307		
National Aeronautics and Space Administration	1,689	12,406	12,331	19,131		
National Science Foundation	517	4,413	4,192	7,025		
Office of Personnel Management	8,361	64,435	61,016	93,615		
Small Business Administration	77	647	-805	415		
Social Security Administration	83,638	656,462	642,809	1,008,859		
Independent Agencies	3,395	10,896	11,084	26,183		
Surface Transportation Board	2	18	18	20,100		
Allowances				-3,557		
Undistributed Offsetting Receipts:				-0,007		
Interest	-1,989	-78,052	-71,948	-149,941		
Other	-6,217	-78,052 -62,440	-69,391	-93,395		
Total Outlays	328,844	2,602,013	2,544,667	4,062,223		
· ·						
(On-Budget)	253,114	2,064,502	2,021,473	3,246,744		
(Off-Budget)	75,730	537,511	523,195	815,479		
Surplus (+) or Deficit (-)	-88,426	-432,853	-405,413	-602,515		
(On-Budget)	-81,701	-457,911	-413,266	-644,449		
(Off-Budget)	-6,725	+25,058	+7,853	+41,934		

1 These estimates are based on the FY 2018 Budget, released by the Office of Management and Budget on May 23, 2017.

Note: Details may not add to totals due to rounding.

... No Transactions

Table 4. Receipts of the U.S. Government, May 2017 and Other Periods

	ļ	This Month		Current	Fiscal Year	to Date	Prior Fiscal Year to Date		
Classification	Gross Receipts	Refunds (Deduct)	Receipts	Gross Receipts	Refunds (Deduct)	Receipts	Gross Receipts	Refunds (Deduct)	Receipts
Individual Income Taxes									
Withheld	108,470			905,998			870,957		
Presidential Election Campaign Fund	2			24			26		
Other	14,930			384,218			397,943		
Total Individual Income Taxes	123,403	19,422	103,981	1,290,241	241,550	1,048,691	1,268,926	231,130	1,037,79
Corporation Income Taxes	11,920	5,984	5,935	196,863	30,973	165,890	198,282	36,166	162,11
Social Insurance and Retirement Receipts:									
Employment and General Retirement:									
Federal Old-Age and Survivors Insurance Trust Fund:									
Federal Insurance Contributions Act Taxes	55,060		55,060	430,164		430,164	415,625		415,62
Self-Employment Contributions Act Taxes	756		756	24,977		24,977	24,678		24,67
Adjustments Attributable to Prior Years-FICA				1,981		1,981	461		46
Adjustments Attrbutable to Prior Years-SECA				-2,084		-2,084	-1,269		-1,26
Total Federal Old-Age and Survivors Insurance Trust Fund	55,816		55,816	455,039		455,039	439,495		439,49
Federal Disability Insurance Trust Fund:									
Federal Insurance Contributions Act Taxes	13,010		13,010	101,644		101,644	87,236		87,23
Self-Employment Contributions Act Taxes	179		179	5,903		5,903	4,455		4,45
Adjustments Attributable to Prior Years-FICA				337		337	78		7
Adjustments Attributable to Prior Years-SECA				-354		-354	-217		-21
Total Federal Disability Insurance Trust Fund	13,189		13,189	107,530		107,530	91,552		91,55
Federal Hospital Insurance Trust Fund:									
Federal Insurance Contributions Act Taxes	18,774		18,774	159,448		159,448	151,420		151,42
Self-Employment Contributions Act Taxes	354		354	11,980		11,980	11,111		11,11
Adjustments Attributable to Prior Years-FICA				221		221	504		50
Adjustments Attributable to Prior Years-SECA				-1,040		-1,040	-1,023		-1,02
Total Federal Hospital Insurance Trust Fund	19,128		19,128	170,610		170,610	162,012		162,01
Railroad Retirement:		:			:				
Rail Pension and Supplemental Annuity	294	1	294	2,086	1	2,085	2,066	2	2,06
Social Security Equivalent Account	243	(**)	243	1,933	1	1,932	1,949	2	1,94
Total Employment and General Retirement	88,670	1	88,669	737,197	2	737,196	697,075	4	697,07
Unemployment Insurance:			,			,			,
Deposits by States	14,892		14,892	29,654		29,654	32,018		32,01
Federal Unemployment Taxes	2,545		2,534	7,297		7,200	7,451	65	7,38
Railroad Unemployment Taxes	6		_,6			93	87		8
Total Unemployment Insurance	17,443	11	17,431	37,045		36,948	39,556		39,49
Other Retirement:			,			,	· · · · ·		,
Federal Employees' RetirementEmployee Share	322		322	2,706		2,706	2,531		2,53
Non-Federal Employees Retirement	3		3			23	16		2,00
Total Other Retirement	325		325	2,729		2,729	2,547		2,54
Total Social Insurance and Retirement Receipts	106,439	12	106,426	776,971	99	776,872	739,178	69	739,10
-	100,439	12	100,420	110,911	33	110,012	739,170	03	739,10
Excise Taxes:	2 4 2 0	1 100	4 000	20.205	2 007	10 200	20.077	2.046	17.00
Miscellaneous Excise Taxes	3,129	-1,133	4,262			16,308	20,977	3,046	17,93
Airport and Airway Trust Fund	1,175			8,776			8,776		8,76
Highway Trust Fund Black Lung Disability Trust Fund	2,714		2,671	24,867		24,625	25,040		25,04
Total Excise Taxes	19 7,037	-1,087	19 8,123	269 54,218		269 49,968	307 55,100	3,055	30 52,04
Estate and Gift Taxes	2,082	68	2,015	17,098		16,504	15,484	619	14,86
Customs Duties	2,616	195	2,421	23,501	1,134	22,367	24,102	1,203	22,89
Miscellaneous Receipts:									
Deposit of Earnings, Federal Reserve System	8,350		8,350	56,504		56,504	82,853		82,85
Universal Service Fund	724		724	6,175		6,175	6,579		6,57
All Other	2,444	2	2,442	26,219	31	26,188	21,034	41	20,99
Total Miscellaneous Receipts	11,518	2	11,516	88,898	31	88,867	110,467	41	110,42
	005.044	24 506	240,418	2,447,789	278,629	2,169,160	2,411,537	272,283	2,139,25
Total Receipts	265,014	24,596	240,410	2,441,103	210,023	2,100,100	2,411,007	212,205	2,100,20
Total Receipts Total On-Budget	196,009	24,596	171,413	1,885,220		1,606,591	1,880,490		1,608,20

Note: Details may not add to totals due to rounding.

(**) Less than absolute value of \$500,000

... No Transactions

		This Month				to Date	Prior Fiscal Year to Date		
Classification	Gross Outlays	Applicable Receipts	Outlays	Gross Outlays	Applicable Receipts	Outlays	Gross Outlays	Applicable Receipts	Outlays
egislative Branch:									
Senate	74	()	73	581	2	580	582	2	5
House of Representatives	102	. ,	102	846		845	860		8
Joint Items			1	12		12	12		
Capitol Police	29		29	246		246	229		:
Congressional Budget Office	3		3	30		30	30		
Architect of the Capitol	55		55 54	392		388 427	353 384		
Library of Congress Government Printing Office	-21		-21	433 83		427	364		
Government Accountability Office	43		43	350		350	345		;
United States Tax Court	4		43	33		33	33		
Other Legislative Branch Agencies			7	46		46	35		
Proprietary Receipts from the Public		4	-1		00	-38			
Intrabudgetary Transactions	-2		-2	-6		-6	-7		
Offsetting Governmental Receipts					(**)	(**)		(**)	
TotalLegislative Branch	351	I 3	348	3,048		2,997	2,894	24	
udicial Branch:									
Supreme Court of the United States	7	7	7	55		55	57	·	
Courts of Appeals, District Courts, and Other Judicial									
Services	962	2	962	5,155		5,155	5,118		5,
Other	98	3	98	373		373	364	·	
Proprietary Receipts from the Public		. 28	-28		109	-109		108	-
Intrabudgetary Transactions	-459		-459	-570		-570	-553		-:
TotalJudicial Branch	608	3 28	579	5,014	109	4,905	4,985	108	4,
Pepartment of Agriculture:									
Agricultural Research Service	83	3	83	757		757	750		
National Institute of Food and Agriculture:									
Research and Education Activities	53		53	429		429	446		
Extension Activities	23		23	260		260	267		:
Other	12		12	67		67	67		
Animal and Plant Health Inspection Service	100		100	814		814	1,021		1,0
Food Safety and Inspection Service Agricultural Marketing Service	69	•	69 88	657 843		657 843	684 917		
Risk Management Agency:	00	3	00	040		040	317		
Administrative and Operating Expenses	6	6	6	57	·	57	55		
Federal Crop Insurance Corporation Fund	128		122	6,129		5,933	6,882		6,4
Farm Service Agency:		·		-,		-,	-,		-,
Salaries and Expenses	106	6	106	803		803	967	·	ç
USDA Supplemental Assistance	(**		(**)	2		2	(**)		
Agricultural Disaster Relief Fund	(**		(**)	(**)		(**)	(**)		
Commodity Credit Corporation	114		-579	17,439		12,695	14,079		
Tobacco Trust Fund							7		
Agricultural Credit Insurance Fund	ę	9 6	3	229	49	179	122	59	
Other	6	5	6	78		78	98		
TotalFarm Service Agency	235	5 699	-464	18,550	4,793	13,757	15,272	3,656	11,0
Natural Resources Conservation Service:									
Conservation Operations	53	3	53	474		474	491		4
Farm Security and Rural Investment Programs	159		159	2,166		2,166	2,103		2,
Other	1()	10	94		94	99	(**)	
Rural Development	1	7	7	129		129	-5		
Rural Housing Service:									
Rural Housing Insurance Fund	41		-7	344	324	20	490		
Rental Assistance Program	98		98	780		780	808		
Other	12	2	12	99		99	83		
Rural Utilities Service:	-								
Rural Electrification and Telecommunications Fund		3 126	-123	132		-489	121		
Other	51	、	44	407		340	374		
Foreign Agricultural Service	98	3	98	1,158		1,158	1,136		1,
Food and Nutrition Service:									
Supplemental Nutrition Assistance Program	6,031		6,031	47,086		47,086	49,174		49,
Child Nutrition Programs	2,350)	2,350	17,167		17,167	16,747	•••••	16,
Special Supplemental Nutrition Program for Women,	177		470	0.007		0.007	0.040		~
Infants, and Children (WIC)	472		472	3,827		3,827	3,942		3,
Other	4()	40	285		285	294		

		This Month		Current	Fiscal Year	to Date	Prior Fiscal Year to Date		
Classification	Gross Outlays	Applicable Receipts	Outlays	Gross Outlays	Applicable Receipts	Outlays	Gross Outlays	Applicable Receipts	Outlays
Pepartment of Agriculture: - Continued									
Forest Service:									
National Forest System	-627		-627	249		249	1,007	·	1,0
Capital Improvement and Maintenance	20)	20	196		196	210)	:
Wildland Fire Management	187	·	187	1,535		1,535	1,738	3	1,
Forest Service Permanent Appropriations	14		14	182		182	365	;	
Other	818		818	1,207	·	1,207	440)	
TotalForest Service	413		413	3,368		3,368	3,759)	3,
Other	110		104	533		491	594		
Proprietary Receipts from the Public		47	-47		704	-791		000	-
Intrabudgetary Transactions	 114		114	 19		19	 -15		
									400
TotalDepartment of Agriculture	10,858	938	9,920	106,633	6,836	99,797	106,558	6,347	100,
epartment of Commerce:									
Economic Development Administration	28		28	190	(**)	190	192	2 (**)	
Bureau of the Census	96	i	96	977		977	805	i	
International Trade Administration	32		32	287	·	287	319)	
National Oceanic and Atmospheric Administration	443		443	3,574	14	3,560	3,755	5 38	3,
National Institute of Standards and Technology	75	i	75	650		650	626	i	
National Telecommunications and Information Administration	13	2	12	1,108	3	1,105	66	6 (**)	
Other	58	10	49	421	121	300	434		
Proprietary Receipts from the Public		-2	2		-23	23		. 31	
Intrabudgetary Transactions	3		3	-14		-14	-9		
Offsetting Governmental Receipts		(**)	(**)		0	-2		0	
TotalDepartment of Commerce	748		739	7,194		7,077	6,188		5,
•				.,		.,	0,100		
epartment of DefenseMilitary Programs: Military Personnel:									
Department of the Army	3,654		3,654	34,723		34,723	38,009)	38,
Department of the Navy	3,615		3,615	29,583		29,583	30,785	;	30,
Department of the Air Force	2,738		2,738	22,282		22,282	22,833	3	22,
Defense Agencies	· · · · ·			6,769		6,769	6,870)	6,
TotalMilitary Personnel	10,007		10,007	93,357		93,357	98,497		98,
Operation and Maintenance:			· · ·	· · ·		· · ·		:	
Department of the Army	6,287	·	6,287	42,337		42,337	41,128	3	41,
Department of the Navy	4,701		4,701	35,148		35,148	35,769)	35,
Department of the Air Force	4,527	·	4,527	35,622		35,622	34,614	۰	34,
Defense Agencies	5,796	i	5,796	45,930		45,930	45,674	۰	45,
TotalOperation and Maintenance	21,312		21,312	159,037		159,037	157,185		157,
International Reconstruction and Other Assistance:							(44)		
Department of the Army Procurement:							(**))	
Department of the Army	1,013		1,013	10,838		10,838	10,550)	10,
Department of the Navy	4,154		4,154	26,772		26,772	27,341		27,
Department of the Air Force	2,617		2,617	27,398		27,398	25,792		25,
Defense Agencies	433		433	3,895		3,895	4,009	· · · ·	4,
TotalProcurement	8,217		8,217	68,903		68,903	67,691		67,
Research, Development, Test, and Evaluation:									
Department of the Army	809		809	5,056		5,056	5,105	i	5,
Department of the Navy	1,444		1,444	10,929		10,929	10,605	;	10,
Department of the Air Force	3,064		3,064	16,049		16,049	14,579)	14,
Defense Agencies	1,476	i	1,476	11,460		11,460	11,598	3	11,
TotalResearch, Development, Test, and Evaluation	6,793		6,793	43,495		43,495	41,888	3	41
Military Construction:			· · ·	·					
Department of the Army	378		378	1,444		1,444	1,393	3	1,
Department of the Navy	99		99	880		880	971		
Department of the Air Force	74		74	538		538			
Defense Agencies	245		245	1,689		1,689	1,737		1,
TotalMilitary Construction	797		797	4,550		4,550	4,765		4
				,,000		.,000	1,7 00		т.
Family Housing:	-		<u>.</u>						
Department of the Army	24		24	269		269	245		
Department of the Navy	25	;	25	232		232			
Department of the Air Force Defense Agencies	28		28 3	175 49		175 46			

Revolving and Management Funds:

01		This Month			t Fiscal Year	to Date	Prior	iscal Year to	Date	
Classification	Gross Outlays	Applicable Receipts	Outlays	Gross Outlays	Applicable Receipts	Outlays	Gross Outlays	Applicable Receipts	Outlays	
epartment of DefenseMilitary Programs: - Continued										
Department of the Navy	44	·	44	385		385	459		4	
Defense Agencies:										
Working Capital Fund	-265		-265	549)	549	-1,671		-1,6	
Other	11		11	-150		-150	153		1	
Allowances	-5		-5	-190		-190	-52			
Trust Funds:		•••••	Ŭ							
Department of the Army	(**)		(**)	8	3	8	9			
Department of the Navy	11		11	27		27	15			
Department of the Air Force	(**)		(**)	- 4		4	12			
Defense Agencies	9		9	215		215	303		:	
Proprietary Receipts from the Public:						210				
Department of the Army		497	-497		. 53	-53		-485		
Department of the Navy		-25	25		404	-131		20		
Department of the Air Force		11	-11		40	-18		63		
Defense Agencies		47	-47		700	-783		576	-:	
Intrabudgetary Transactions:		••						010		
Department of the Army	16		16	-39	1	-39	745			
Department of the Navy	-8		-8	-58		-5	-32			
Department of the Air Force	-23		-23	-33		-33	154			
Defense Agencies	-20		-30	-50		-55	191			
Offsetting Governmental Receipts:	-30		-50	10)	15	131			
Department of the Army		-1	1		. (**)	(**)		(**)		
						(**)		(**)		
TotalDepartment of DefenseMilitary Programs	46,964	530	46,434	370,852	987	369,865	371,174	177	370,	
epartment of Education:										
Office of Elementary and Secondary Education:										
Accelerating Achievement and Ensuring Equity	1,301		1,301	10,855	;	10,855	10,680		10,	
Impact Aid	22		22	1,155	;	1,155	1,181		1,	
Education Improvement Programs	376		376	2,961		2,961	2,845		2,	
Other	25		25	215	5	215	238		2	
TotalOffice of Elementary and Secondary Education	1,724		1,724	15,186	i	15,186	14,945		14,9	
Office of Innovation and Improvement	94	· · · · · · · · · · · · · · · · · · ·	94	884	·	884	971			
Office of English Language Acquisition	50		50	468		468	487			
Office of Special Education and Rehabilitative Services:										
Special Education	1,418		1,418	8,442	2	8,442	8,433		8,4	
Rehabilitation Services and Disability Research	275		275	2,247		2,247	2,073		2,0	
Special Institutions for Persons with Disabilities	3		3	126		126	168		_,	
Office of Vocational and Adult Education	156		156	1,137		1,137	1,107		1,	
				.,		.,	.,		.,	
Office of Postsecondary Education:	170		470	1 000		1 266	4 000		4	
Higher Education	178		178	1,366		1,366	1,368		1,:	
Other	(**)		-1	126		120	163		4	
TotalOffice of Postsecondary Education	178	1	177	1,492	2 6	1,486	1,530	7	1,	
Office of Federal Student Aid:										
Student Financial Assistance	895		895	18,179)	18,179	19,370		19,	
Student Aid Administration	144	·	144	1,088	3	1,088	982			
Federal Student Loan Reserve Fund				-231		-231	-276		-	
Federal Direct Student Loans				(**))	(**)				
Federal Family Education Loans	-24	·	-24	-192	2	-192	-345		-	
Other	(**)	1	-1	8	3 5	3	8	5		
TotalOffice of Federal Student Aid	1,015	1	1,014	18,852	2 5	18,847	19,740	5	19,	
Institute of Education Sciences	49		49	439)	439	365			
Departmental Management	42		42	379		379	369			
Proprietary Receipts from the Public		404	-131		=	-5,139		2,860	-2,	
Intrabudgetary Transactions	2		2	13		13	45		۷.	
TotalDepartment of Education	5,006	133	4,873	49,665	5,150	44,515	50,233	2,872	47,	
epartment of Energy:										
National Nuclear Security Administration:										
Naval Reactors	99		99	810)	810	856			
Weapons Activities	618		618	5,629)	5,629	5,421		5,	
Defense Nuclear Nonproliferation	170		170	1,208	3	1,208	1,318		1,	
					.	240	247			
Other	27		27	240)	240	241			
Other Environmental and Other Defense Activities:	27		27	240)	240	247			

		This Month		Current	Fiscal Year	to Date	Prior I	Fiscal Year to	Date
Classification	Gross Outlays	Applicable Receipts	Outlays	Gross Outlays	Applicable Receipts	Outlays	Gross Outlays	Applicable Receipts	Outlays
epartment of Energy: - Continued									
Other Defense Activities	50)	50	475		475	552		Ę
Defense Nuclear Waste Disposal	(**))	(**)	1		1	2		
Energy Programs:									
Science	354	۰	354	3,325		3,325	3,389		3,3
Energy Supply	106		106	896		896	865		;
Energy Efficiency and Renewable Energy	150		150	1,165		1,165	1,117		1,
Fossil Energy Research and Development	53	3	53	381		381	496		
Uranium Enrichment Decontamination and Decommissioning Fund	86	i	86	457		457	495		
Advanced Technology Vehicles Manufacturing Loan Program	(**))	(**)	2		2	3		
Title 17 Innovative Technology Loan Guarantee Program	2		2	16		16	59		
Other	80		72	698	· · · · · ·	648	680	· · · ·	
TotalEnergy Programs	831	8	823	6,940	50	6,890	7,104	48	7,
Power Marketing Administration	225		-98	2,299		-236	2,337		-
Departmental Administration	34		34	220		220	160		
Proprietary Receipts from the Public			-294			-1,184			-1,0
Intrabudgetary Transactions	-228		-228	-1,103		-1,103	-992		-
Offsetting Governmental Receipts									
TotalDepartment of Energy	2,312	625	1,687	20,290	3,769	16,522	20,469	3,590	16,
epartment of Health and Human Services:									
Food and Drug Administration	416		415	2,194		2,188	1,885		1,
Health Resources and Services Administration	869		869	7,194		7,194	6,609		6,
Indian Health Service	391		391	2,913		2,913	3,767		3,
Centers for Disease Control and Prevention	624		624	5,278		5,278	4,780		4,
National Institutes of Health Substance Abuse and Mental Health Services Administration	2,556 292		2,556 292	20,592 2,117		20,592 2,117	19,062 2,193		19, 2,
Agency for Healthcare Research and Quality	292		292	2,117		2,117	2,193		۷,
Centers for Medicare and Medicaid Services:						203			
Grants to States for Medicaid	29,756	•	29,756	249,459	1	249,459	242,219	1	242,
Payments to Health Care Trust Funds	29,730		29,730	249,403		249,439	222,247		242,
Children's Health Insurance Fund	1,743		1,743	10,513		10,513	9,156		9,
State Grants and Demonstrations	42		42	310		310	375		
Federal Hospital Insurance Trust Fund:		:							
Benefit Payments	25,071		25,071	184,342		184,342	184,100		184,
Administrative Expenses	263		263	2,106		2,106	4,360		4,
TotalFederal Hospital Insurance Trust Fund	25,334		25,334	186,448		186,448	188,460		188,4
Health Care Fraud and Abuse Control	137		137	900		900	1,060		1,0
			107				1,000		1,
Federal Supplementary Medical Insurance Trust Fund: Benefit Payments	26,304	۰	26,304	189,049		189,049	186,222		186,
Administrative Expenses	306		306	2,228		2,228	3,726		3,
Medicare Prescription Drugs:	000		000	_,0		_,0	0,120		0,
Benefit Payments	7,834	۰	7,834	58,728		58,728	61,071		61,0
Administrative Expenses	23		23	207		207	200		
TotalFederal Supplementary Medical Insurance Trust									
Fund	34,467	·	34,467	250,212		250,212	251,219		251,2
Other	630)	630	4,353		4,353	4,270		4,:
TotalCenters for Medicare and Medicaid Services	116,235		116,235	929,659		929,659	919,006		919,
Administration for Children and Families:	-,		-,	,		,	,		,
Temporary Assistance for Needy Families	1,268	3	1,268	10,408		10,408	9,993		9,
Contingency Fund	105		105	460		460	432		Э,
Payments to States for Child Support Enforcement and									
Family Support Programs	313	3	313	2,313		2,313	2,260		2,
Low Income Home Energy Assistance	206		206	2,538		2,538	2,534		2,
Refugee and Entrant Assistance	138		138	1,525		1,525	1,009		1,
Child Care Entitlement to States	206	;	206	1,778		1,778	1,649		1,
Payments to States for the Child Care and Development									
Block Grant	219		219	1,690		1,690	1,560		1,
Social Services Block Grant	50		50	1,005		1,005	1,179		1,
Children and Families Services Programs	924	۰	924	7,223		7,223	6,971		6,
Payments to States for Foster Care and Adoption									
Assistance	861		861	5,168		5,168	5,181		5,
Other	42	· · · · ·	42	334		334	323	· · · ·	
TotalAdministration for Children and Families	4,333	3	4,333	34,445		34,445	33,091		33

a , <i>m</i> , <i>n</i>		This Month			Fiscal Year	to Date	Prior I	iscal Year to	Date
Classification	Gross Outlays	Applicable Receipts	Outlays	Gross Outlays	Applicable Receipts	Outlays	Gross Outlays	Applicable Receipts	Outlays
epartment of Health and Human Services: - Continued									
Administration for Community Living	154		154	1,237		1,237	1,344		1,3
Departmental Management	264		264	2,526		2,526	1,604		1,6
Other	77	·	77	480		480	441		4
Proprietary Receipts from the Public		. 8,581	-8,581		70,506	-70,506		66,292	-66,2
ntrabudgetary Transactions:									
Payments for Health Insurance for the Aged:									
Federal Supplementary Medical Insurance Trust Fund	-24,124	۰	-24,124	-210,683		-210,683	-206,678		-206,6
Payments for Tax and Other Credits:									
Federal Hospital Insurance Trust Fund	-3	3	-3	-16,804		-16,804	-15,585		-15,5
Other	-26	;	-26	-857		-857	75		
FotalDepartment of Health and Human Services	102,083	8,582	93,501	780,501	70,512	709,989	771,760	66,298	705,4
epartment of Homeland Security:			,	,	- , -		,	,	,
Departmental Management and Operations	95		95	824		824	724		7
	322								
Citizenship and Immigration Services			322	2,420		2,420	2,199		2,1
Inited States Secret Service	152		152	1,419		1,419	1,327		1,3
ransportation Security Administration	307		307	3,831		3,831	3,928		3,9
mmigration and Customs Enforcement	540		540	4,429		4,429	4,186		4,1
I.S. Customs and Border Protection	1,033		1,032	8,554		8,546	8,420		8,4
Inited States Coast Guard	895	5	895	6,703		6,703	6,783		6,
lational Protection and Programs Directorate	162		162	1,242		1,242	999		9
ederal Emergency Management Agency:									
State and Local Programs	124	۱	124	1,067		1,067	1,428		1,4
Firefighter Assistance Grants	57		57	391		391	361		.,
Disaster Relief	373		373	4,469		4,469	3,892		3,8
National Flood Insurance Fund	137		-73	3,206		2,329	930		5,
						,			
Other	127		127	938		938	791		
TotalFederal Emergency Management Agency	818		608	10,071		9,194	7,402		6,4
Science and Technology	72	2	72	577		577	559		ŧ
Domestic Nuclear Detection Office	35	;	35	240		240	128		1
Dther	10)	10	287		287	266		2
Proprietary Receipts from the Public		. 92	-92		656	-656		653	-6
ntrabudgetary Transactions	5	;	5	-103		-103	-44		
Offsetting Governmental Receipts		. 1,083	-1,083		7,586	-7,586		6,932	-6,9
otalDepartment of Homeland Security	4,447	1,386	3,060	40,496	9,127	31,368	36,877	8,495	28,3
			0,000	-10,100		01,000			
epartment of Housing and Urban Development:									
Public and Indian Housing Programs:			. =	10 505		10 505			
Tenant Based Rental Assistance	1,746		1,746	13,595		13,595	12,959		12,9
Housing Certificate Fund	10		10	145		145	130		1
Public Housing Capital Fund	128		128	1,209		1,209	1,363		1,:
Public Housing Operating Fund	326	ii	326	2,758		2,758	2,920		2,9
Revitalization of Severely Distressed Public Housing									
(Hope VI)	6)	6	30		30	44		
Native American Housing Block Grant	40)	40	313		313	521		Į
Other	8	3	8	86		86	90		
TotalPublic and Indian Housing Programs	2,264	· · ·	2,264	18,136		18,136	18,026		18,
			_,	,		,	,	:	
Community Planning and Development:									
Housing Opportunities for Persons with AIDS	20		20	226		226	224		2
Community Development Fund	416		416			3,767	4,198		4,1
Home Investment Partnership Program	95		95	698		698	734		-
Neighborhood Stabilization Program	3	3	3	14		14	19		
Homeless Assistance Grants	158	3	158	1,293		1,293	1,267		1,
Other	5	;	5	33		33	41	(**)	
TotalCommunity Planning and Development	696		696	6,032		6,032	6,484		6,
lousing Programs:	-								
Credit Accounts:									
FHA-Mutual Mortgage Insurance Fund, Program Account	5		5	72		72	3,578		3,
THA-Mutual Mongage insurance Fund, Flogram Account	-1,012								
	-1.012		-1,012	-7,654		-7,654	-21,161		-21,
FHA-Mutual Mortgage Insurance Capital Reserve Account	.,								
FHA-Mutual Mortgage Insurance Capital Reserve Account FHA-Mutual Mortgage and Cooperative Housing Insurance									
FHA-Mutual Mortgage Insurance Capital Reserve Account FHA-Mutual Mortgage and Cooperative Housing Insurance Fund, Liquidating Account	3		1	22		4	29		
FHA-Mutual Mortgage Insurance Capital Reserve Account FHA-Mutual Mortgage and Cooperative Housing Insurance Fund, Liquidating Account FHA-General and Special Risk Fund, Program Account	3(**))	(**)	(**)		(**)	3,282		
FHA-Mutual Mortgage Insurance Capital Reserve Account FHA-Mutual Mortgage and Cooperative Housing Insurance Fund, Liquidating Account	3)							3,2
FHA-Mutual Mortgage Insurance Capital Reserve Account FHA-Mutual Mortgage and Cooperative Housing Insurance Fund, Liquidating Account FHA-General and Special Risk Fund, Program Account	3(**))	(**)	(**)		(**)	3,282		

		This Month			Fiscal Year	to Date	Prior	Fiscal Year to	Date
Classification	Gross Outlays	Applicable Receipts	Outlays	Gross Outlays	Applicable Receipts	Outlays	Gross Outlays	Applicable Receipts	Outlays
Department of Housing and Urban Development: - Continued									
HUD Project-Based Rental Assistance	946	з	946	7,394		7,394	7,057	· ·····	7,0
Housing for the Elderly	46	3	46	457	·	457	489)	4
Housing for Persons with Disabilities	15	5	15	113		113	118	3	1
Other Assisted Housing Programs	11	1	11	109)	109	143	3	1
Other		1 1	4	35					
TotalHousing Programs	14	4 35	-21	571	381	190	-6,382	2 493	-6,8
Government National Mortgage Association:						-			
Guarantees of Mortgage-Backed Securities	-7	7 (**)	-7	3	5 1	2	45	5 1	
Management and Administration	132	2	132	1,128		1,128	1,106	з	1,1
Other	39		39	155	i	155	114	۰	1
Proprietary Receipts from the Public:									
FHA-General and Special Risk Fund			-38						-1,8
Other		. 5	-5			-225			-2
Intrabudgetary Transactions		1	1	-9		-9			
Offsetting Governmental Receipts		. 1	-1		. 9	-9		. 8	
TotalDepartment of Housing and Urban Development	3,138	3 80	3,058	26,016	961	25,055	19,391	2,516	16,8
Department of the Interior:									
Land and Minerals Management:									
Bureau of Land Management:									
Management of Lands and Resources	81	1	81	679		679	657		6
Other	25	5 5	20	242	. 34	208	233	3 120	1
Bureau of Ocean Energy Management	ç)	9	88	۰	88	72	2	
Office of Surface Mining Reclamation and Enforcement	34	1	34	525	;	525	477	· · · · ·	4
TotalLand and Minerals Management	150) 5	144	1,533	34	1,500	1,440) 120	1,3
Water and Science:									
Bureau of Reclamation:									
Water and Related Resources	56	з	56	540)	540	513	3	5
Other	31	1 23	8	348	3 231	117	380) 232	1
Central Utah Project	(**)	(**)	g)	9	11	I	
United States Geological Survey	84	1	84	706		706	697	·	6
TotalWater and Science	172	2 23	149	1,602	231	1,371	1,602	2 232	1,3
Fish and Wildlife and Parks:									
United States Fish and Wildlife Service	222	2	222	1,960		1,960	1,866	3	1,8
National Park Service	238	3	238	2,078		2,078	1,937	·	1,9
TotalFish and Wildlife and Parks	461	I	461	4,037		4,037	3,803	3	3,8
Indian Affairs:									
Bureau of Indian Affairs and Bureau of Indian Education	145	5 (**)	145	1,456	i (**)	1,456	1,575	5 (**)	1,5
TotalIndian Affairs	145	5 (**)	145	1,456	(**)	1,456	1,575	5 (**)	1,5
Departmental Offices:									
Mineral Leasing and Associated Payments	151	1	151	1,033		1,033	951	I	9
Other	60		60	553		553			3
Insular Affairs	13		13	249		249	253		2
Office of the Special Trustee for American Indians	11	1	11	208	۰	208	378	3	3
Department-Wide Programs	109		109	-282	!	-282	606	6	6
TotalDepartmental Offices	344	1	344	1,760		1,760	2,513	3	2,5
Other	27	7	27	179		179	168	3	1
Proprietary Receipts from the Public		404	-464		0 5 4 4			0.400	-3,1
Intrabudgetary Transactions	148		148	20		00			-!
TotalDepartment of the Interior	1,446	6 492	954	10,588	3,806	6,782	11,001	3,455	7,5
Department of Justice:			•••	,		•,. •=	,	0,100	.,.
General Administration	-(2	-9	391		391	401	I	4
Legal Activities and U.S. Marshals:		9	-3	551		001	401		F
General Legal Activities	187	7	187	2,289		2,289	565	5	5
United States Attorneys	222		222	1,453		4 450			1,3
United States Marshals Service	94	4	94	793		700		7	7
Assets Forfeiture Fund	55		55	552		550			7
Other	153		153	1,316		4 040			2,4
Federal Bureau of Investigation	739		739	5,903		5 000			2,2 5,4
Drug Enforcement Administration	206	•	206	1,580		4 500			5,4 1,6
Bureau of Alcohol, Tobacco, Firearms, and Explosives	200		206	1,580					1,6
Federal Prison System	619			4,774					4,5

Office of Justice Programs:

		This Month			Fiscal Year	to Date	Prior	Date	
Classification	Gross Outlays	Applicable Receipts	Outlays	Gross Outlays	Applicable Receipts	Outlays	Gross Outlays	Applicable Receipts	Outlays
Department of Justice: - Continued									
State and Local Law Enforcement Assistance	70		70	838		838	730)	73
Community Oriented Policing Services	18		18	131		131	133		13
Crime Victims Fund	146		146	842		842			56
Other	111		111	628		628	629		62
Other	40		40	426		426			46
Proprietary Receipts from the Public		F 4	-51		583	-583			-2,67
Intrabudgetary Transactions	1,307		1,307	-1,068		-1,068	505	,	50
Offsetting Governmental Receipts	1,007	50	-56		000	-363			-34
TotalDepartment of Justice	4,049		3,912	21,650		20,468	21,992	·	18,72
-	4,043	150	5,312	21,030	1,102	20,400	21,332	. 3,203	10,72
Department of Labor:									
Employment and Training Administration:									
Training and Employment Services	277		277	2,086		2,086	2,042		2,04
Office of Job Corps	126		126	1,057		1,057	1,074		1,07
Community Service Employment for Older Americans	32		32	275		275			28
Federal Unemployment Benefits and Allowances	43		43	335		335	271		27
Federal Additional Unemployment Compensation									
Program-Recovery Act	-2		-2	-5		-5	-5	· ·····	-
State Unemployment Insurance and Employment Service									
Operations	-44	• •••••	-44	-123		-123	-53		-5
Payments to the Unemployment Trust Fund				7		7			3
Program Administration	6		6	64		64	72	!	7
Unemployment Trust Fund:									
Federal-State Unemployment Insurance:									
State Unemployment Benefits	2,421		2,421	21,359		21,359	22,693		22,69
State Administrative Expenses	325		325	2,524		2,524	2,488		2,48
Federal Administrative Expenses	17		17	283		283	350		35
Other	40		40	86		86	118		11
TotalUnemployment Trust Fund	2,803		2,803	24,252		24,252	25,649		25,64
Other							· · · · · · · · · · · · · · · · · · ·		
	27		27	190		190	284		28
TotalEmployment and Training Administration	3,268		3,268	28,139		28,139	29,651		29,65
Pension Benefit Guaranty Corporation	523	331	191	4,192	6,901	-2,709	4,112	7,472	-3,36
Employment Standards Administration							(**)		(**
Office of Workers' Compensation Programs:									
Special Benefits	238		238	545		545	-759		-75
Energy Employees Occupational Illness Compensation Fund	97	·	97	826		826	692		69
Special Benefits for Disabled Coal Miners	7	·	7	61		61	69		6
Black Lung Disability Trust Fund	17	·	17	146		146	126	;	12
Other	30		30	243		243	246		24
Wage and Hour Division	18		18	178		178	188		18
Occupational Safety and Health Administration	37		37	351		351	366		36
Mine Safety and Health Administration	24		24	232		232			25
Bureau of Labor Statistics	43		43	351		351	349		34
Departmental Management	97		97	418		418	269		26
Other	23		23	202		202			21
Proprietary Receipts from the Public		4	-1		3			0	-
Intrabudgetary Transactions	-108		-108	-366		-366	-462		-46
TotalDepartment of Labor	4,314	332	3,982	35,518	6,905	28,613	35,316	7,475	27,84
Department of State: Administration of Foreign Affairs:									
Diplomatic and Consular Programs	1,724	·	1,724	5,627		5,627	5,448		5,44
Educational and Cultural Exchange Programs	36		36	400		400	378		37
Embassy Security, Construction, and Maintenance	160		160	1,486		1,486	661		66
Payment to Foreign Service Retirement and Disability Fund				228		228	159)	15
Foreign Service Retirement and Disability Fund			 78	634		634	630		63
Other	-624		-624	174		174	-173		-17
TotalAdministration of Foreign Affairs	1,374		1,374	8,549		8,549	7,103		7,10
-									
International Organizations and Conferences	4		4	1,198		1,198	1,084		1,08
Global Health and Child Survival	588		588	5,047		5,047	5,689		5,68
Migration and Refugee Assistance	256		256	1,931		1,931	1,465		1,46
International Narcotics Control and Law Enforcement	79		79	775		775	709		70

		This Month		Current	Fiscal Year	to Date	Prior	Fiscal Year to	Date
Classification	Gross Outlays	Applicable Receipts	Outlays	Gross Outlays	Applicable Receipts	Outlays	Gross Outlays	Applicable Receipts	Outlays
epartment of State: - Continued	1	I I	1			I		I I	
Other	33		33	282		282	323		32
Proprietary Receipts from the Public		. 238	-238		55	-55		. 35	
Intrabudgetary Transactions	-1		-1	-292		-292	-178		-17
TotalDepartment of State	2,332	238	2,094	17,491	55	17,436	16,195	35	16,10
Department of Transportation:									
Office of the Secretary	61		61	467		467	550		55
Federal Aviation Administration:				1.014		4.044			0
Operations	-36		-36	1,014		1,014	996		9
Airport and Airway Trust Fund: Grants-In-Aid for Airports	270		270	2,070		2,070	2,009	1	2,0
Facilities and Equipment	199		199			4 505	1,653		2,0
Research, Engineering, and Development	15		15			105	93		1,0
Trust Fund Share of FAA Operations	800)	800	5,345		5,345	5,400		5,4
TotalAirport and Airway Trust Fund	1,284	·	1,284	9,115		9,115	9,155		9,1
Other	25	5	20	42	44	-2	-90	24	-1
TotalFederal Aviation Administration	1,273	5	1,267	10,172	44	10,127	10,061	24	10,03
Federal Highway Administration:									
Highway Trust Fund:									
Federal-Aid Highways	3,221		3,221	24,790			24,329		24,32
Other Drogram	2		2			10	3		70.00
Other Programs TotalFederal Highway Administration	103 3,326		103 3,326	300 25,099		300 25,099	70,227 94,559		70,22 94,55
Federal Motor Carrier Safety Administration	52		52			250	359		35
National Highway Traffic Safety Administration	73		73			589	628		62
Federal Railroad Administration:			10				020		0.
Operating Subsidy Grants to the National Railroad									
Passenger Corporation							216	;	21
Capital and Debt Service Grants to the National Railroad									
Passenger Corporation	35	i	35	205		205	735	i	73
Capital Assistance for High Speed Rail Corridors and				4 000		4 000	4.005		4.00
Intercity Passenger Rail Service	299		299			1,623	1,205 316		1,20
Other TotalFederal Railroad Administration	31		31 365	1,049		1,049	2,473		31 2,47
Federal Transit Administration:			000	2,070		2,010	2,470		2,41
Formula Grants	(**)		(**)	16		16	17	·	1
Capital Investment Grants	74		74			4 4 6 4	1,168		1,16
Transit Formula Grants	818	i	818	5,405		5,405	5,401		5,40
Transit Capital Assistance, Recovery Act				(**)		(**)	(**)		(*
Other	89		89				594		59
TotalFederal Transit Administration	982		982	· · · · · · · · · · · · · · · · · · ·			7,179		7,17
Maritime Administration	48	. ,	48		. ,		182		18
Other Proprietary Receipts from the Public	63	6	63 -6		70		311	00	28 -9
Intrabudgetary Transactions:		. 0	-0	•••••	15	-13	•••••	. 52	-0
Payment from the General Fund, Highway Trust Fund							-70,000		-70,00
Other	(**)		(**)	-98		-98	-101		-10
Offsetting Governmental Receipts	·····	. 5	-5		61	-61		. 120	-12
TotalDepartment of Transportation	6,242	17	6,225	47,262	203	47,059	46,202	262	45,93
Department of the Treasury:									
Departmental Offices:									
Exchange Stabilization Fund	4	14	-10	65	129	-63	27	6 9	-4
Grants for Specified Energy Property in Lieu of Tax	10		10	700		700	00		
Credit Housing and Economic Recovery Programs	18		18	799		799 1	80		8
Troubled Asset Relief Program			 216			0.4.40	3,751		3,75
Other	117		117			1,229	1,094		1,09
Bureau of the Fiscal Service:						, .			, , ,
Payment to the Resolution Funding Corporation				1,976		1,976	1,976	i	1,9
Financial Agent Services	88	i	88			500	456		4
Interest Paid to Credit Financing Accounts				13		13			
Claims, Judgements, and Relief Acts	286		286				2,576		2,57
Other	55		54				3,462		3,46
TotalBureau of the Fiscal Service	429	1	428	6,366	1	6,365	8,471	2	8,46

		This Month			Fiscal Year	to Date	Prior I	Fiscal Year to	Date	
Classification	Gross Outlays	Applicable Receipts	Outlays	Gross Outlays	Applicable Receipts	Outlays	Gross Outlays	Applicable Receipts	Outlays	
epartment of the Treasury: - Continued										
Federal Financing Bank	-27		-27	-813		-813	-798		-	
Alcohol and Tobacco Tax and Trade Bureau:										
Salaries and Expenses	ç		9	70		70	67	·		
Internal Revenue Collections for Puerto Rico	34		34	220		220	291			
Bureau of Engraving and Printing	-17		-17	-17		-17	-35			
United States Mint	186		-63	2,167		-185	2,204		-	
Internal Revenue Service:										
Taxpayer Services	207	·	207	1,575		1,575	1,526		1,	
Enforcement	357	·	357	3,022		3,022	3,052		3	
Operations Support	293	· ····	293	2,716		2,716	2,764		2	
Build America Bond Payments, Recovery Act	431		431	2,728		2,728	2,749		2	
Refundable Premium Tax Credits and Cost Sharing Reductions	3,790		3,790	24,252		24,252	19,331		19	
Payment Where Earned Income Credit Exceeds Liability for	0,750	·	0,750	27,202		24,202	10,001		10	
Тах	1,341		1,341	58,262		58,262	59,412		59	
Payment Where Child Tax Credit Exceeds Liability for Tax	413	·	413	18,873		18,873	19,697	·	19	
Payment Where American Opportunity Tax Credit Exceeds										
Liability for Tax	110		110	3,384		3,384	3,883		3	
Refunding Internal Revenue Collections, Interest	88		88	786		786	1,163		1,	
Other	140)	140	1,150	1	1,148	875			
TotalInternal Revenue Service	7,169		7,169	116,748		116,747	114,453		114	
Comptroller of the Currency	86		80	740		124	686			
			00	110						
Interest on the Public Debt:										
Interest on Treasury Debt Securities (Gross):	04.074		04.074	400.005		400.005	400.005		4.00	
Public Issues (Accrual Basis)	24,371		24,371	193,285		193,285	168,605		168	
Special Issues (Cash Basis)	3,443		3,443	91,917		91,917	81,514		81	
TotalInterest on Treasury Debt Securities (Gross)	27,813		27,813	285,202		285,202	250,119		250	
TotalInterest on the Public Debt	27,813		27,813	285,202		285,202	250,119		250	
Other	ç		9	75		75	74			
Proprietary Receipts from the Public		-354	354		17,549	-17,549		9,918	-9,	
Intrabudgetary Transactions	-238		-238	-1,071		-1,071	-1,783		-1,	
TotalDepartment of the Treasury	35,808	-84	35,892	414,925	20,648	394,277	378,702	13,161	365,	
epartment of Veterans Affairs:						262				
Department of Veterans Affairs: Joint DOD-VA Medical Facility Demonstration Fund	31		31	263		203	253			
Joint DOD-VA Medical Facility Demonstration Fund	31		31	263		263	253			
Joint DOD-VA Medical Facility Demonstration Fund Veterans Health Administration:										
Joint DOD-VA Medical Facility Demonstration Fund Veterans Health Administration: Veterans Choice Fund, Veterans Health Administration	504	·	504	3,108		3,108	1,594	·	1,	
Joint DOD-VA Medical Facility Demonstration Fund Veterans Health Administration: Veterans Choice Fund, Veterans Health Administration Medical Services	504 4,441		504 4,441	3,108 35,082		3,108 35,082	1,594 33,418	·····	1, 33,	
Joint DOD-VA Medical Facility Demonstration Fund Veterans Health Administration: Veterans Choice Fund, Veterans Health Administration Medical Services Medical Support and Compliance	504 4,441 474	·	504 4,441 474	3,108 35,082 3,928	·····	3,108 35,082 3,928	1,594 33,418 3,795	· · · · · · · · · · · · · · · · · · ·	1, 33, 3,	
Joint DOD-VA Medical Facility Demonstration Fund Veterans Health Administration: Veterans Choice Fund, Veterans Health Administration Medical Services Medical Support and Compliance Medical Facilities	504 4,441 474 437	·	504 4,441 474 437	3,108 35,082 3,928 3,483	· · · · · · · · · · · · · · · · · · ·	3,108 35,082 3,928 3,483	1,594 33,418 3,795 3,410	· · · · · · · · · · · · · · · · · · ·	1 33 3	
Joint DOD-VA Medical Facility Demonstration Fund Veterans Health Administration: Veterans Choice Fund, Veterans Health Administration Medical Services Medical Support and Compliance Medical Facilities Other	504 4,441 474	·	504 4,441 474	3,108 35,082 3,928	· · · · · · · · · · · · · · · · · · ·	3,108 35,082 3,928	1,594 33,418 3,795	· · · · · · · · · · · · · · · · · · ·	1, 33, 3, 3,	
Joint DOD-VA Medical Facility Demonstration Fund Veterans Health Administration: Veterans Choice Fund, Veterans Health Administration Medical Services Medical Support and Compliance Medical Facilities Other Benefits Programs:	504 4,441 474 437	·	504 4,441 474 437	3,108 35,082 3,928 3,483	· · · · · · · · · · · · · · · · · · ·	3,108 35,082 3,928 3,483	1,594 33,418 3,795 3,410	· · · · · · · · · · · · · · · · · · ·	1, 33, 3, 3,	
Joint DOD-VA Medical Facility Demonstration Fund Veterans Health Administration: Veterans Choice Fund, Veterans Health Administration Medical Services Medical Support and Compliance Medical Facilities Other Benefits Programs: Public Enterprise Funds:	504 4,441 474 437 99	······ ······ ······ ······ ······	504 4,441 474 437 62	3,108 35,082 3,928 3,483 793	 306	3,108 35,082 3,928 3,483 487	1,594 33,418 3,795 3,410 762	 298	1, 33, 3, 3,	
Joint DOD-VA Medical Facility Demonstration Fund Veterans Health Administration: Veterans Choice Fund, Veterans Health Administration Medical Services Medical Support and Compliance Medical Facilities Other Benefits Programs: Public Enterprise Funds: Housing Accounts	504 4,441 474 437 99	· · · · · · · · · · · · · · · · · · ·	504 4,441 474 437 62 -1	3,108 35,082 3,928 3,483 793 793	 306	3,108 35,082 3,928 3,483 487 -8	1,594 33,418 3,795 3,410 762 1	 298	1 33 3	
Joint DOD-VA Medical Facility Demonstration Fund Veterans Health Administration: Veterans Choice Fund, Veterans Health Administration Medical Services Medical Support and Compliance Medical Facilities Other Benefits Programs: Public Enterprise Funds: Housing Accounts Other	504 4,441 474 437 99 	 	504 4,441 474 437 62 -1 3	3,108 35,082 3,928 3,483 793 793 1 589	 306 9 579	3,108 35,082 3,928 3,483 487 -8 -8	1,594 33,418 3,795 3,410 762 1 616	 298 9 587	1 33 3 3	
Joint DOD-VA Medical Facility Demonstration Fund Veterans Health Administration: Veterans Choice Fund, Veterans Health Administration Medical Services Medical Support and Compliance Medical Facilities Other Benefits Programs: Public Enterprise Funds: Housing Accounts Other Compensation and Pensions	504 4,441 474 437 99 	 	504 4,441 474 437 62 -1 3 7,110	3,108 35,082 3,928 3,483 793 793 1 589 49,247	 306 9 579	3,108 35,082 3,928 3,483 487 -8 10 49,247	1,594 33,418 3,795 3,410 762 1 616 52,220	 298 9 587	1 33 3 3 3 52	
Joint DOD-VA Medical Facility Demonstration Fund Veterans Health Administration: Veterans Choice Fund, Veterans Health Administration Medical Services Medical Support and Compliance Medical Facilities Other Benefits Programs: Public Enterprise Funds: Housing Accounts Other Compensation and Pensions Readjustment Benefits	504 4,441 437 99 (**) 65 7,110 1,097	 	504 4,441 474 437 62 -1 3 7,110 1,097	3,108 35,082 3,928 3,483 793 793 1 589 49,247 8,853	 306 9 579 	3,108 35,082 3,928 3,483 487 -8 10 49,247 8,853	1,594 33,418 3,795 3,410 762 1 616 52,220 9,680	 298 9 587 	1 33 3 3 3 52 9	
Joint DOD-VA Medical Facility Demonstration Fund Veterans Health Administration: Veterans Choice Fund, Veterans Health Administration Medical Services Medical Support and Compliance Medical Facilities Other Benefits Programs: Public Enterprise Funds: Housing Accounts Other Compensation and Pensions Readjustment Benefits Veterans Housing Benefit Program Fund	504 4,441 474 437 99 	 	504 4,441 474 437 62 -1 3 7,110	3,108 35,082 3,928 3,483 793 793 1 589 49,247	 306 9 579 	3,108 35,082 3,928 3,483 487 -8 10 49,247	1,594 33,418 3,795 3,410 762 1 616 52,220	 298 9 587 	1 33 3 3 3 52 9	
Joint DOD-VA Medical Facility Demonstration Fund Veterans Health Administration: Veterans Choice Fund, Veterans Health Administration Medical Services Medical Support and Compliance Medical Facilities Other Benefits Programs: Public Enterprise Funds: Housing Accounts Other Compensation and Pensions Readjustment Benefits Veterans Housing Benefit Program Fund Insurance Funds:	504 4,441 437 99 (**) 65 7,110 1,097 97	 	504 4,441 474 437 62 -1 3 7,110 1,097 97	3,108 35,082 3,928 3,483 793 793 1 589 49,247 8,853 656	 306 9 579 	3,108 35,082 3,928 3,483 487 -8 10 49,247 8,853 656	1,594 33,418 3,795 3,410 762 1 616 52,220 9,680 845	9 587 	1 33 3 3 52 9	
Joint DOD-VA Medical Facility Demonstration Fund Veterans Health Administration: Veterans Choice Fund, Veterans Health Administration Medical Services Medical Support and Compliance Medical Facilities Other Benefits Programs: Public Enterprise Funds: Housing Accounts Other Compensation and Pensions Readjustment Benefits Veterans Housing Benefit Program Fund Insurance Funds: National Service Life	504 4,441 437 99 (**) 65 7,110 1,097 97 80	 	504 4,441 474 437 62 -1 3 7,110 1,097 97 80	3,108 35,082 3,928 3,483 793 793 1 589 49,247 8,853 656 573	9 579	3,108 35,082 3,928 3,483 487 8 10 49,247 8,853 656 573	1,594 33,418 3,795 3,410 762 1 616 52,220 9,680 845 612	9 587 	1 33 3 3 52 9	
Joint DOD-VA Medical Facility Demonstration Fund Veterans Health Administration: Veterans Choice Fund, Veterans Health Administration Medical Services Medical Support and Compliance Medical Facilities Other Benefits Programs: Public Enterprise Funds: Housing Accounts Other Compensation and Pensions Readjustment Benefits Veterans Housing Benefit Program Fund Insurance Funds: National Service Life Veterans Special Life	504 4,441 437 99 (**) 65 7,110 1,097 97 80 18	 37 1 6 62 2	504 4,441 474 437 62 -1 3 7,110 1,097 97 80 16	3,108 35,082 3,928 3,483 793 793 1 589 49,247 8,853 656 573 123	9 579 50	3,108 35,082 3,928 3,483 487 -8 10 49,247 8,853 656 573 73	1,594 33,418 3,795 3,410 762 1 616 52,220 9,680 845 612 612 122	9 587 54	1 33 3 3 52 9	
Joint DOD-VA Medical Facility Demonstration Fund Veterans Health Administration: Veterans Choice Fund, Veterans Health Administration Medical Services Medical Support and Compliance Medical Facilities Other Benefits Programs: Public Enterprise Funds: Housing Accounts Other Compensation and Pensions Readjustment Benefits Veterans Housing Benefit Program Fund Insurance Funds: National Service Life Veterans Special Life Other	504 4,441 437 99 (**) 65 7,110 1,097 97 80 18 10		504 4,441 474 437 62 -1 3 7,110 1,097 97 80 16 10	3,108 35,082 3,928 3,483 793 793 11 589 49,247 8,853 656 573 123 68	9 579 50	3,108 35,082 3,928 3,483 487 -8 10 49,247 8,853 656 573 73 68	1,594 33,418 3,795 3,410 762 1 616 52,220 9,680 845 612 122 49	9 587 54	1 33 3 3 3 52 9	
Joint DOD-VA Medical Facility Demonstration Fund Veterans Health Administration: Veterans Choice Fund, Veterans Health Administration Medical Services Medical Support and Compliance Medical Facilities Other Benefits Programs: Public Enterprise Funds: Housing Accounts Other Compensation and Pensions Readjustment Benefits Veterans Housing Benefit Program Fund Insurance Funds: National Service Life Veterans Special Life	504 4,441 437 99 (**) 65 7,110 1,097 97 80 18		504 4,441 474 437 62 -1 3 7,110 1,097 97 80 16	3,108 35,082 3,928 3,483 793 793 1 589 49,247 8,853 656 573 123	9 579 50	3,108 35,082 3,928 3,483 487 -8 10 49,247 8,853 656 573 73	1,594 33,418 3,795 3,410 762 1 616 52,220 9,680 845 612 612 122	9 587 54	1 33 3 3 3 52 9	
Joint DOD-VA Medical Facility Demonstration Fund Veterans Health Administration: Veterans Choice Fund, Veterans Health Administration Medical Services Medical Support and Compliance Medical Facilities Other Benefits Programs: Public Enterprise Funds: Housing Accounts Other Compensation and Pensions Readjustment Benefits Veterans Housing Benefit Program Fund Insurance Funds: National Service Life Veterans Special Life Other TotalBenefits Programs	504 4,441 437 99 (**) 65 7,110 1,097 97 80 18 10		504 4,441 474 437 62 -1 3 7,110 1,097 97 80 16 10	3,108 35,082 3,928 3,483 793 793 11 589 49,247 8,853 656 573 123 68	9 579 50	3,108 35,082 3,928 3,483 487 -8 10 49,247 8,853 656 573 73 68	1,594 33,418 3,795 3,410 762 1 616 52,220 9,680 845 612 122 49	9 587 54	1 33 3 3 3 52 9	
Joint DOD-VA Medical Facility Demonstration Fund Veterans Health Administration: Veterans Choice Fund, Veterans Health Administration Medical Services Medical Support and Compliance Medical Facilities Other Benefits Programs: Public Enterprise Funds: Housing Accounts Other Compensation and Pensions Readjustment Benefits Veterans Housing Benefit Program Fund Insurance Funds: National Service Life Veterans Special Life Other TotalBenefits Programs	504 4,441 437 99 (**) 65 7,110 1,097 97 80 18 10	 37 1 62 2 65	504 4,441 474 437 62 -1 3 7,110 1,097 97 80 16 10	3,108 35,082 3,928 3,483 793 793 11 589 49,247 8,853 656 573 123 68	9 579 50 637	3,108 35,082 3,928 3,483 487 -8 10 49,247 8,853 656 573 73 68	1,594 33,418 3,795 3,410 762 1 616 52,220 9,680 845 612 122 49	9 587 54 	1, 33, 3, 3, 52, 9, 63,	
Joint DOD-VA Medical Facility Demonstration Fund Veterans Health Administration: Veterans Choice Fund, Veterans Health Administration Medical Services Medical Support and Compliance Medical Facilities Other Benefits Programs: Public Enterprise Funds: Housing Accounts Other Compensation and Pensions Readjustment Benefits Veterans Housing Benefit Program Fund Insurance Funds: National Service Life Veterans Special Life Other Total-Benefits Programs Departmental Administration:	504 4,441 437 99 (**) 65 7,110 1,097 97 80 18 10 84 10 8,475	 	504 4,441 474 437 62 -1 3 7,110 1,097 97 80 16 10 8,411	3,108 35,082 3,928 3,483 793 11 589 49,247 8,853 656 573 123 68 60,109	9 579 50 637	3,108 35,082 3,928 3,483 487 -8 10 49,247 8,853 656 573 73 68 59,472	1,594 33,418 3,795 3,410 762 1 616 52,220 9,680 845 612 122 49 64,144	9 587 54 	1 33 3 3 52 9 63	
Joint DOD-VA Medical Facility Demonstration Fund Veterans Health Administration: Veterans Choice Fund, Veterans Health Administration Medical Services Medical Support and Compliance Medical Facilities Other Benefits Programs: Public Enterprise Funds: Housing Accounts Other Compensation and Pensions Readjustment Benefits Veterans Housing Benefit Program Fund Insurance Funds: National Service Life Veterans Special Life Other TotalBenefits Programs Departmental Administration: Construction	504 4,441 437 99 (**) 65 7,110 1,097 97 80 18 10 84 84 83	 	504 4,441 474 437 62 -1 3 7,110 1,097 97 80 16 10 8,411 83	3,108 35,082 3,928 3,483 793 793 49,247 8,853 656 573 123 68 60,109 781	9 579 50 637	3,108 35,082 3,928 3,483 487 -8 10 49,247 8,853 656 573 73 68 59,472 781	1,594 33,418 3,795 3,410 762 1 616 52,220 9,680 845 612 122 49 64,144 1,523	9 9 587 54 	33 3 3 52 9 63 63	
Joint DOD-VA Medical Facility Demonstration Fund Veterans Health Administration: Veterans Choice Fund, Veterans Health Administration Medical Services Medical Support and Compliance Medical Facilities Other Benefits Programs: Public Enterprise Funds: Housing Accounts Other Compensation and Pensions Readjustment Benefits Veterans Housing Benefit Program Fund Insurance Funds: National Service Life Veterans Special Life Other TotalBenefits Programs Departmental Administration: Construction Information Technology Systems	504 4,441 437 99 (**) 65 7,110 1,097 97 80 18 0 80 18 10 8,475 83 370		504 4,441 474 437 62 -1 3 7,110 1,097 97 80 16 10 8,411 83 370	3,108 35,082 3,928 3,483 793 793 49,247 8,853 656 573 123 68 60,109 781 2,887	9 579 50 637 	3,108 35,082 3,928 3,483 487 -8 10 49,247 8,853 656 573 73 68 59,472 781 2,887	1,594 33,418 3,795 3,410 762 1 616 52,220 9,680 845 612 122 49 64,144 1,523 2,611	9 587 54 (**)	33 3 3 52 9 63 63	
Joint DOD-VA Medical Facility Demonstration Fund Veterans Health Administration: Veterans Choice Fund, Veterans Health Administration Medical Services Medical Support and Compliance Medical Facilities Other Benefits Programs: Public Enterprise Funds: Housing Accounts Other Compensation and Pensions Readjustment Benefits Veterans Housing Benefit Program Fund Insurance Funds: National Service Life Veterans Special Life Other TotalBenefits Programs Departmental Administration: Construction Information Technology Systems General Operating Expenses Other	504 4,441 437 99 (**) 65 7,110 1,097 97 80 18 10 8,475 83 370 285		504 4,441 474 437 62 -1 3 7,110 1,097 97 80 16 10 8,411 83 370 285	3,108 35,082 3,928 3,483 793 793 49,247 8,853 656 573 123 68 60,109 781 2,887 1,823	9 579 50 637 	3,108 35,082 3,928 3,483 487 -8 10 49,247 8,853 656 573 73 68 59,472 781 2,887 1,823	1,594 33,418 3,795 3,410 762 1 616 52,220 9,680 845 612 122 49 64,144 1,523 2,611 1,783	9 9 587 54 650 	1 33 3 3 52 9 63 63 1 2 1	
Joint DOD-VA Medical Facility Demonstration Fund Veterans Health Administration: Veterans Choice Fund, Veterans Health Administration Medical Services Medical Support and Compliance Medical Facilities Other Benefits Programs: Public Enterprise Funds: Housing Accounts Other Compensation and Pensions Readjustment Benefits Veterans Housing Benefit Program Fund Insurance Funds: National Service Life Veterans Special Life Other Total-Benefits Programs Departmental Administration: Construction Information Technology Systems General Operating Expenses Other Proprietary Receipts from the Public:	504 4,441 437 99 (**) 65 7,110 1,097 97 80 18 10 8,475 83 370 285 27		504 4,441 474 437 62 -1 3 7,110 1,097 97 80 16 10 8,411 83 370 285 27	3,108 35,082 3,928 3,483 793 11 589 49,247 8,853 656 573 123 68 60,109 781 2,887 1,823 738	9 579 50 (**)	3,108 35,082 3,928 3,483 487 -8 10 49,247 8,853 656 573 73 68 59,472 781 2,887 1,823 738	1,594 33,418 3,795 3,410 762 1 616 52,220 9,680 845 612 122 49 64,144 1,523 2,611 1,783 860	9 9 587 54 650 	1 33 3 3 52 9 63 63 1 2 1	
Joint DOD-VA Medical Facility Demonstration Fund Veterans Health Administration: Veterans Choice Fund, Veterans Health Administration Medical Services Medical Support and Compliance Medical Facilities Other Benefits Programs: Public Enterprise Funds: Housing Accounts Other Compensation and Pensions Readjustment Benefits Veterans Housing Benefit Program Fund Insurance Funds: National Service Life Veterans Special Life Other TotalBenefits Programs Departmental Administration: Construction Information Technology Systems General Operating Expenses Other Proprietary Receipts from the Public: National Service Life	504 4,441 437 99 (**) 65 7,110 1,097 97 80 18 10 8,475 83 370 285 27	· ·	504 4,441 474 437 62 -1 3 7,110 1,097 97 80 16 10 8,411 83 370 285 27 -5	3,108 35,082 3,928 3,483 793 11 589 49,247 8,853 656 573 123 68 60,109 781 2,887 1,823 738	9 579 50 637 (**)	3,108 35,082 3,928 3,483 487 -8 10 49,247 8,853 656 573 73 68 59,472 781 2,887 1,823 738 -40	1,594 33,418 3,795 3,410 762 1 616 52,220 9,680 845 612 122 49 64,144 1,523 2,611 1,783 860	9 9 587 54 650 (**)	1 33 3 3 52 9 63 63 1 2 1	
Joint DOD-VA Medical Facility Demonstration Fund Veterans Health Administration: Veterans Choice Fund, Veterans Health Administration Medical Services Medical Support and Compliance Medical Facilities Other Benefits Programs: Public Enterprise Funds: Housing Accounts Other Compensation and Pensions Readjustment Benefits Veterans Housing Benefit Program Fund Insurance Funds: National Service Life Veterans Special Life Other Total-Benefits Programs Departmental Administration: Construction Information Technology Systems General Operating Expenses Other Proprietary Receipts from the Public:	504 4,441 437 99 (**) 65 7,110 1,097 97 80 18 10 8,475 83 370 285 27	 	504 4,441 474 437 62 -1 3 7,110 1,097 97 80 16 10 8,411 83 370 285 27	3,108 35,082 3,928 3,483 793 11 589 49,247 8,853 656 573 123 68 60,109 781 2,887 1,823 738	9 579 50 637 (**) 40 4,188	3,108 35,082 3,928 3,483 487 -8 10 49,247 8,853 656 573 73 68 59,472 781 2,887 1,823 738	1,594 33,418 3,795 3,410 762 1 616 52,220 9,680 845 612 122 49 64,144 1,523 2,611 1,783 860	9 587 54 650 (**) 48 2,834	1,	

		This Month			Fiscal Year	to Date	Prior I	Fiscal Year to	Date
Classification	Gross Outlays	Applicable Receipts	Outlays	Gross Outlays	Applicable Receipts	Outlays	Gross Outlays	Applicable Receipts	Outlays
corps of Engineers:									
Construction	176	;	176	1,476		1,476	826		82
Operation and Maintenance	258		258	2,023		2,023	1,184		1,18
Flood Control and Coastal Emergencies	27	·	27	284	·	284	322		32
Harbor Maintenance Trust Fund							842		84
Rivers and Harbors Contributed Funds	28		28	281		281	306		30
Other	29		29	749		749	853		85
Proprietary Receipts from the Public		. 31	-31		330	-330		331	-33
Intrabudgetary Transactions	(**)		(**)	(**)		(**)	1		
TotalCorps of Engineers	518	31	486	4,813	330	4,483	4,333	331	4,00
Other Defense Civil Programs:									
Military Retirement:									
Payment to Military Retirement Fund				81,192		81,192	79,289		79,28
Military Retirement Fund	4,808		4,808	34,051		34,051	38,128		38,12
Retiree Health Care:									
Payment to Department of Defense Medicare-Eligible Retiree Health Care Fund				5,670		5,670	3,324	·	3,32
Department of Defense Medicare-Eligible Retiree Health									
Care Fund	615		615	6,808		6,808	6,715		6,71
Educational Benefits	24		24	204	·	204	235		23
Other	17		17	182		182	178		17
Proprietary Receipts from the Public		. 2	-2		14	-14		13	-1
Intrabudgetary Transactions	-273		-273	-94,159		-94,159	-86,756		-86,75
TotalOther Defense Civil Programs	5,191	2	5,189	33,948	14	33,934	41,113	13	41,10
Environmental Protection Agency:									
Science and Technology	55	i	55	486		486	487	·	48
Environmental Programs and Management	187	·	187	1,672		1,672	1,662		1,66
State and Tribal Assistance Grants	233		233	2,569		2,569	2,849		2,84
Payment to the Hazardous Substance Superfund	82		82	544	·	544	812		81
Hazardous Substance Superfund	55	;	55	692		692	789		78
Other	29	2	27	230	27	203	173	27	14
Proprietary Receipts from the Public		. 8	-8		100	-100			-3
Intrabudgetary Transactions	-60		-60	-495		-495	-749		-74
Offsetting Governmental Receipts	·····		-2			-17			-1
TotalEnvironmental Protection Agency	582	12	569	5,698	144	5,554	6,023	76	5,94
Executive Office of the President:									
The White House	4		4	36		36	36		3
Office of Management and Budget	7	,	7	62		62	62		6
Unanticipated Needs	2	!	2	41		41	15		1
Other	19)	19	139	(**)	139	144	·	14
Proprietary Receipts from the Public			(**)			(**)			
Intrabudgetary Transactions	(**)		(**)	(**)		(**)	(**)		(*
TotalExecutive Office of the President	33	s (**)	33	279	(**)	279	258	1	25
General Services Administration:									
Real Property Activities	-30		-30	-448		-448	-683		-68
Supply and Technology Activities	185	i	185	-31		-31	105		10
General Activities	19		19	205		205	127		12
Proprietary Receipts from the Public	·····		-41			-90			-10
Intrabudgetary Transactions	(**)		(**)	-5		-5			-
TotalGeneral Services Administration	173	41	132	-280	90	-370	-456	103	-55
nternational Assistance Programs:									
Millennium Challenge Corporation	65	;	65	432		432	456		45
International Security Assistance:									
Foreign Military Financing Program	125	i	125	4,048		4,048	4,054	·	4,05
Economic Support Fund	331		331	3,782		3,782			3,89
Other	76		75	822					60
TotalInternational Security Assistance	531		531	8,651					8,55
Multilateral Assistance:		. ,							
Contribution to the International Development									
-				687		687	1,197		1,19
Association									
Association Other			22	729		729	,		1,33

		This Month			Fiscal Year	to Date	Prior	Date	
Classification	Gross Outlays	Applicable Receipts	Outlays	Gross Outlays	Applicable Receipts	Outlays	Gross Outlays	Applicable Receipts	Outlay
nternational Assistance Programs: - Continued									
Agency for International Development:									
Development Assistance Program	201		201	1,746		1,746	1,689		1,
Assistance for Europe, Eurasia and Central Asia	14		14	96		96	25		
International Disaster Assistance	204		204	1,731		1,731	1,530		1
Operating Expenses	69)	69	905		905	820)	
Other	-13		-13	345	(**)	345	-89) 1	
Proprietary Receipts from the Public		. 1	-1		-5	5		. 2	
Intrabudgetary Transactions	-1		-1	-43		-43	-60		
TotalAgency for International Development	474	1	474	4,779	-5	4,783	3,915	3	3
Overseas Private Investment Corporation:									
Overseas Private Investment Corporation Accounts	11	24	-13	68	113	-45	455	5 109	
Proprietary Receipts from the Public		40	-16		400	-169			
TotalOverseas Private Investment Corporation	11		-29	68		-214	455		
	32		32	268		265	247		
Peace Corps	32	()		208			128		
Allton Color Programs							120		
Military Sales Program:	1 0 0 0		1 900	10.000		40.000	10 007	,	40
Foreign Military Sales Trust Fund	1,826		1,826 -70	18,022 20		18,022 -223	19,337 28		19
Other	-2	4.050			40.000			~~ ~~~	00
Proprietary Receipts from the Public			-1,956			-18,382			-22
Dther	10		10	72		71	68		
TotalInternational Assistance Programs	2,970	2,065	905	33,729	18,914	14,814	35,737	23,110	12
ational Aeronautics and Space Administration:									
Science	533		533	3,650		3,650	3,336		3
Aeronautics	57		57	419		419	387		
Exploration	358		358	2,652		2,652	2,864		2
Cross Agency Support	270		270	1,817		1,817	1,736		
Space Operations	361		361	2,977		2,977	3,262		3
Other	112		112	894		894	750		
Proprietary Receipts from the Public		. (**)	(**)		1	-1			
ntrabudgetary Transactions	-1		-1	-2		-2	(**)		
FotalNational Aeronautics and Space Administration	1,689	(**)	1,689	12,407	1	12,406	12,334	3	12
ational Science Foundation:									
Research and Related Activities	414	·	414	3,488		3,488	3,303		3
Education and Human Resources	70)	70	547		547	557	·	
Other	34	·	34	406		406	349		
Proprietary Receipts from the Public		. 1	-1		28	-28		. 17	
otalNational Science Foundation	519) 1	517	4,441	28	4,413	4,209	17	4
ffice of Personnel Management:									
Government Payment for Annuitants, Employees Health and									
Life Insurance Benefits	1,089		1,089	8,406		8,406	8,031		8
Postal Service Retiree Health Benefits Fund	292		292	2,299		2,299			
Civil Service Retirement and Disability Fund	6,923		6,923	55,818		55,818	55,304		55
Employees Life Insurance Fund	267		-2			-43	1,958		
Employees and Retired Employees Health Benefits Fund	4,361		31	33,627		-1,374	33,051		
Dther	31		31	93		93	-175		
Proprietary Receipts from the Public		(++)	(**)		0	-3			
ntrabudgetary Transactions:		. ()	()		U U	0		•	
Postal Service Contributions				-734	·	-734	-751		
Civil Service Retirement and Disability Fund:	·····	• •••••		104	•••••	704	101		
Other	-3	1	-3	-27		-27	-28	1	
otalOffice of Personnel Management	12,960		8,361	101,514		64,435	97,388		6
		4,000	0,001	101,014			57,500		
nall Business Administration:	50	(**)	50	202	(**)	202	45		
calaries and Expenses	50	. ,	50	393	. ,	393	45		
Business Loans Program	(**)		(**)	11		8	438		
Disaster Loans Program	7	. ,	7		. ,	98	225		
Other	19		17	158		146	152		
Proprietary Receipts from the Public			1			1			-1
ntrabudgetary Transactions	1		1	1		1	1		
otalSmall Business Administration	77	1	77	662	14	647	861	1,666	
ocial Security Administration:									
Payments to Social Security Trust Funds	19)	19	28,002		28,002	23,543		23
Supplemental Security Income Program	5,212		5,212	34,799		34,799	39,393		39

		This Month		Current	Fiscal Year	to Date	Prior Fiscal Year to Date		
Classification	Gross Outlays	Applicable Receipts	Outlays	Gross Outlays	Applicable Receipts	Outlays	Gross Outlays	Applicable Receipts	Outlays
ocial Security Administration: - Continued Federal Old-Age and Survivors Insurance Trust Fund (Off-Budget):									
Benefit Payments	66,269		66,269	524,117		524,117	505,403		505,4
Administrative Expenses	283		283	2,376		2,376	2,331		2,3
TotalFederal Old-Age and Survivors Insurance Trust Fund (Off-Budget)	66,552		66,552	526,493		526,493	507,734		507,7
Federal Disability Insurance Trust Fund (Off-Budget):									
Benefit Payments	11,907	· ·····	11,907	95,190		95,190	95,547	·	95,5
Administrative Expenses	229		229	1,709		1,709	1,784		1,7
TotalFederal Disability Insurance Trust Fund (Off-Budget)	12,136		12,136	96,899		96,899	97,330		97,3
Other	21		21	102		102	123		1
Proprietary Receipts from the Public:									
On-Budget		275	-275		1,768	-1,768		1,714	-1,7
Off-Budget	·····	8	-8		64	-64		58	-
ntrabudgetary Transactions: Off-Budget ¹	-19		-19	-28,001		-28,001	-23,542	·····	-23,5
TotalSocial Security Administration	83,921	283	83,638	658,294	1,832	656,462	644,582	1,773	642,8
dependent Agencies:									
Broadcasting Board of Governors	54	. (**)	54	466	(**)	466	467	· (**)	4
Bureau of Consumer Financial Protection	44		44	435		435	432		4
Corporation for National and Community Service	75	(**)	75	640		639	631		e
Corporation for Public Broadcasting				445		445	484	·	4
District of Columbia:									
Courts	31		31	215	(**)	215	191	(**)	1
General and Special Payments	20	. ,	20	356		321	436		3
Equal Employment Opportunity Commission	26		26			236	236		
Export-Import Bank of the United States	8		8	19	7	12	34	1,651	-1,6
Federal Communications Commission:	007		007	0.004		0.004	0.040		0.0
Universal Service Fund Spectrum Auction Program Account	897		897	6,624 (**)		6,624 (**)	6,648 (**)		6,6
Other			 19	164		146			1
Federal Deposit Insurance Corporation:			10				100		
Deposit Insurance Fund	2,318		2,318	-4,087		-4,087	-6,647	·	-6,6
FSLIC Resolution Fund	(**)		-1	(**)		-9	516		5
TotalFederal Deposit Insurance Corporation	2,318		2,317	-4,087	10	-4,097	-6,131	1	-6,1
Federal Drug Control Programs	23		23			253	156		1
Federal Housing Finance Agency	21		21	171		171	162		1
nstitute of Museum and Library Services	16		16		(**)	138			1
ntelligence Community Management Account	57		57	339		339	204		2
_egal Services Corporation				225		225	219		2
National Archives and Records Administration	29	3	26	275	14	262	268	13	2
National Credit Union Administration	242		-271	717		-3,473	1,014		-1,8
National Endowment for the Arts	16	. ,	16		()	100	96		
National Endowment for the Humanities	9	• •	9			93		. ,	
National Labor Relations Board	21	. ,	21	178	()	178	178	• • •	
Nuclear Regulatory Commission	73	101	-28	611	603	8	649	660	
Postal Service: Off-Budget:									
Public Enterprise Funds	5,134	6,474	-1,339	53,320	56,376	-3,057	56,969	59,023	-2,0
Other				151		151	264		2,0
Other	111		111	111		111	96		-
Railroad Retirement Board:									
Federal Windfall Subsidy	2		2	16		16	19		
Federal Payments to the Railroad Retirement Accounts	(**)		(**)	535		535	586		Ę
Railroad Unemployment Insurance Trust Fund:									
Benefit Payments	7	·	7	78		78	92		
Transfer To Administrative Funds	1		1	10		10	11		
Rail Industry Pension Fund:									
Benefit Payments	444		444	3,538		3,538	3,468		3,4
OASDI Certifications	(**)		(**)	-2		-2	-1		

		This Month			Fiscal Year	to Date	Prior	Fiscal Year to	Date
Classification	Gross Outlays	Applicable Receipts	Outlays	Gross Outlays	Applicable Receipts	Outlays	Gross Outlays	Applicable Receipts	Outlays
dependent Agencies: - Continued									
Other	(**)		(**)	(**)		(**)	(**)		(
National Railroad Retirement Investment Trust: Administrative Expenses	1		1	40)	40	49		
Transfers to the Railroad Retirement Trust Funds from the National Railroad Retirement Investment Trust	56		56	1,045		1,045	781		7
Railroad Social Security Equivalent Benefit Account: Benefit Payments	594	·	594	4,746	;	4,746	4,720		4,7
Transfer To Administrative Funds Other	(**)		1 (**)	19 (**)		19 (**)	-7)	.,.
Proprietary Receipts from the Public		007	-287		1	-1,899	-7		-4
Intrabudgetary Transactions:					,	,			
Other	-57		-57	-1,581		-1,581	-1,367		-1,:
TotalRailroad Retirement Board	1,052		765	8,490	1,899	6,591	8,418	441	7,9
Securities and Exchange Commission	141	. ,	141	631		630	642		
Smithsonian Institution	81	()	81	666	()	666	651	()	(
Tennessee Valley Authority Other	3,180 213		110 148	31,907 2,832		-157 2,243	28,645 2,171		1,7
TotalIndependent Agencies	13,915		3,397	106,726		10,915	104,645		11,
ndistributed Offsetting Receipts:				•		,			
Other Interest	·····	(**)	(**)		. (**)	(**)		. (**)	
Employer Share, Employee Retirement: Department of Health and Human Services:									
Federal Hospital Insurance Trust Fund: Federal Employer Contributions	-310		-310	-2,464		-2,464	-2,363		-2,
Postal Service Employer Contributions	-57		-57	-452		-452	-434		
Department of State:									
Foreign Service Retirement and Disability Fund	-27	·	-27	-231		-231	-235		-
Other Defense Civil Programs: Military Retirement Fund	-1,436		-1,436	-18,762		-18,762	-19,653	·	-19,
Department of Defense Medicare-Eligible Retiree Health	1,400	· ·····	1,400						
Care Fund Office of Personnel Management:	•••••	•••••		-7,165	·	-7,165	-6,825		-6,8
Civil Service Retirement and Disability Fund Social Security Administration:	-2,344	·	-2,344	-19,841		-19,841	-19,233	·	-19,2
Federal Old-Age and Survivors Insurance Trust Fund:									
Federal Employer Contributions	-1,233		-1,233	-9,196	i	-9,196	-9,028		-9,
Federal Disability Insurance Trust Fund:	004		004	0.470		0.470	4.000		
Federal Employer Contributions Other	-291 (**)		-291 (**)	-2,172		-2,172	-1,920 -2		-1,9
TotalEmployer Share, Employee Retirement	-5,698		-5,698	-60,285		-60,285	-59,693		-59,
Interest Received by Trust Funds:			-,			,			,
Judicial Branch:									
Judicial Survivors Annuity Fund Department of Health and Human Services:	-2		-2	(**)		(**)	6	i	
Federal Hospital Insurance Trust Fund	-12		-12	-3,712		-3,712	-4,041		-4,0
Federal Supplementary Medical Insurance Trust Fund	-33		-33	-1,217	·	-1,217	-1,023		-1,0
Department of Homeland Security: Oil Spill Liability Trust Fund	-12		-12	-31		-31	-27		
Other	-12		-12	-31		-31	-27		
Department of Labor:		•••••							
Unemployment Trust Fund	-47	· · · · · ·	-47	-671		-671	-534		-{
Department of State:									
Foreign Service Retirement and Disability Fund Department of Transportation:	-1		-1	-284		-284	-298		-1
Airport and Airway Trust Fund	-10		-10	-158		-158	-149		-'
Department of Veterans Affairs:									
National Service Life Insurance Fund	-1		-1	-82		-82	-100		-'
United States Government Life Insurance Fund	(**)		(**)	(**)		(**)	(**)		
Corps of Engineers Other Defense Civil Programs:	-26		-26	-66	i	-66	-66	i	
Other Defense Civil Programs: Military Retirement Fund	-1,687		-1,687	-14,607	, <u></u> .	-14,607	-5,620		-5,
Educational Benefits Fund	-6		-1,007	-14,007		-36	-3,020		
Armed Forces Retirement Home	(**)		(**)	(**)		(**)	-2		
	-1		-1	-25		-25	-21		
Environmental Protection Agency	- 1			=0		=0			

	1	[\$ millio	nsj						_
		This Month		Current	Fiscal Year	to Date	Prior F	iscal Year to	Date
Classification	Gross Outlays	Applicable Receipts	Outlays	Gross Outlays	Applicable Receipts	Outlays	Gross Outlays	Applicable Receipts	Outlays
Undistributed Offsetting Receipts: - Continued									
Social Security Administration:									
Federal Old-Age and Survivors Insurance Trust Fund	-54		-54	-42,741		-42,741	-44,664		-44,664
Federal Disability Insurance Trust Fund	-14		-14	-802		-802	-866		-866
Independent Agencies:									
Railroad Retirement Board	-3		-3	-19		-19	-34		-34
Other	-2		-2	-11		-11	-10		-10
Other	-75		-75	-310		-310	-152		-152
TotalInterest Received by Trust Funds	-1,989		-1,989	-78,052		-78,052	-71,948		-71,948
Rents and Royalties on the Outer Continental Shelf Lands		519	-519		2,155	-2,155		1,597	-1,597
Spectrum Auction Proceeds							-8,101		-8,101
TotalUndistributed Offsetting Receipts	-7,687	519	-8,206	-138,337	2,155	-140,492	-139,742	1,597	-141,339
Total Outlays	360,795	31,951	328,844	2,894,016	292,004	2,602,013	2,825,376	280,709	2,544,667
Total On-Budget	278,583	25,469	253,114	2,300,065	235,563	2,064,502	2,243,099	221,627	2,021,473
Total Off-Budget	82,212	6,482	75,730	593,951	56,441	537,511	582,277	59,082	523,195
Total Surplus (+) or Deficit (-)			-88,426			-432,853			-405,413
Total On-Budget			-81,701			-457,911		-	-413,266
Total Off-Budget			-6,725			+25,058		=	+7,853

MEMORANDUM

Receipts Offset Against Outlays (In Millions)

Current Fiscal Year to	Comparable Period Prior
Date	Fiscal Year
131,072	123,263
496,995	540,349
8,641	16,186
636,708	679,798
	Date 131,072 496,995 8,641

1 Includes FICA and SECA tax credits, non-contributory military service credits, special benefits for the aged and credit for the unnegotiated OASI benefit checks. Note: Details may not add to totals due to rounding.

... No Transactions

(**) Less than absolute value of \$500,000

	[\$ millio	•				
Assets and Liabilities Directly Related to	(-) denote	let Transactions es net reduction o ty or asset accou			ccount Balances urrent Fiscal Year	
Budget Off-Budget Activity	This Month	Fiscal Year		Beginn	-	Close of
		This Year	Prior Year	This Year	This Month	This Month
Liability Accounts:						
Borrowing from the Public:						
Treasury Securities, Issued Under General Financing Authorities:						
Debt Held by the Public	5,632	125,553	762,455	14,173,423	14,293,344	14,298,97
Intragovernmental Holdings	-5,819	146,944	352,378	5,400,021	5,552,785	5,546,96
Total Treasury Securities Outstanding	-187	272,497	1,114,834	19,573,445	19,846,129	19,845,94
Plus Premium on Treasury Securities	-319	-2,079	-1,137	32,989	31,229	30,91
Less Discount on Treasury Securities	276	3,145	3,420	93,382	96,251	96,52
Total Treasury Securities Net of Premium and Discount	-783	267,273	1,110,276	19,513,050	19,781,106	19,780,32
Agency Securities, Issued Under Special Financing Authorities (See			.,,		, ,	
Schedule B; for Other Agency Borrowing, See Schedule C)	140	-8	419	24,367	24,219	24,35
Total Federal Securities	-643	267,265	1,110,695	19,537,417	19,805,326	19,804,68
	-043	201,203	1,110,095	19,007,417	13,003,320	19,004,00
Deduct:						
Federal Securities Held as Investments of Government Accounts	5 000	4 40 500	0.17.100	E 005 000	10 101	F F 40.00
(See Schedule D)	-5,863	146,598	347,496	5,395,699	5,548,161	5,542,29
Less Discount on Federal Securities Held as Investments of						
Government Accounts	-86	-601	1,524	26,706	26,192	26,10
Net Federal Securities Held as Investments of Government						
Accounts	-5,777	147,199	345,971	5,368,993	5,521,969	5,516,19
Total Borrowing from the Public	5,134	120,066	764,724	14,168,425	14,283,357	14,288,49
Accrued Interest Payable to the Public	-28,047	-8,682	-7,919	57,122	76,487	48,44
Allocations of Special Drawing Rights	470	-406	-30	49,294	48,419	48,88
Uninvested Balances, Deposit Funds	35,059	195,883	-210,865	15,728	176,552	211,61
Miscellaneous Liability Accounts (Includes Checks Outstanding Etc.)	-4,955	1,601	3,467	8,840	15,396	10,44
Total Liability Accounts	7,660	308,462	549,376	14,299,409	14,600,211	14,607,87
Asset Accounts (Deduct)			·			
Cash and Monetary Assets:						
U.S. Treasury Operating Cash:						
Federal Reserve Account ¹	-82,754	-163,481	99,700	353,312	272,585	189,83
Balance	-82,754	-163,481	99,700	353,312	272,585	189,83
	-02,754	-100,401	33,700	555,512	272,505	109,00
Special Drawing Rights:	= 0.0			=0.0=1	10.000	=
Total Holdings	500	309	-26	50,054	49,863	50,36
SDR Certificates Issued to Federal Reserve Banks				-5,200	-5,200	-5,20
Balance	500	309	-26	44,854	44,663	45,16
Reserve Position on the U.S. Quota in the IMF:						
U.S. Subscription to International Monetary Fund:						
Direct Quota Payments			57,205	111,629	111,629	111,62
Maintenance of Value Adjustments	1,104	-954	97	4,215	2,158	3,26
Letter of Credit Issued to IMF	147	1,100	-58,429	-107,481	-106,528	-106,38
Dollar Deposits with the IMF	-41	-36	-129	-309	-304	-34
Receivable/Payable (-) for Interim Maintenance of Value						
Adjustments	-1,001	884	-158	1,515	3,400	2,39
Balance	208	994	-1,414	9,570	10,355	10,56
Loans to International Monetary Fund		-431	-1,633	9,377	8,946	8,94
Other Cash and Monetary Assets	-64	48	67	25,542	25,655	25,59
Total Cash and Monetary Assets	-82,110	-162,561	96,694	442,654	362,204	280,09
Non-Federal Securities of the National Railroad Retirement	- , -	- ,	,	,	,	,
Investment Trust	154	665	-176	23,962	24,473	24,62
Net Activity, Guaranteed Loan Financing (See Schedule E) Net Activity, Direct Loan Financing (See Schedule E)	-635 1,133	1,793 33,917	10,920 35,413	27,550 1,227,096	29,977 1,259,880	29,34 1,261,01
Miscellaneous Asset Accounts	692		-362	-1,230	-179	1,201,01
		1,742				
Total Asset Accounts	-80,766	-124,444	142,488	1,720,032	1,676,355	1,595,58
Excess of Liabilities (+) or Assets (-)	88,426	432,905	406,888	12,579,376	12,923,856	13,012,28
Transactions Not Applied to Current Year's Surplus or Deficit (See Schedule A for Details)		-53	-1,475		-53	-5
Total Budget and Off-Budget Federal Entities (Financing of Deficit (+) or Disposition of Surplus (-))	88,426	432,853	405,413	12,579,376	12,923,803	13,012,22
	,	- ,	,		,,	,- ,

1 Major sources of information used to determine Treasury's operating cash balance include Federal Reserve Banks, Treasury Regional Finance Centers, Internal Revenue Service Centers, various electronic systems, and information on the Public Debt. Information is presented on a modified cash basis. Deposits are

reflected as received and withdrawals are reflected as processed.

Note: Details may not add to totals due to rounding.

... No Transactions

Table 6. Schedule A-Analysis of Change in Excess of Liabilities of the U.S. Government, May 2017 and Other Periods

	[\$ millions]		
Classification	This Month	Fiscal Yea	r to Date
Classification		This Year	Prior Year
Excess of Liabilities Beginning of Period: Based on Composition of Unified Budget in Preceding Period Adjustments During Current Fiscal Year for Changes in Composition of	12,923,856	12,580,299	11,992,531
Unified Budget: Revisions by Federal Agencies to the Prior Budget Results Excess of Liabilities Beginning of Period (Current Basis)		-923 12,579,376	1,028
Budget Surplus (-) or Deficit: Based on Composition of Unified Budget in Prior Fiscal Year	88,426	432,853	405,413
Total Surplus (-) or Deficit (Table 2)	88,426	432,853	405,413
Total-On-Budget (Table 2)	81,701	457,911	413,266
Total-Off-Budget (Table 2)	6,725	-25,058	-7,853
Transactions Not Applied to Current Year's Surplus or Deficit: Premium/Discount on Buyback of U.S. Treasury Securities		(**)	(**)
Reclassification of Aged Unreconciled Accounts			632
Other		53	843
Total-Transactions Not Applied to Current Year's Surplus or Deficit Excess of Liabilities Close of Period	13,012,282	53 13,012,282	1,475 12,400,447

Note: Details may not add to totals due to rounding. ... No Transactions

(**) Less than absolute value of \$500,000

Table 6. Schedule B-Securities Issued by Federal Agencies Under Special Financing Authorities, May 2017 and Other Periods

Classification	(-) de	ions] Net Transactions enotes net reduct liability accounts	ion of	Account Balances Current Fiscal Year				
Classification	This Month	Fiscal Ye	ar to Date	Begini	Close of			
		This Year	Prior Year	This Year	This Month	This Month		

Agency Securities, Issued Under Special Financing Authorities:

Obligations Guaranteed by the United States, Issued By:						
Department of Housing and Urban Development:						
Federal Housing Administration				19	19	19
Obligations Not Guaranteed by the United States, Issued By:						
Legislative Branch:						
Architect of the Capitol	1	-3	-3	98	95	95
Independent Agencies:						
Federal Communications Commission				(**)	(**)	(**)
National Archives and Records Administration	·····	-11	-10	75	64	64
Tennessee Valley Authority	139	6	431	24,175	24,042	24,181
Total Agency Securities	140	-8	419	24,367	24,219	24,359

Note: Details may not add to totals due to rounding.

(**) Less than absolute value of \$500,000

... No Transactions

Table 6. Schedule C (Memorandum)-Federal Agency Borrowing Financed Through the Issue of Treasury Securities,May 2017 and Other Periods

Classification	This Month	Fiscal Year	to Date	Beginni	ng of	
		This Year	Prior Year	This Year	This Month	Close of This Month
		This fear	Prior tear	This rear	This Wonth	
prrowing from the US Treasury:						
Department of Agriculture:						
Farm Service Agency:						
Commodity Credit Corporation	-585	-5,498	6,855	14,938	10,025	9,4
Agricultural Credit Insurance Fund	223	872	-150	9,799	10,449	10,6
Farm Storage Facility Loans	(**)	188	61	878	1,066	1,0
Apple Loans Fund				(**)	(**)	(
Emergency Boll Weevil Loan Fund				5	5	
Rural Housing Service:						
Rural Housing Insurance	78	519	501	16,587	17,029	17,1
Rural Community Facility Loans Fund	198	596	141	7,226	7,625	7,8
Multifamily Housing Revitalization Loan Account	5	10	-1	317	322	3
Rural Business - Cooperative Service:						
Rural Business and Industry Loans		-42	-37	71	30	
Rural Development Loan Fund	1	-11	-24	298	286	2
Rural Economic Development Loan Fund	2	-55	-9	247	190	1
Renewable Energy Guaranteed Loan Account		-2	(**)	4	2	
Rural Microenterprise Investment Loans		(**)	-1	31	31	
Biorefinery Assistance Loan Account		50		3	53	
Rural Utilities Service:				-		
Rural Water and Waste Disposal Fund	42	-618	-444	13,153	12,493	12,5
Rural Electrification and Telecommunications Fund	17	-2,528	-2,635	10,062	7,516	7,5
Rural Telephone Bank	(**)	-38	-35	213	175	7,0
Distance Learning and Telemedicine Program		30	-246	1,157	1,187	1,1
					636	
Foreign Agricultural Service				636	030	6
Department of Commerce:						
National Oceanic and Atmospheric Administration:	1	-	4.4	475	470	
Fisheries Finance	1	5	44	475	479	4
Department of DefenseMilitary Programs:		=0			(000	
Family Housing Improvement Loans		50	85	1,630	1,680	1,6
Department of Education:						
College Housing and Academic Facilities Loans				25	25	
Federal Direct Student Loans	18,000	117,598	98,923	1,024,453	1,124,051	1,142,0
Teach Grant Loans	7	53	56	713	760	7
Temporary Student Loan Purchase Authority		-888	-469	57,925	57,038	57,0
Federal Family Education Loans		·····		43,254	43,254	43,2
Department of Energy:						
Bonneville Power Administration Fund			55	4,759	4,759	4,7
Western Area Power Administration - Recovery Act				97	97	
Advanced Technology Vehicles Manufacturing Loans	-7	-7		37	37	
Title 17 Innovative Technology Loans	7	21	55	316	330	3
Department of Health and Human Services:						
Consumer Operated and Oriented Plan		-392	53	1,117	725	7
Consumer Operated and Oriented Plan Program Contingency Fund		-82	49	293	211	2
Department of Homeland Security:						
National Flood Insurance Fund		1,600		23,000	24,600	24,6
Disaster Assistance Loan Fund	(**)	(**)	(**)	17	17	,
Department of Housing and Urban Development:	()	()	()			
Public and Indian Housing Programs:						
Low-Rent Public Housing - Loans and Other Expenses				116	116	
Native Hawaiian Housing Loans				6	6	
5				0	0	
Housing Programs:				4	4	
Emergency Homeowners' Relief Fund				1	1	0.01
Federal Housing Administration		75	60	30,318	30,393	30,3
Green Retrofit Program for Multifamily Housing-Recovery Act				5	5	
Department of the Interior:						
Bureau of Indian Affairs and Bureau of Indian Education			1	4	4	
			(**)	32	32	
Bureau of Reclamation Loan Fund						
Bureau of Reclamation Loan Fund Assistance to American Samoa Loan Fund		(**)	(**)	9	9	

Table 6. Schedule C (Memorandum)-Federal Agency Borrowing Financed Through the Issue of Treasury Securities,May 2017 and Other Periods - Continued

		Transactions		Account Balances Current Fiscal Year				
Classification	This Month	Fiscal Yea This Year	r to Date Prior Year	Beginn This Year	ing of This Month	Close of This Month		
		This feat		This real				
Borrowing from the US Treasury: - Continued								
Department of State:								
Repatriation Loans		1	1	4	5			
Department of Transportation:								
Federal Highway Administration:								
Transportation Infrastructure Finance and Innovation Fund	195	2,313	1,206	9,792	11,911	12,10		
Federal Railroad Administration:		(00	10	4 070	1 0 0 5			
Railroad Rehabilitation and Improvement Loan Fund		130	40	1,076	1,205	1,20		
Other				(**)	(**)	(*		
Department of the Treasury:								
Departmental Offices:	(**)	2	3	60	71	7		
Community Development Financial Institutions Fund	(**)		-108	69 6,018	6,018	7 6,01		
Temporary Credit and Liquidity Program		-289	-108	469	181	18		
Troubled Asset Relief Program	•••••			469	462	46		
Small Business Lending Financing Fund Federal Financing Bank Revolving Fund	303	1,477	-408	59,043	60,216	60,51		
Department of Veterans Affairs:	505	1,477	-+00	55,045	00,210	00,51		
Veterans Housing Benefit Program Fund		22	-38	500	522	52		
Native American Veteran Housing Fund		6	-30	67	73	52		
Vocational Rehabilitation Loan Fund		2	3	1	3	1		
Corps of Engineers:		2	0	•	0			
Washington Aqueduct		(**)	(**)	1	1			
International Assistance Programs:		()	()					
International Security Assistance:								
Foreign Military Loan Program				2,457	2,457	2,45		
Military Debt Reduction				41	41	4		
Agency for International Development:								
International Debt Reduction				410	410	41		
Development Credit Authority Loan Fund		-2		3	1			
Overseas Private Investment Corporation	116	799	420	2,491	3,173	3,29		
International Monetary Programs			-7,197			, 		
Small Business Administration:								
Business Loan Fund		8	284	1,928	1,935	1,93		
Disaster Loan Fund		500	448	6,092	6,592	6,59		
Independent Agencies:								
Export-Import Bank of the United States		1,435	2,541	25,022	26,456	26,45		
National Credit Union Administration		-1,000	-1,300	1,000				
Presidio Trust				45	45	4		
Railroad Retirement Board:								
Social Security Equivalent Benefit Account	305	2,665	2,498	3,577	5,936	6,24		
Smithsonian Institution:								
John F. Kennedy Center Parking Facilities				20	20	2		
Total Borrowing from the US Treasury	18,909	119,576	101,323	1,389,173	1,489,841	1,508,74		
Borrowing from the Federal Financing Bank:				i.				
Department of Agriculture:								
Rural Utilities Service:								
Rural Electrification and Telecommunications Fund	261	984	1,215	43,339	44,062	44,32		
Department of Education:								
Historically Black College and University Capital Financing								
Fund	1	76	41	1,436	1,511	1,51		
Department of Energy:								
Advanced Technology Vehicles Manufacturing Loans		-325	-325	3,860	3,534	3,53		
Title 17 Innovative Technology Loans		-92	29	11,539	11,447	11,44		
Department of Health and Human Services:								
Health Maintenance Organization Loan and Loan Guarantee Fund				(**)	(**)	(*		
Department of Housing and Urban Development:								
Housing Programs:								
Federal Housing Administration	27	239	231	554	766	79		
Department of the Treasury:								
Departmental Offices:								
Community Development Financial Institutions Fund	7	97	93	328	417	42		
Department of Veterans Affairs:								
Guaranteed Transitional Housing Loans for Homeless Veterans		(**)	(**)	4	4			
Independent Agencies:								
Postal Service			·····	15,000	15,000	15,00		
Total Borrowing from the Federal Financing Bank	296	980	1,284	76,058	76,742	77,03		

Note: This table includes lending by the Federal Financing Bank accomplished by

the purchase of agency financial assets, by the acquisition of agency debt securities, and by direct loans on behalf of an agency. The Federal Financing Bank borrows from Treasury and issues its own securities and in turn may loan these funds to agencies in lieu of agencies borrowing directly through Treasury or issuing their own securities.

or issuing their own sec

... No Transactions

24

(**) Less than absolute value of \$500,000

Table 6. Schedule D-Investments of Federal Government Accounts in Federal Securities, May 2017 and Other Periods

[\$ millions]

	Not P	urchases or Sales	Securities Held as Investments						
Classification			.,	Current Fiscal Year					
	This Month	Fiscal Yea This Year	Prior Year	Beginni Thio Yoor	ng of This Month	Close of			
		This Year	Prior Year	This Year	I his Month	This Month			
Federal Funds:									
Department of Agriculture	-4	-4	12	194	194	19			
Department of Commerce		3	3		3				
Department of DefenseMilitary Programs: Defense Cooperation Account				8	8				
Department of Energy		507	 194	55.396	55.817	55,90			
Department of Health and Human Services		574	3,874	571	1,145	1,14			
Department of Homeland Security		-1,039	634	1,039					
Department of Housing and Urban Development:		,		,					
Housing Programs:									
Federal Housing Administration Fund	875	7,536	18,239	36,441	43,103	43,97			
Government National Mortgage Association:									
Guarantees of Mortgage-Backed Securities	10	-1,301	-190	15,954	14,643	14,65			
Department of the Interior	48	874	887	8,206	9,032	9,08			
Department of Labor	-279	2,776	3,575	23,734	26,789	26,51			
Department of State:									
Foreign Service Retirement and Disability Fund	(**)	4	2	4	7				
Other		15			15	1			
Department of Transportation	12	318	(**)	1,920	2,226	2,23			
Department of the Treasury	8	-751	-2,394	25,485	24,726	24,73			
Department of Veterans Affairs: Veterans Reopened Insurance Fund	-3	-16	-19	144	131	12			
Servicemen'S Group Life Insurance Fund		-10 (**)	(**)	144	131	12			
Other Defense Civil Programs:		()	()	1	1				
Uniformed Services Retiree Health Care Fund	-388	13,185	7,340	213,482	227,056	226,66			
Office of Personnel Management:	000	10,100	7,010	210,102	227,000	220,00			
Postal Service Contributions		-2,086	5,507	51,495	49,409	49,40			
Independent Agencies:		_,	-,		,	,			
Federal Deposit Insurance Corporation:									
Deposit Insurance Fund	-2,326	4,216	6,715	71,524	78,066	75,74			
FSLIC Resolution Fund	1	9	(**)	828	836	83			
Federal Housing Finance Agency	-16	70	63	60	146	13			
National Credit Union Administration	327	2,431	561	12,961	15,064	15,39			
Postal Service	560	2,318	2,045	8,527	10,285	10,84			
Tennessee Valley Authority	(**)	(**)	(**)	25	25	2			
Other									
Treasury Securities	-222	-388	-74	18,138	17,972	17,75			
Other	16	356	66	12,524	12,864	12,88			
Total Treasury Securities	-1,296	29,607	47,041	558,660	589,563	588,26			
Total Federal Funds	-1,296	29,607	47,041	558,660	589,563	588,26			
Trust Funds:									
Legislative Branch:									
Library of Congress	(**)	(**)	2	24	24	2			
United States Tax Court		(**)	(**)	12	12	1			
Other	1	2	2	29	29	3			
Judicial Branch: Judicial Retirement Funds	27	10	70	1 110	4 4 5 9	4.40			
Department of Agriculture	-27	12	73	1,119 6	1,158	1,13			
Department of Commerce				333	333	33			
Department of DefenseMilitary Programs:				000	000	00			
Voluntary Separation Incentive Fund	-4	11	12	154	170	16			
Other	334	225	517	854	746	1,08			
Department of Health and Human Services:						.,00			
Federal Hospital Insurance Trust Fund	-5,622	12,323	2,940	192,209	210,154	204,53			
Federal Supplementary Medical Insurance Trust Fund	-2,186	32,985	18,977	63,336	98,507	96,32			
Other	10	18	103	3,626	3,634	3,64			
Department of Homeland Security	44	561	401	6,862	7,379	7,42			
Department of the Interior	(**)	-9	-1	17	8				
Department of Labor:									
Unemployment Trust Fund	13,789	8,129	13,426	53,776	48,116	61,90			
Other	-12	-14	-12	57	56	4			
Department of State:									

Table 6. Schedule D-Investments of Federal Government Accounts in Federal Securities, May 2017 and Other Periods - Continued

[\$ millions]

Classification	Net F	Purchases or Sales	s (-)	Securities Held as Investments Current Fiscal Year				
Classification		Fiscal Yea	ar to Date	Beginn	ing of	Close of		
	This Month	This Year	Prior Year	This Year	This Month	This Month		
Trust Funds: - Continued								
Other	1	(**)	-2	47	46	47		
Department of Transportation:								
Airport and Airway Trust Fund	15	364	469	13,400	13,749	13,764		
Highway Trust Fund	-1,007	-3,385	67,013	64,629	62,251	61,244		
Department of the Treasury	-85	160	30	2,646	2,891	2,807		
Department of Veterans Affairs:								
General Post Fund, National Homes	-3	-3	-26	106	107	104		
National Service Life Insurance	-77	-451	-464	4,246	3,872	3,795		
United States Government Life Insurance Fund	(**)	-1	-1	4	4	3		
Veterans Special Life Insurance Fund	-16	-73	-68	1,700	1,643	1,627		
Corps of Engineers	126	1,013	123	8,850	9,738	9,864		
Other Defense Civil Programs:								
Military Retirement Fund	-1,643	80,883	68,111	591,046	673,572	671,929		
Other	-15	-124	-131	1,265	1,157	1,141		
Environmental Protection Agency	20	-237	-8	5,298	5,042	5,061		
National Aeronautics and Space Administration		(**)	(**)	16	16	16		
Office of Personnel Management:								
Civil Service Retirement and Disability Fund								
Treasury Securities		-38,558	121,380	887,161	848,603	848,603		
Employees Life Insurance Fund	2	64	944	45,167	45,230	45,232		
Employees and Retired Employees Health Benefits Fund	-31	1,374	556	23,729	25,134	25,103		
Social Security Administration:								
Federal Old-Age and Survivors Insurance Trust Fund	-9,469	7,053	8,517	2,796,712	2,813,234	2,803,765		
Federal Disability Insurance Trust Fund	1,404	15,253	-1,992	45,880	59,730	61,133		
Independent Agencies:								
Harry S Truman Scholarship Foundation	-5	-5	-2	52	52	47		
Japan-United States Friendship Commission			-1	38	38	38		
Railroad Retirement Board								
Treasury Securities	-55	153	-647	2,197	2,405	2,350		
Agency Securities		-2	(**)	4	3	3		
Other			()					
Treasury Securities	-7	-865	131	2,084	1,227	1,220		
Total Treasury Securities	-4,567	116,993	300,454	4,837,035	4,958,595	4,954,028		
Total Agency Securities		-2	(**)	4	3	.,001,020		
Total Trust Funds	-4,567	116,992	300,455	4,837,039	4,958,598	4,954,031		
Grand Total	-5,863	146,598	347,496	5,395,699	5,548,161	5,542,298		
		,	,	-,,•••	-,,.•.	-,,		

Note: Details may not add to totals due to rounding.

Note: Investments are in Treasury securities unless otherwise noted.

... No Transactions

(**) Less than absolute value of \$500,000

Table 6. Schedule E-Net Activity, Guaranteed and Direct Loan Financing, May 2017 and Other Periods

Classification	(-) der	Net Transactions notes net reductio asset accounts	n of		ccount Balances urrent Fiscal Year	
		Fiscal Yea	r to Date	Beginn	ing of	Close of
	This Month	This Year	Prior Year	This Year	This Month	This Month
Sucremented Loop Einspeing Activity						
Guaranteed Loan Financing Activity: Department of Agriculture:						
Farm Service Agency:						
Commodity Credit Corporation Export Fund	-14	-32	-29	243	225	2'
Agricultural Credit Insurance Fund	-4	-15	-25	-223	-235	-23
Natural Resources Conservation Service:						
Agricultural Resource Conservation Demonstration Program				(**)	(**)	(
Rural Housing Service:						
Rural Community Facility Loans	(**)	7	4	-23	-16	-
Rural Housing Insurance Fund	37	179	-8	-6,927	-6,785	-6,7
Rural Business - Cooperative Service:	0	10	22	000		0
Rural Business and Industry Loans	-2	-48	-28	-262	-308	-3
Renewable Energy Guaranteed Loan Account Biorefinery Assistance Loan Account	-1	-19 53	-11 (**)	-32 -16	-50 37	-
Rural Utilities Service:			()	-10		
Rural Water and Waste Disposal Fund		(**)	(**)	-25	-25	-
Department of Commerce:						
General Administration:						
Emergency Oil, Gas, and Steel Account				5	5	
Department of DefenseMilitary Programs		(**)		-80	-80	-
Department of Education:						
Office of Student Financial Assistance:						
Federal Family Education Loans	-709	-3,549	-3,560	34,258	31,419	30,7
Department of Energy:			<i></i>			
Title 17 Innovative Technology Loans		20	71	-158	-138	-1:
Department of Health and Human Services: Health Resources and Services Administration:						
Health Center Loans			(**)	-2	-2	
Health Education Assitance Loans				-70	-70	-
Department of Housing and Urban Development:						
Public and Indian Housing Programs:						
Indian Housing Loans	-1	1	-13	-207	-205	-2
Native Hawaiian Housing Loans	(**)	(**)	(**)	2	2	
Community Planning and Development:						
Community Development Loans		(**)	(**)	-63	-63	-1
Housing Programs:	500	0.000	10.570	40.450	10.1.10	10.7
FHA-Mutual Mortgage Insurance Loans	582	6,269	16,578	12,459	18,146	18,7
FHA-General and Special Risk Fund Home Ownership Preservation Entity Fund	33	1,076	-556	-1,351 -17	-308 -17	-2
Government National Mortgage Association:	(**)	(**)	(**)	-17	-17	-
Guarantees of Mortgage-Backed Securities	-174	-1,547	-1,389	7,005	5,631	5,4
Department of the Interior:		1,011	1,000	1,000	0,001	0,1
Bureau of Indian Affairs and Bureau of Indian Education	(**)	-4	-1	-56	-60	-1
Department of Transportation:						
Office of the Secretary:						
Minority Business Resource Center Fund		(**)		(**)	(**)	(
Federal Highway Administration:						
Transportation Infrastructure Finance and Innovation Fund				(**)	(**)	(
Maritime Administration:	(++)	(++)	10			
Maritime Guaranteed Loan (Title XI) Fund	(**)	(**)	-48	-362	-363	-3
Department of the Treasury:						
Departmental Offices: Air Transportation Stabilization Fund				(**)	(**)	(
Troubled Assets Insurance Financing Fund				(**)	(**)	(
Troubled Asset Relief Program	(**)	 (**)	2	-9	-9	(
Department of Veterans Affairs:	()	()	-	5	5	
Veterans Benefits Administration:						
Veterans Housing Benefit Program Fund	-182	399	-877	-10,795	-10,215	-10,3
International Assistance Programs:						
Agency for International Development:						

Table 6. Schedule E-Net Activity, Guaranteed and Direct Loan Financing, May 2017 and Other Periods - Continued

Classification	(-) der	Net Transactions Notes net reductio asset accounts	n of		ccount Balances urrent Fiscal Year	
		Fiscal Yea	r to Date	Beginn	ing of	Close of
	This Month	This Year	Prior Year	This Year	This Month	This Month
Guaranteed Loan Financing Activity: - Continued				000		
Ukraine Export Credit Insurance Fund				-990	-990	-99
Loan Guarantees to Israel Urban and Environmental Credit Guaranteed Loans				-1,332 -47	-1,332 -46	-1,33 -4
Microenterprise and Small Enterprise Development	(**)			-47 (**)	-40	-4
Development Credit Authority Loan Fund	-2	-12	-5	-79	-89	-9
Tunisia Loan Fund		-255		-484	-740	-74
Overseas Private Investment Corporation	-21	41	-46	352	413	39
Small Business Administration:						
Business Loan Fund	-156	-736	498	-1,738	-2,318	-2,47
Independent Agencies:						
Export-Import Bank of the United States	-23	-33	362	-1,425	-1,436	-1,45
Net Activity, Guaranteed Loan Financing	-635	1,793	10,920	27,550	29,977	29,34
Direct Loan Financing Activity:						
Department of Agriculture:						
Farm Service Agency:						
Agricultural Credit Insurance Fund	115	193	321	9,161	9,239	9,35
Farm Storage Facility Loans	-2	-11	-30	752	744	74
Apple Loans Fund		(**)		(**)	(**)	(*1
Emergency Boll Weevil Loan Fund		(**)	(**)	5	5	
Rural Housing Service:						
Rural Community Facility Loans Fund	153	1,088	634	6,105	7,040	7,19
Rural Housing Insurance Fund	-64	-475	-335	15,533	15,123	15,05
Multifamily Housing Revitalization Loan Account	2	21	12	290	308	31
Rural Business - Cooperative Service:	(**)			45		
Rural Business and Industry Loan Fund	(**) -1	-1 -15	-1 -14	15 279	14 266	1 26
Rural Development Loan Fund Rural Economic Development Loan Fund	-1	-13	-14	176	170	16
Rural Microenterprise Investment Loans	- 1 (**)	-7	1	29	30	3
Rural Utilities Service:	()	2	1	25		5
Rural Water and Waste Disposal Loans	-32	-201	-222	11,101	10,932	10,90
Rural Electrification and Telecommunications Fund	136	182	-359	47,328	47,374	47,51
Rural Telephone Bank	-2	-32	-27	177	148	14
Distance Learning and Telemedicine Program	-10	-51	-77	977	936	92
Rural Development Insurance Fund				1,065	1,065	1,06
Foreign Agricultural Service:						
P.L. 480 Direct Loan Fund	-1	-66	-66	555	489	48
International Debt Reduction	-3	-10	-5	-20	-27	-3
Department of Commerce:						
National Oceanic and Atmospheric Administration:						
Fisheries Finance	-2	-25	-28	470	447	44
Department of DefenseMilitary Programs	-7	-3	37	1,630	1,633	1,62
Department of Education:						
Office of Postsecondary Education:						
College Housing and Academic Facilities Loans	(**)	(**)	(**)	4	4	
Historically Black College and University Capital Financing	/***			1.001	4.0-0	4.07
Fund	(**)	80	44	1,291	1,370	1,37
Office of Student Financial Assistance: Federal Direct Student Loans	1 167	10 200	A1 750	975,631	1 014 272	1,015,83
Teach Grant Loans	1,467	40,208 20	41,759 29	975,631	1,014,372 708	1,015,83
Temporary Student Loan Purchase Authority	-860	-6,803	-7,086	86,292	80,349	79,48
Department of Energy:	-000	-0,003	-7,000	00,292	50,549	13,40
Advanced Technology Vehicles Manufacturing Loans		-310	-314	3,774	3,464	3,46
Title 17 Innovative Technology Loans		69	146	10,820	10,798	10,88
Department of Health and Human Services:			110	.0,020	10,100	10,00
Consumer Operated and Oriented Plan		-13	112	605	592	59
Consumer Operated and Oriented Plan Program Contingency Fund		17	64	168	185	18
Department of Homeland Security:						
Disaster Assistance Loan Fund	(**)	-2	-3	-42	-45	-4
Department of Housing and Urban Development:	. /					

Housing Programs:

Table 6. Schedule E-Net Activity, Guaranteed and Direct Loan Financing, May 2017 and Other Periods - Continued

	[\$ millio	1	I			
Classification	(-) der	Net Transactions notes net reductio asset accounts	n of	A Cu		
		Fiscal Yea	r to Date	Beginn	ing of	Close of
	This Month	This Year	Prior Year	This Year	This Month	This Month
		·		·		
Direct Loan Financing Activity: - Continued						
Emergency Homeowners' Relief Fund	(**)	(**)	(**)	(**)	-1	-*
FHA-Mutual Mortgage Insurance Loans		6	(**)	-6	(**)	(**
FHA-General and Special Risk Fund	26	259	263	629	861	887
Green Retrofit Program for Multifamily Housing Fund	(**)	-4	-6	5	2	2
Department of the Interior:			_			
Bureau of Reclamation	-2	-3	-3	33	32	30
Bureau of Indian Affairs and Bureau of Indian Education	(**)	(**)	(**)	4	4	4
Assistance to American Samoa Loan Fund		-1	-1	9	8	8
Department of State:						
Administration of Foreign Affairs:						
Repatriation Loans	(**)	-1	-1	1	(**)	(**
Department of Transportation:						
Federal Highway Administration:						
Transportation Infrastructure Finance and Innovation Fund	195	2,069	935	9,170	11,045	11,240
Tiger Tifia Loan Fund		(**)	(**)	618	618	618
Federal Railroad Administration:						
Railroad Rehabilitation and Improvement Loan Fund	-2	-545	-57	1,052	509	507
Department of the Treasury:						
Departmental Offices:						
Community Development Financial Institutions Fund	7	95	88	396	484	491
GSE Mortgage-Backed Securities Purchase Program				4,613	4,613	4,613
Temporary Credit and Liquidity Program	-67	-1,385	-723	5,658	4,341	4,274
Troubled Asset Relief Program	-62	-386	156	419	95	32
Small Business Lending Program	(**)	-104	-1,919	428	325	325
Bureau of the Fiscal Service				(**)	(**)	(**
Department of Veterans Affairs:				. ,	. ,	
Veterans Benefits Administration:						
Veterans Housing Benefit Program Fund	-3	-40	-73	440	403	400
Native American Veteran Housing Fund	-1	-2	-2	64	63	62
Transitional Housing Loans	(**)	(**)	(**)	(**)	(**)	(**
Vocational Rehabilitation Loan Fund	(**)	(**)	(**)	1	(**)	(**
International Assistance Programs:	()	()	()	•	()	\
International Security Assistance:						
Foreign Military Loan Program	198	1,355	(**)	-73	1,084	1,283
Military Debt Reduction				30	30	30
Agency for International Development:				00	00	
International Debt Reduction	-29	-39	-11	31	21	-8
Overseas Private Investment Corporation	102	397	113	1,765	2,060	2,162
International Monetary Programs			-67	-278	-278	-278
			-07	-278	-210	-270
Small Business Administration: Business Loan Fund	(**)	(**)	-8	160	160	160
Disaster Loan Fund	(**) -32	(**)				
	-32	67	-244	4,928	5,027	4,994
Independent Agencies:	470	4.075	0.070	00.4.44	00.011	00.10
Export-Import Bank of the United States	-178	-1,675	2,376	22,141	20,644	20,46
Federal Communications Commission:			_			
Spectrum Auction Loan Fund	(**)	(**)	3	(**)	(**)	(**
Net Activity, Direct Loan Financing	1,133	33,917	35,413	1,227,096	1,259,880	1,261,013

Note: Details may not add to totals due to rounding.

Note: Federal credit programs provide benefits to the public in the form of direct loans and loan guarantees. This table reflects cash transactions and balances of the nonbudgetary financing fund accounts that result from the disbursement of loans, collection of fees, repayment of principal, sale of collateral, interest, and subsidy received from the credit program accounts at

net present value in accordance with the Credit Reform Act of 1990. Unreimbursed costs such as administrative expenses and subsidy payments are reported on a cash basis and included within each program's budgetary totals in Table 5. ... No Transactions

(**) Less than absolute value of \$500,000

This Page Intentionally Left Blank

Table 7. Receipts and Outlays of the U.S. Government by Month, Fiscal Year 2017

				[\$	nillions]									
Classification	Oct.	Nov.	Dec.	Jan.	Feb.	March	April	May	June	July	Aug.	Sept.	Fiscal Year to Date	Com- parabl Perioc Prior F.
Receipts:														
Individual Income Taxes	121,576	91,724	139,537	197,231	61,251	84,072	249,320	103,981					1,048,691	1,037,7
Corporation Income Taxes	2,277	643	72,811	9,146	2,478	12,879	59,721	5,935					165,890	162,1
Social Insurance and Retirement Receipts:														
Employment and General Retirement	76,312	81,855	86,421	104,695	86,404	95,316	117,523	88,669					737,196	697,
Unemployment Insurance	2,723	3,401	375	4,689	2,833	388	5,109	17,431					36,948	39,
Other Retirement	326	321	399	370	323	342	323	325					2,729	2,
Excise Taxes	5,707	7,231	6,438	5,116	5,362	7,633	4,358	8,123					49,968	52
Estate and Gift Taxes	1,326	1,550	1,931	2,427	1,082	1,976	4,198	2,015					16,504	14
Customs Duties	3,069	2,897	2,846	2,967	2,490	2,667	3,009	2,421					22,367	22,
Viscellaneous Receipts	8,376	10,255	8,446	17,428	9,491	11,310	12,045	11,516					88,867	110
TotalReceipts This Year	221,692	199,875	319,204	344,069	171,713	216,584	455,605	240,418					2,169,160	
(On-Budget)	165.322	139.453	254.986	263.613	104.266	142,186	365.351	171.413					1,606,591	
· - ·		60,422			-	74,397		· · · · ·					562,569	
(Off-Budget)			,	,	,	-								
TotalReceipts Prior Year	211,046	204,968	349,631	313,579	169,147	227,848	438,432	224,604						2,139,
(On-Budget)	155,934	145,440	292,239	237,261	108,015	154,634	354,420	160,264						1,608,
(Off-Budget)	55,112	59,528	57,392	76,318	61,132	73,213	84,012	64,340						531,
utlays:		· · ·	· · ·		· ·									
_egislative Branch	372	429	371	431	320	381	345	348					2,997	2,
Judicial Branch	569	571	721	631	582		572						4,905	
Department of Agriculture:	000	0/1		001	002	010	012	010					1,000	•,
Commodity Credit Corporation	9,667	2,582	1,925	467	-300	-508	-559	-579					12,695	10,
Foreign Agricultural Service	132	2,302	62	278	134	138	219						1,158	
Other	11,642	12,296	10,917	10,774	9,996	10,729	9,189						85,944	
Department of Commerce	641	731	837	957	690	1,800	681	739					7,077	
•		731		957	090	1,000	001	7.59					7,077	
Department of DefenseMilitary Programs:								10.007						
Military Personnel	19,877	11,285	11,380	8,695	10,715	14,450	6,949	,					93,357	
Operation and Maintenance	17,296	18,858	23,757	16,306	19,292	23,342	18,819	21,312					158,982	157
International Reconstruction and Other														
Assistance														
Procurement	6,046	9,558	10,854	7,579	8,314	10,195	8,101	8,141					68,788	
Research, Development, Test, and Evaluation	4,348	5,704	6,501	4,191	4,935	6,483	4,540	6,793					43,495	
Military Construction	651	553	499	528	439	588	495						4,550	
Family Housing	77	97	88	97	93	91	100						723	
Revolving and Management Funds	699	-221	1,142	364	-81	-48	-861	-210					784	
Other	564	-171	-48	-134	-204	-2	-334	-484					-813	
Total Department of DefenseMilitary Programs	49,556	45,663	54,172	37,626	43,502	55,100	37,811	46,434					369,865	370,
Department of Education	1,445	4,717	5,320	8,344	8,011	6,744	5,061	4,873					44,515	47,
Department of Energy	2,243	2,143	2,085	1,943	2,221	2,231	1,968	1,687					16,522	16,
Department of Health and Human Services:														
National Institutes of Health	2,219	2,553	2,786	2,431	2,470	2,725	2,853	2,556					20,592	19,
Centers for Medicare and Medicaid Services:														
Grants to States for Medicaid	30,179	30,467	35,766	29,476	30,990	33,963	28,864	29,756					249,459	242,
Federal Hospital Insurance Trust Fund	15,507	23,540	23,116	24,771	23,502	35,123	15,554	25,334					186,448	188,
Federal Supplementary Medical Insurance														
Trust Fund	15,653	41,787	30,857	31,403	30,516	50,215	15,314	34,467					250,212	251,
Other	33,623	38,269	25,812	30,530	25,753		37,592	26,678					243,540	237,
Administration for Children and Families	4,331	4,060	4,388	4,020	4,555	4,656	4,103	4,333					34,445	33,
Other	-37,816	-40,357	-28,784		-28,511	-31,362	-42,100	-29,623					-274,708	-265,
Department of Homeland Security	4,422	4,104	4,590	4,685	3,479	4,095	2,933						31,368	
Department of Housing and Urban Development	2,971	3,063	4,923	1,307	3,090	3,385	3,257	3,058					25,055	
Department of the Interior	1,062	900	1,182	1,391	877	-17	433						6,782	
Department of Justice	2,285	2,723	2,364	48	4,142		1,253						20,468	
Department of Labor:	-,= 50	,0	,		, _	- ,. · _	,0	-,					,	
Unemployment Trust Fund	2,414	2,811	2,899	3,581	3,328	3,519	2,898	2,803					24,252	25,
Other	-5,419	1,421	1,702	1,551	1,383	1,583	961	1,179					4,361	
Department of State	1,863	2,868	1,872	2,397	1,814	1,969	2,559	2,094					17,436	
	1,000	2,000	1,072	2,007	1,014	1,000	2,009	2,004					17,400	10,
•														
Department of Transportation:	4 054	3 560	3 472	2 366	2 456	2 807	2 761	3 222					24 800	24
Department of Transportation: Highway Trust Fund	4,054	3,569 3,038	3,473 3 139	2,366	2,456	2,897	2,761	3,223 3,002					24,800	
Department of Transportation:	4,054 2,077	3,569 3,038	3,473 3,139	2,366 2,473	2,456 2,535	2,897 3,551	2,761 2,445						24,800 22,260	

Table 7. Receipts and Outlays of the U.S. Government by Month, Fiscal Year 2017 - Continued

- 19	s mil	lions	

Classification Oct. Nov. Dec. Jan. Fab. March April Mary June July Aug. Sage Fab. Photon Photon Collagina - Continued - <td< th=""><th></th><th></th><th></th><th></th><th>[\$</th><th>millions]</th><th></th><th></th><th></th><th></th><th></th><th></th><th></th><th></th><th>-</th></td<>					[\$	millions]									-
Ohm 5,744 5,744 6,444 6,30,65 15,919 13,331 0.076 116,012 112,027 116,012 112,027 116,012 112,027 116,012 112,027 116,012 112,027 116,012 112,027 116,012 112,027 112,027 116,012	Classification	Oct.	Nov.	Dec.	Jan.	Feb.	March	April	Мау	June	July	Aug.	Sept.	Year to	Period
Ohm 5,784 5,784 6,444 6,306 15,819 13,33 8,078 Compartment Swines 557 6,753 11,134 491 6,832 13,837 553 7,110 49,247 52,227 Mintron Swines 6,774 7,523 6,753 6,753 1533 6,694 7,711 58,022 57,713 58,023 56,190 533 6,494 4,403 54,003 54,90 533 6,694 4,035 6,904 6,90 69 </td <td>Outlavs: - Continued</td> <td></td> <td></td> <td></td> <td>•</td> <td></td>	Outlavs: - Continued				•										
Department of Viewares Affairs: 44.27 5.713 5.14 44.27 5.23 7.10 45.27 5.23 7.10 45.27 5.23 7.10 7.10 7.11 7.10 7.11 7.10 7.11 7.10 7.11		5,784	5,404	631	5,964	53,965	15,919	13,331	8,078					109,075	115,422
National Service Life 58 59 69 71 65.3 584 Other 6.74 7.22 0.27 6.40 6.51 7.513 55.30 55.34 4.403 Other Defenses 470 618 6.30 6.51 6.20 670 528 4.463 4.033 4.100 55.54 4.533 4.100 55.54 5.99 5.554 5.99 5.554 5.99 5.554 5.99 5.554 5.99 5.554 5.99	Department of Veterans Affairs:	,	,		,	,	,	,	,					,	,
Other 6.744 7.322 9.073 6.640 7.913 6.640 6.513 7.613 Corpus of Engineers 4.70 618 650 562 620 528 446 4.483 4.030 Cherr Defense Civil Programs 150 4.865 9.44 32 28 500 33 42 4.43 32 28 500 33 42 34 32 28 500 33 42 34 32 28 500 33 42 33 30 42 34 32 28 500 33 407 433 433 200 33 407 433 433 200 33 407 433	Compensation and Pensions	537	6,703	13,134	491	6,882	13,837	553	7,110					49,247	52,220
Corps of Engineers 470 618 62.09 657 528 446 4.033 Cherr Defense Of Intergrams 166 4.865 9.64 1.20 4.56 9.037 612 5,189 3.304 4.11.00 Enviconential Protection Agency 7.27 80.20 878 844 573 591 570 558 5554 5545 5547 573 573 573 573 575 577 575 577 543 577 543 577 543 577 543 577 543 577 543 577 543 577	National Service Life	58	59	69	55	69	81	65	75					533	564
Other berlinse Chill Programs 156 4.865 9.422 1.20 4.986 9.037 -12 5.186 Environmental Protection Agency 7.27 80.2 87.8 84.4 57.3 591 57.0 569 55.54 55.44 57.3 37.0 555 Enventue Office of the President 131 300 42 34 32 28 50 33 Enventue Office of the President 141 147 147 147 57.7 502 531 International Sector Processing 238 52 12 1.1 3 1.029 1.22 31.44 83.55 Agency for Inventional Development 51.4 6.01 6.024 577 6.04 6.121 4.44 31.4 4.42 4.45 6.116 Develop Machine Management 6.33 6.97 6.10 6.016 6.022 6.33 6.52 526.43 53.47 64.77 9.03 7.02 2.21 6.02 6.316 6.52 <td< td=""><td>Other</td><td>6,744</td><td>7,322</td><td>9,073</td><td>6,804</td><td>7,319</td><td>6,640</td><td>6,513</td><td>7,613</td><td></td><td></td><td></td><td></td><td>58,029</td><td>57,543</td></td<>	Other	6,744	7,322	9,073	6,804	7,319	6,640	6,513	7,613					58,029	57,543
Environmental Protection Agency 727 802 878 844 673 501 570 659 5564 5.547 5.564	Corps of Engineers	470		639		520		528							
Executive Office of the Peaker 31 30 42 34 32 28 50 33 273 257 General Services Administration 1.99 17 40 185	_				,	,	,		,						
General Services Administration -199 17 40 -187 40 55 -220 132 International Security Assistance 1.419 1514 008 2.225 661 975 502 531 864 865 Agency for International Development 514 001 402 591 833 428 804 474 4753 351 Other -39 400 745 798 857 167 604 122 -93 2.374 National Administration 1276 1.702 2.212 1.215 1.400 1.584 1.588 12.466 12.32 1.436 1.435 1.436 1.435 1.436 1.435 1.436 1.43	5 ,														
International Assistance Programs: International Assistance Programs: International Assistance Programs: International Assistance Internatestres International Assistance <td></td>															
International Security Assistance 1.419 1.514 908 2.235 561 975 502 531 8.644 8.654 Apperty for International Development 514 601 492 591 883 426 804 474 4.783 3.512 Ablational Science Foundation 514 601 492 591 883 426 804 474 4.783 3.512 Mational Science Foundation 623 544 534 526 540 577 548 517 644.35 61.018 64.378 64.378 61.018 64.328 63.61 64.378 64.435 61.016 64.97 8.544 61.12 65.912 65.316 66.552 526.493 507.744 64.435 61.016 65.922 526.493 507.744 64.435 61.016 65.922 526.493 507.744 64.437 72.94 43.07 93.30.07 2.248 1.218 1.4141 64.435 61.06 5.922 52.18 66.522		-199	17	40	-187	40	55	-270	132					-370	-559
Multiheral Assistance 298 52 12 -1 3 1,029 4 22 1,416 2,533 3,53 3,53 4,26 3,53 4,22 4,733 3,53 4,25 3,53 4,22 4,733 3,53 4,73 3,53 4,74 4,743 3,123 1,620 1,620 1,620 1,620 1,220 2,23 2,231 2,231 1,235 1,236 1,237 1,236 1,237 2,305 7,736 2,305 7,736 2,305 7,736 2,338 4,307 3,307 3,7,745 <t< td=""><td>_</td><td>1 410</td><td>1 5 1 1</td><td>009</td><td>2 225</td><td>EG1</td><td>075</td><td>502</td><td>521</td><td></td><td></td><td></td><td></td><td>9 6 4 4</td><td>0 555</td></t<>	_	1 410	1 5 1 1	009	2 225	EG1	075	502	521					9 6 4 4	0 555
Agency for International Development 514 601 492 591 883 426 604 -122 29 2.214 National Acconsuities and Space Administration 1.276 1.745 7.88 514 540 577 546 517 4.413 4.132 1.869 1.226 1.243 4.413 4.132 1.869 1.226 1.243 4.413 4.132 1.869 1.246 1.414 4.143 4.1408	•														,
Other -39 400 -749 837 -167 604 -122 -29 -2374 National Science Foundation 623 544 534 520 540 517 540 517 544 517 5426 514 544 543 520 543 557 544 543 520 543 557 544 543 567 77 546 577 566 77 566 77 566 77 566 77 566 77 566 77 566 77 566 77 566 77 566 77 566 77 566 77 566 77 566 77 566 77 566 77 566 77 567 77 567 77 567 77 567 77 567 77 567 72 78 77 567 72 78 77 740 78 78 77 747							,								
Independent Agencies: 12.26 1.276 1.276 1.276 1.276 1.276 1.276 1.276 1.231 Difficion of Personnel Management 8.386 8.364 6.817 8.004 8.028 8.361 66.435 61.076 64.435 61.076 64.435 61.076 64.77 8.064 8.228 8.361 66.435 61.076 64.77 8.06 77 648 517 64.77 8.05 65.52 556.433 64.757 64.7 8.05 Pederal Disability Insurance Trust Fund (Off-Budget) 12.189 11.895 11.296 12.266 12.081 12.226 12.285 12.316 96.899 97.330 Other 2.08 4.679 9.006 2.85 4.723 4.342 2.09 4.990 -33.070 37.745 Independent Agencies:														,	,
Indical Science Foundation 623 544 534 529 540 577 548 517 4.413 4.122 Office of Personal Management 8.366 8.366 8.076 8.044 8.282 8.361 64.435 61.016 Scient Security Administration 75 96 94 84 73 83 65 77 Prod (Off-Auger) 65.433 64.957 65.140 66.018 65.652 526.433 507.734 Pederal Disatistic Insurance Trust Fund (Off-Auger) 12.189 11.835 11.838 12.266 12.081 12.225 12.288 12.136 96.899 97.333 Deposit Insurance Fund 63 225 2.529 46 -793 3.026 12.8 2.318 4.067 46.47 Potal Service:															,
Small Business Administration 75 96 94 94 73 83 65 77 Bodel Scouly Administration Federal Old-Age and Survivors Insurance Trust Fund (Off-Budget) 65,433 66,937 66,108 66,018 66,552 526,493 507,734 Pederal Diskhip Insurance Trust Fund (Off-Budget) 12,189 11,895 11,898 12,226 12,081 12,225 12,288 12,138 96,899 97,330 Other 208 4,279 9,008 22,529 4,68 3,3070 3,7,745 Deposit Insurance Fund 63 235 -2,529 46 -793 3,026 12.8 2,318 4,067 4,647 Potits Enterprise Funds 613 3,057 -1705 -243 -1,339 -0,057 -2,054 Other 3	•					'									
Social Security Administration: Federal Old-Alge and Survivors Insurance Trust Fund (Off-Budget) 65,433 64,957 65,140 66,018 65,632 66,319 66,383 66,552 526,493 507,734 Federal Disability Insurance Trust Fund (Off-Budget) 12,189 11,895 11,285 12,266 12,081 12,225 12,268 12,219 96,899 97,330 Other 268 4,679 90,008 225 4,728 8,942 209 4,950 30,070 37,754 Independent Agencies: The Static Resolution Fund 63 -225 -22,529 46 -793 -3,026 128 2,318 -4,087 -6,689 97,330 Other 3 6 143 111 151 226 Other 3 6 .1.43 111 111 151 226 Other 3 6 216 2,72 1693 1,521 2,523 2,523 <td>Office of Personnel Management</td> <td>8,386</td> <td>8,364</td> <td>6,917</td> <td>8,004</td> <td>8,079</td> <td>8,044</td> <td>8,282</td> <td>8,361</td> <td></td> <td></td> <td></td> <td></td> <td>64,435</td> <td>61,016</td>	Office of Personnel Management	8,386	8,364	6,917	8,004	8,079	8,044	8,282	8,361					64,435	61,016
Federal Ols-Åpg and Survivos Insurance Trust Fund 66,433 64,957 65,140 66,018 65,692 66,319 66,383 66,562 526,493 507,734 Pederal Dashilly Insurance Trust Fund 12,189 11,835 11,898 12,266 12,081 12,225 12,268 12,185 96,889 97,330 Other 268 4,679 9,008 255 4,226 2.92 4,950 33,070 3,07,45 Deposit Insurance Fund 63 2.25 -2,529 46 -733 -30,26 128 2,318 -4,067 -6,647 Postal Service: (*) (*) (*) -4 4 (*) (*) -1 -9 515 Postal Service: 3 6 143 111 111 96 Other 47 9 5 705 -2,2054 1,57 5,728 1,62 1,111 111 96 1,111 96 1,111 96 1,111 90 1,157 24,152 1,21 2,816 2,121 5,756 5,904 5,	Small Business Administration	75	96	94	84	73	83	65	77					647	-805
Fund (Off-Budget) 65,433 64,957 65,140 66,618 65,522 62,833 66,552 Pederal Disability Insurance Trust Fund 12,189 11,835 11,898 12,266 12,081 12,225 12,268 12,118 96,899 97,330 Other 268 4,679 9,008 255 4,728 8,942 209 4,950 33,070 37,745 Independent Agencies:	Social Security Administration:														
Federal Disability Insurance Trust Fund (Off-Budget) 12,189 11,835 11,898 12,266 12,128 12,128 12,128 12,268 12,128 12,268 12,128 12,268 12,128 12,268 12,128 13,307 37,730 Other 268 4,579 9,008 285 4,728 8,942 209 4,950 Depost Insurance Fund 63 -295 -5,259 46 -793 -3,026 128 2,318 Postal Service: (""""""""""""""""""""""""""""""""""""	-														
(Off-Budger) 12,189 11,835 11,896 12,266 12,265 12,255 12,265 12,255 12,265 12,255 12,265 12,255 12,265 12,255 12,365 12,375 14,97 13,075 14,97 14,37 14,37 14,37 14,37 14,37 14,37 14,37 12,957 14,97 14,111 111 111 111 111 111 111 111 111 111 111 111 111 111 111 111 115 12,224 14,373 1,164 2,199 1,765 2,590 1,657 1,567 16,77 16,77 16,757 16,77 16,757 16,77 <		65,433	64,957	65,140	66,018	65,692	66,319	66,383	66,552					526,493	507,734
Other 268 4,679 9,008 285 4,728 8,942 209 4,950 Independent Agencies: Deposit Insurance Fund 63 -295 -2,529 46 -793 -3,026 128 2,318 -4,087 -6,647 PstLi Service: (") (") -4 -4 (") (") -1 -9 515 Potic Enterprise Funds 213 -705 -17 90 -351 -705 -243 1,339 -3,057 -2,054 Other 3 6 143 111 111 264 Other 47 95 -143 111 111 111 264 Other 1,749 2,816 2,727 3,523 2,092 1,693 1,164 2,199 17,963 18,662 Undistribute Offsetting Receipts: - - - - - - <t< td=""><td>-</td><td></td><td></td><td></td><td></td><td></td><td></td><td></td><td></td><td></td><td></td><td></td><td></td><td></td><td></td></t<>	-														
Independent Agencies: -295 -2,529 46 -793 -3,026 128 2,318 -4,087 -6,647 PsbLC Resolution Fund (*) (*) (*) (*) -1 -9 515 Postal Service: -		,						,							,
Deposit Insurance Fund 63 285 2,529 46 -793 -3,026 128 2,318 -4,087 -6,647 PSLIC Resolution Fund (") (") -4 4 (") (") -1 -9 515 Off-Budget: - - - - - - - - - - - - - - - 9 515 -		268	4,679	9,008	285	4,728	8,942	209	4,950					33,070	37,745
FSLC Resolution Fund (**) <td< td=""><td></td><td>63</td><td>205</td><td>2 5 2 0</td><td>46</td><td>703</td><td>3 0 2 6</td><td>129</td><td>2 2 1 9</td><td></td><td></td><td></td><td></td><td>4 097</td><td>6647</td></td<>		63	205	2 5 2 0	46	703	3 0 2 6	129	2 2 1 9					4 097	6647
Postal Service: Off-Budget: Public Enterprise Funds 213 -705 -17 90 -351 -705 -243 -1,339 Other 3	•						,								
Olf-Budget: Public Enterprise Funds 213 -705 -717 90 -351 -705 -243 -1,339 Other 3 6 143 151 264 Other 47 95 143 111 111 264 Other 1,749 2,816 2,727 3,253 2,092 1,693 1,164 2,199 17,663 18,662 Undistributed Offsetting Receipts:		()	()	-	-	()	()	()							010
Public Enterprise Funds 213 -705 -17 90 -351 -705 -243 -1,339 -3,057 -2,054 Other 3 6 143 111 151 2264 Other 47															
Other 3 6 143 111 151 264 Other 47		213	-705	-17	90	-351	-705	-243	-1,339					-3,057	-2,054
Tennessee Valley Authority 6 21 39 -13 -232 -65 -22 110 Other 1,749 2,816 2,727 3,523 2,092 1,693 1,164 2,199 Undistributed Offsetting Receipts: -19,507 -5,378 -6,029 -6,211 -5,756 -5,904 -5,803 -5,698 Interest Received by Trust Funds 1,521 -2,884 -62,195 -1,499 -3,000 -3,153 -4,852 -1,989 Shelf Lands -61 -297 -94 -426 -323 -323 -111 -519 Other (**) (**) (**) (**) (**) (**) (**) Total Subis Year: 267,523 336,544 346,540 292,812 265,757 392,816 273,177 328,844 2,602,013 (On-Budget) 67,613 74,538 33,606 67,222 75,007 76,184 67,257 75,730 537,511 (On-Budge		3		6		143								151	264
Other 1,749 2,816 2,727 3,523 2,092 1,693 1,164 2,199 Undistributed Offsetting Receipts: - <	Other	47		95		-143			111					111	96
Undistributed Offsetting Receipts: -19.507 -5.378 -6.029 -6.211 -5.756 -5.904 -5.803 -5.698 Interest Received by Trust Funds 1,521 -2.884 -62.195 -1,499 -3.000 -3,153 -4.852 -1,989 -78,052 -71,948 Shelf Lands -61 -297 -94 -426 -323 -323 -111 -519 -2,155 -1,597 Other (") (") (") (") (") (") (") -8,101 Total Stris Year: -61 -297 -94 -426 -323 -323 -111 -519 -2,155 -1,597 Other (") (") (") (") (") (") -410 -2,013 -2,015 -2,015 -45,022 -32,557 75,730 -32,511 -45,831.136,632 25,997 76,184 67,257 75,730 -432,853 -432,853	Tennessee Valley Authority	6	21	39	-13	-232	-65	-22	110					-157	267
Employer Share, Employee Retirement -19,507 -5,378 -6,029 -6,211 -5,756 -5,904 -5,803 -5,698 -60,285 -59,693 Interest Received by Trust Funds 1,521 -2,884 -62,195 -1,499 -3,000 -3,153 -4,852 -1,989 -78,052 -71,948 Rents and Royalties on the Outer Continental Shelf Lands -61 -297 -94 -426 -323 -323 -111 -519 -78,052 -71,948 Other (*') (*') (*') (*') (*') (*') (*') -8,101 Total Outlays 267,523 336,544 346,540 292,812 363,757 392,816 273,177 328,844 2,602,013 (On-Budget) 199,909 262,006 313,480 225,590 287,851 316,632 205,920 253,114 2,064,502		1,749	2,816	2,727	3,523	2,092	1,693	1,164	2,199					17,963	18,662
Interest Received by Trust Funds 1,521 -2,884 -62,195 -1,499 -3,000 -3,153 -4,852 -1,989 -78,052 -71,948 Rents and Royalties on the Outer Continental Shelf Lands -61 -297 -94 -426 -323 -323 -111 -519 -2,155 -1,597 Other (**) (**) (**) (**)															
Rents and Royalties on the Outer Continental Shelf Lands -61 -297 -94 -426 -323 -323 -111 -519 Other (") -8,101 Total Striptus (+) or Deficit (-) 45,831 -136,669 27,336 51,257 -192,044 -176,232 182,428 -88,426 -432,853				,					,					,	,
Shelf Lands -61 -297 -94 -426 -323 -323 -111 -519 -2,155 -1,597 Other (**) *8,101 Total Strip Us (+) or Deficit (-) 199,909 262,006 313,480 225,590 27,851 316,632 205,920 23,114 2,064,502	-	1,521	-2,884	-62,195	-1,499	-3,000	-3,153	-4,852	-1,989					-78,052	71,948
Other (**) (**) (**) (**) (**) <	-	61	207	04	126	303	222	111	510					2 155	1 507
Totals This Year: Zef7,523 336,544 346,540 292,812 363,757 392,816 273,177 328,844 Z,602,013															
Total Outlays 267,523 336,544 346,540 292,812 363,757 392,816 273,177 328,844 2,602,013		()	()			()		()	()						
(On-Budget) 199,909 262,006 313,480 225,590 287,851 316,632 205,920 253,114 2,064,502		267.523	336.544	346.540	292.812	363.757	392.816	273.177	328.844					2.602.013	
(Off-Budget) 67,613 74,538 33,060 67,222 75,907 76,184 67,257 75,730 Total-Surplus (+) or Deficit (-) -45,831-136,669 -27,336 51,257-192,044-176,232 182,428 -88,426 -432,853															
Total-Surplus (+) or Deficit (-) -45,831-136,669 -27,336 51,257-192,044-176,232 182,428 -88,426 (On-Budget) -34,587-122,553 -58,493 38,023-183,585-174,446 159,431 -81,701 -457,911				· · ·					· · ·						
(On-Budget) -34,587-122,553 -58,493 38,023-183,585-174,446 159,431 -81,701 (Off-Budget) -11,243 -14,116 31,158 13,234 -8,460 -1,786 22,997 -6,725 Total Borrowing from the Public 112,656 156,727 -10,115 -59,634 34,805 -43,262 -76,244 5,134 Total-Outlays Prior Year 347,604 267,837 364,075 258,416 361,757 335,891 331,977 277,111															
(Off-Budget) -11,243 -14,116 31,158 13,234 -8,460 -1,786 22,997 -6,725 Total Borrowing from the Public 112,656 156,727 -10,115 -59,634 34,805 -43,262 -76,244 5,134 Total-Outlays Prior Year 347,604 267,837 364,075 258,416 361,757 335,891 331,977 277,111			-	-	-	· ·	-								
Total Borrowing from the Public 112,656 156,727 -10,115 -59,634 34,805 -43,262 -76,244 5,134 Total-Outlays Prior Year 347,604 267,837 364,075 258,416 361,757 335,891 331,977 277,111 2,544,667 (On-Budget) 282,113 195,506 309,049 215,987 287,570 262,546 266,592 202,110 2,021,473 (Off-Budget) 65,492 72,331 55,026 42,428 74,187 73,345 65,385 75,001 523,195 Total-Surplus (+) or Deficit (-) Prior Year -136,558 -62,869 -14,444 55,163-192,610-108,043 106,455 -52,507 -405,413 (On-Budget) -126,178 -50,066 -16,810 21,274-179,555-107,912 87,828 -41,846 -413,266						-	-								
Total-Outlays Prior Year 347,604 267,837 364,075 258,416 361,757 335,891 331,977 277,111 2,544,667 (On-Budget) 282,113 195,506 309,049 215,987 287,570 262,546 266,592 202,110 2,021,473 (Off-Budget) 65,492 72,331 55,026 42,428 74,187 73,345 65,385 75,001 523,195 Total-Surplus (+) or Deficit (-) Prior Year -136,558 -62,869 -14,444 55,163 -192,610 -108,043 106,455 -52,507 405,413 (On-Budget) -126,178 -50,066 -16,810 21,274 -179,555 -107,912 87,828 -41,846 413,266				-	-	· ·	-								
(On-Budget) 282,113 195,506 309,049 215,987 287,570 262,546 266,592 202,110 2,021,473 (Off-Budget) 65,492 72,331 55,026 42,428 74,187 73,345 65,385 75,001 523,195 Total-Surplus (+) or Deficit (-) Prior Year -136,558 -62,869 -14,444 55,163-192,610-108,043 106,455 -52,507 -405,413 (On-Budget) -126,178 -50,066 -16,810 21,274-179,555-107,912 87,828 -41,846 -413,266	-						-								
(Off-Budget) 65,492 72,331 55,026 42,428 74,187 73,345 65,385 75,001 523,195 Total-Surplus (+) or Deficit (-) Prior Year -136,558 -62,869 -14,444 55,163-192,610-108,043 106,455 -52,507 -405,413 (On-Budget) -126,178 -50,066 -16,810 21,274-179,555-107,912 87,828 -41,846 -413,266	Total-Outlays Prior Year				· · · ·				· · ·						
Total-Surplus (+) or Deficit (-) Prior Year -136,558 -62,869 -14,444 55,163 -192,610 -108,043 106,455 -52,507 -405,413 (On-Budget) -126,178 -50,066 -16,810 21,274 -179,555 -107,912 87,828 -41,846 -413,266	(On-Budget)	282,113	195,506	309,049	215,987	287,570	262,546	266,592	202,110						2,021,473
(On-Budget) -126,178 -50,066 -16,810 21,274 -179,555 -107,912 87,828 -41,846413,266	(Off-Budget)	65,492	72,331	55,026	42,428	74,187	73,345	65,385	75,001						523,195
	Total-Surplus (+) or Deficit (-) Prior Year	-136,558	-62,869	-14,444	55,163	-192,610	-108,043	106,455	-52,507						-405,413
(Off-Budget) -10,380 -12,803 2,366 33,890 -13,055 -131 18,627 -10,661 7,853	(On-Budget)	-126,178	-50,066	-16,810	21,274	-179,555	-107,912	87,828	-41,846						-413,266
	(Off-Budget)	-10,380	-12,803	2,366	33,890	-13,055	-131	18,627	-10,661						7,853

Note: Details may not add to totals due to rounding.

(**) Less than absolute value of \$500,000

... No Transactions

Table 8. Trust Fund Impact on Budget Results and Investment Holdings as of May 31, 2017

	-	[\$ millior	าร]						
Classification		This Month		Fis	cal Year to D	ate		s Held as Inv rrent Fiscal \	
Chabolinoution	_		_	_		_	Begin	ning of	Close of
	Receipts	Outlays	Excess	Receipts	Outlays	Excess	This Year	This Month	This Month
Trust Receipts, Outlays, and Investments Held:									
Airport and Airway	1,181	1,298	-116	8,924	9,222	-298	13,400	13,749	13,764
Black Lung Disability	19	17	2	270	146	124			
Federal Disability Insurance	13,502	12,136	1,366	112,021	96,899	15,122	45,880	59,730	61,133
Federal Employees Life and Health		29	-29		-1,416	1,416	68,896	70,364	70,335
Federal Employees Retirement	2,776	7,012	-4,237	36,780	56,530	-19,750	906,637	868,295	868,222
Federal Hospital Insurance	19,999	25,471	-5,472	199,684	187,348	12,337	192,209	210,154	204,532
Federal Old-Age and Survivors Insurance	57,121	66,552	-9,430	533,523	526,493	7,030	2,796,712	2,813,234	2,803,765
Federal Supplementary Medical Insurance	32,240	34,467	-2,227	277,047	250,212	26,835	63,336	98,507	96,321
Hazardous Substance Superfund	88	55	32	601	692	-91	4,797	4,585	4,598
Highways	2,711	4,149	-1,438	24,926	31,064	-6,138	64,629	62,251	61,244
Military Advances	1,956	1,826	130	18,382	18,022	360			
Military Retirement	3,123	4,808	-1,685	114,561	34,051	80,510	591,046	673,572	671,929
Railroad Retirement	882	1,099	-217	7,512	9,430	-1,919	2,202	2,408	2,353
Unemployment	17,586	2,810	14,776	37,982	24,341	13,642	53,776	48,116	61,906
Veterans Life Insurance	6	96	-90	122	647	-525	5,950	5,519	5,426
All Other Trust	394	319	75	4,570	3,839	731	27,569	28,112	28,503
Total Trust Fund Receipts and Outlays and Investments									
Held from Table 6-D	153,583	162,144	-8,561	1,376,906	1,247,519	129,387	4,837,039	4,958,598	4,954,031
Less: Interfund Transactions	43,017	43,017		563,254	563,254				
Trust Fund Receipts and Outlays on the Basis of									
Tables 4 & 5	110,565	119,126	-8,561	813,652	684,265	129,387			
Total Federal Fund Receipts and Outlays	129,911	209,776	-79,865	1,355,966	1,918,206	-562,239			
Less: Interfund Transactions	58	58		458	458				
Federal Fund Receipts and Outlays on the Basis of									
Table 4 & 5	129,853	209,718	-79,865	1,355,508	1,917,747	-562,239			
Net Budget Receipts & Outlays	240,418	328,844	-88,426	2,169,160	2,602,013	-432,853			

Note: Details may not add to totals due to rounding.

Note: Interfund receipts and outlays are transactions between Federal funds and trust funds such as Federal payments and contributions, and interest and profits on investments in Federal securities. They have no net effect on overall budget

receipts and outlays since the receipt side of such transactions is offset against budget outlays. In this table, Interfund receipts are shown as an adjustment to arrive at total receipts and outlays of trust funds respectively. ... No Transactions

Table 9. Summary of Receipts by Source, and Outlays by Function of the U.S. Government, May 2017 and Other Periods utiay درمان د [\$ mil] |

\$ m	illi	or	IS]	

Classification	This Month	Fiscal Year to Date	Comparable Period Prior Fiscal Year
Receipts			
Individual Income Taxes	103,981	1,048,691	1,037,796
Corporation Income Taxes	5,935	165,890	162,116
Social Insurance and Retirement Receipts:			
Employment and General Retirement	88,669	737,196	697,071
Unemployment Insurance	17,431	36,948	39,491
Other Retirement	325	2,729	2,547
Excise Taxes	8,123	49,968	52,044
Estate and Gift Taxes	2,015	16,504	14,864
Customs Duties	2,421	22,367	22,899
Miscellaneous Receipts	11,516	88,867	110,426
Total	240,418	2,169,160	2,139,254
Net Outlays			
National Defense	48,963	390,200	390,639
International Affairs	3,302	33,200	28,189
General Science, Space, and Technology	2,506	19,730	19,530
Energy	75	2,592	2,192
Natural Resources and Environment	2,538	22,817	23,922
Agriculture	27	22,234	21,037
Commerce and Housing Credit	1,329	-22,432	-24,151
Transportation	7,451	56,404	55,571
Community and Regional Development	1,383	15,858	13,019
Education, Training, Employment, and Social Services	7,226	65,795	69,215
Health	43,559	349,759	331,613
Medicare	51,485	367,626	374,801
Income Security	39,055	359,790	368,602
Social Security	78,680	623,334	605,038
Veterans Benefits and Services	14,858	108,145	110,712
Administration of Justice	4,154	38,260	37,152
General Government	3,452	13,289	10,636
Net Interest	25,020	197,850	176,341
Undistributed Offsetting Receipts	-6,217	-62,439	-69,391
Total	328,844	2,602,013	2,544,667

Note: Details may not add to totals due to rounding.

Explanatory Notes

1. Flow of Data into Monthly Treasury Statement

The Monthly Treasury Statement (MTS) is assembled from data in the central accounting system. The major sources of data include monthly accounting reports by Federal entities and disbursing officers, and daily reports from the Federal Reserve banks. These reports detail accounting transactions affecting receipts and outlays of the Federal Government and off-budget Federal entities, and their related effect on the assets and liabilities of the U.S. Government. Information is presented in the *MTS* on a modified cash basis.

2. Notes on Receipts

Receipts included in the report are classified into the following major categories: (1) budget receipts and (2) offsetting collections (also called applicable receipts). Budget receipts are collections from the public that result from the exercise of the Government's sovereign or governmental powers, excluding receipts offset against outlays. These collections, also called governmental receipts, consist mainly of tax receipts (including social insurance taxes), receipts from court fines, certain licenses, and deposits of earnings by the Federal Reserve System. Refunds of receipts are treated as deductions from gross receipts.

Offsetting collections are from other Government accounts or the public that are of a business-type or market-oriented nature. They are classified into two major categories: (1) offsetting collections credited to appropriations or fund accounts, and (2) offsetting receipts (i.e., amounts deposited in receipt accounts). Collections credited to appropriation or fund accounts normally can be used without appropriation action by Congress. These occur in two instances: (1) when authorized by law, amounts collected for materials or services are treated as reimbursements to appropriations and (2) in the three types of revolving funds (public enterprise, intra governmental, and trust); collections are netted against spending, and outlays are reported as the net amount.

Offsetting receipts in receipt accounts cannot be used without being appropriated. They are subdivided into two categories: (1) proprietary receipts - these collections are from the public and they are offset against outlays by agency and by function, and (2) intra governmental funds - these are payments into receipt accounts from Governmental appropriation or fund accounts. The transactions may be intrabudgetary when the payment and receipt both occur within the budget or from receipts from off-budget Federal entities in those cases where payment is made by a Federal entity whose budget authority and outlays are excluded from the budget totals.

Intrabudgetary transactions are subdivided into three categories: (1) interfund transactions, where the payments are from one fund group (either Federal funds or trust funds) to a receipt account in the other fund group; (2) Federal intrafund transactions, where the payments and receipts both occur within the Federal fund group; and (3) trust intrafund transactions, where the payments and receipts both occur within the trust fund group.

Offsetting receipts are generally deducted from budget authority and outlays by function, by subfunction, or by agency. There are four types of receipts, however, that are deducted from budget totals as undistributed offsetting receipts. They are: (1) agencies' payments (including payments by off-budget Federal entities) as employers into employees retirement funds, (2) interest received by trust funds, (3) rents and royalties on the Outer Continental Shelf lands, and (4) other interest (i.e., interest collected on Outer Continental Shelf money in deposit funds when such money is transferred into the budget).

3. Notes on Outlays

Outlays are generally accounted for on the basis of checks issued, electronic funds transferred, or cash payments made. Certain outlays do not require issuance of cash or checks. An example is charges made against appropriations for that part of employees' salaries withheld for taxes or savings bond allotments - these are counted as payments to the employee and credits for whatever purpose the money was withheld. Outlays are stated net of offsetting collections (including receipts of revolving and management funds) and of refunds. Interest on the public debt (public issues) is recognized on the accrual basis. Federal credit programs subject to the Federal Credit Reform Act of 1990 use the cash basis of accounting and are divided into two components. The portion of the credit activities that involve a cost to the Government (mainly subsidies) is included within the budget program accounts. The remaining portion of the credit activities are in non-budget financing accounts. Outlays of off-budget Federal entities are excluded by law from budget totals. However, they are shown separately and combined with the onbudget outlays to display total Federal outlays.

4. Processing

The data on payments and collections are reported by account symbol into the central accounting system. In turn, the data are extracted from this system for use in the preparation of the *MTS*.

There are two major checks which are conducted to assure consistency of the data reported:

1. Verification of payment data. The monthly payment activity reported by Federal entities on the Statements of Transactions is compared to the payment activity of Federal entities as reported by disbursing officers.

2. Verification of collection data. Reported collections appearing on Statements of Transactions are compared to deposits as reported by Federal Reserve Banks.

5. Other Sources of Information About Federal Government Financial Activities

- A Glossary of Terms Used in the Federal Budget Process, 2005 (Available from the U.S. Government Accountability Office, at calling 202-512-6000. This glossary provides a basic reference document of standardized definitions of terms used by the Federal Government in the budget making process).
- Daily Treasury Statement (Available on the internet at http://www.fms.treas.gov/dts/). The Daily Treasury Statement is published each working day of the Federal Government and provides data on the cash and debt operations of the Treasury.
- Monthly Statement of the Public Debt of the United States (Available on the internet at http://www.treasurydirect.gov/govt/reports/pd/ mspd/mspd.htm). This publication provides detailed information concerning the public debt.
- Treasury Bulletin (Available from GPO, Washington, D.C. 20401 on a subscription or single copy and on the internet at https://fiscal.treasury.gov/reports-statements/treasury-bulletin/). Quarterly, contains a mix of narrative, tables, and charts on Treasury issues, Federal financial operations, international statistics, and special reports.
- Budget of the United States Government, Fiscal Year 20_ (Available from GPO, Washington, D.C. 20401 on a subscription basis only and on the internet at http://www.access.gpo.gov/usbudget). This publication is a single volume which provides budget information and contains:

- Appendix, The Budget of the United States Government, FY 20__

- The United States Budget in Brief, FY 20___
- Analytical Perspectives
- Historical Tables
- Combined Statement of Receipts, Outlays, and Balances of the United States Government (Available from Bureau of the Fiscal Service, U.S. Department of Treasury, Washington, D.C. 20227 and on the internet at http://www.fiscal.treasury.gov/fsreports/ rpt/ combStmt/combStmt_home.htm). This report includes budgetary results at the summary level and presents individual receipt and appropriation accounts at the detail level.

Scheduled Release

The release date for the June 2017 Statement

will be 2:00 p.m. EST July 13, 2017.

Internet service subscribers can access the current issue of the Monthly Treasury Statement through the Bureau of the Fiscal Service's website:

 $http://www.fiscal.treasury.gov/fsreports/rpt/mthTreasStmt/mthTreasStmt_home.htm$