
Monthly Treasury Statement

Receipts and Outlays of the United States Government

For Fiscal Year 2021 Through July 31, 2021, and Other Periods





<u>Highlight</u>

As a result of the COVID-19 pandemic, certain individual non-withheld and corporation tax due dates were deferred from March – June into July in FY 2020, and from April into May in FY 2021. The fiscal-year-to-date totals for these categories are no longer significantly impacted by these deferrals.

July has been a deficit month 65 times out of 67 fiscal years, since there are normally no major corporate or individual tax due dates in this month.

Outlays for military active duty and retirement, veterans benefits, Supplemental Security Income, and Medicare payments to health maintenance organizations and prescription drug plans accelerated into July, because August 1, 2021, the normal payment date, fell on a non-business day.

Contents

Summary	Page 5
Receipts	Page 10
Outlays	Page 11
-	Page 25
Receipts/Outlays by Month	Page 35
Federal Trust Funds/ Securities	Page 37
Receipts by Source/Outlays by Function	
Explanatory Notes	Page 39

Introduction

The Monthly Treasury Statement of Receipts and Outlays of the United States Government (MTS) is prepared by the Bureau of the Fiscal Service, Department of the Treasury and, after approval by the Fiscal Assistant Secretary of the Treasury, is normally released on the 8th workday of the month following the reporting month. The publication is based on data provided by Federal entities, disbursing officers, and Federal Reserve banks.

AUDIENCE

The *MTS* is published to meet the needs of those responsible for or interested in the cash position of the Treasury, those who are responsible or interested in the Government's budget results; and individuals and businesses whose operations depend upon or are related to the Government's financial operations.

DISCLOSURE STATEMENT

This statement summarizes the financial activities of the Federal Government and off-budget Federal entities conducted in accordance with the Budget of the U.S. Government, i.e., receipts and outlays of funds, the surplus or deficit, and the means of financing the deficit or disposing of the surplus. Information is presented on a modified cash basis; receipts are accounted for on the basis of collections; refunds of receipts are treated as deductions from gross receipts; revolving and management fund receipts, reimbursements and refunds of monies previously expended are treated as deductions from gross outlays; and interest on the public debt (public issues) is recognized on the accrual basis. Major information sources include accounting data reported by Federal entities, disbursing officers, and Federal Reserve banks.

TRIAD OF PUBLICATIONS

The *MTS* is part of a triad of Treasury financial reports. The *Daily Treasury Statement* is published each working day of the Federal Government. It provides data on the cash and debt operations of the Treasury based upon reporting of the Treasury account balances by Federal Reserve banks. The *MTS* is a report of Government receipts and outlays, based on agency reporting. The *Combined Statement of Receipts, Outlays, and Balances of the United States Government* is the official publication of the detailed receipts and outlays of the Government. It is published annually in accordance with legislative mandates given to the Secretary of the Treasury.

DATA SOURCES AND INFORMATION

The Explanatory Notes section of this publication provides information concerning the flow of data into the *MTS* and sources of information relevant to the *MTS*.

Figure 1. Receipts, Outlays, and Surplus/Deficit for July 2021

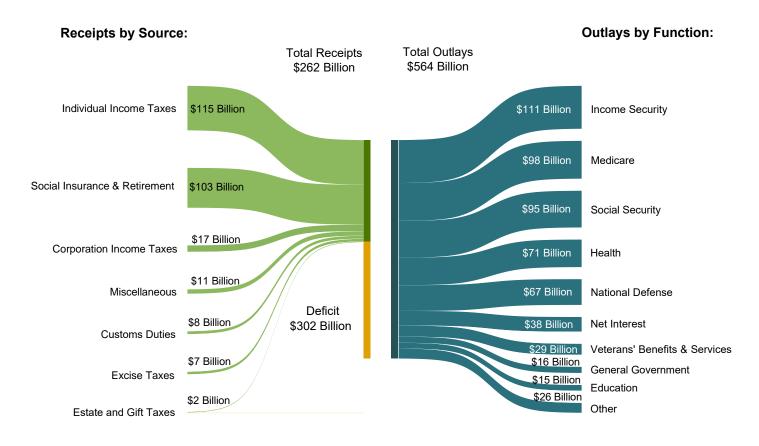
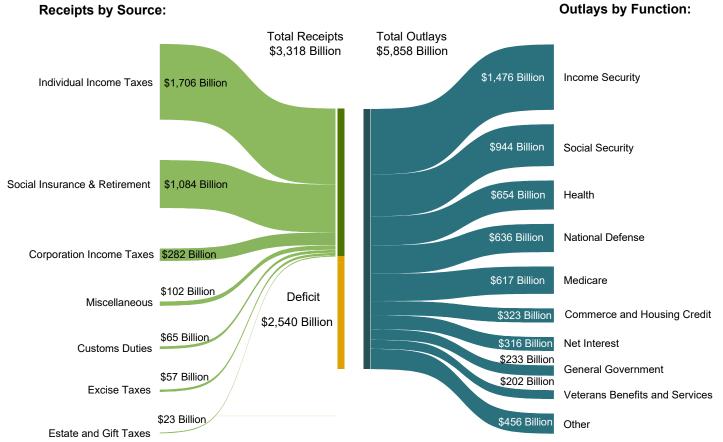


Figure 2. Cumulative Receipts, Outlays, and Surplus/Deficit through Fiscal Year 2021



Source data: Table 9

4

Table 1. Summary of Receipts, Outlays, and the Deficit/Surplus of the U.S. Government, Fiscal Years 2020 and 2021, by Month

	[\$ millions]		
Period	Receipts	Outlays	Deficit/Surplus (-)
FY 2020			
October	245,521	379,988	134,467
November	225,185	434,024	208,838
December	335,805	349,091	13,286
January	372,288	404,883	32,595
February	187,951	423,229	235,278
March	236,766	355,754	118,988
April	241,863	979,885	738,022
Мау	173,861	572,614	398,754
June	240,829	1,104,903	864,074
July	563,496	626,487	62,992
August	223,221	423,233	200,012
September	373,171	497,782	124,611
Year-to-Date	3,419,957	6,551,874	3,131,917
FY 2021		i	
October	237,697	521,768	284,071
November	219,553	364,819	145,266
December	346,119	489,682	143,562
January	384,651	547,483	162,832
February	248,314	559,236	310,922
March	267,614	927,217	659,603
April	439,186	664,766	225,579
May	463,745	595,698	131,953
June	449,199	623,359	174,161
July	262,000	564,050	302,050
Year-to-Date	3,318,078	5,858,078	2,540,000

Note: Details may not add to totals due to rounding.

Table 2. Summary of Budget and Off-Budget Results and Financing of the U.S. Government, July 2021 and Other Periods [\$ millions]

Comparable Prior Period Budget Estimates Current Fiscal Year Budget This Classification Estimates Full Month ear to Date Next Fiscal to Date Fiscal Year¹ (2020) Year (2022) 1 Total On-Budget and Off-Budget Results: 262,000 2,823,564 **Total Receipts** 3,318,078 4,174,197 3,580,777 **On-Budget Receipts** 186,778 2,530,289 2,636,645 2,018,304 3,141,598 **Off-Budget Receipts** 75,222 787,789 944,132 805,260 1,032,599 7,249,456 Total Outlays 564,050 5,858,078 5,630,859 6,011,148 **On-Budget Outlays** 482,202 5,040,244 6,231,925 4,855,075 4,930,558 Off-Budget Outlays 81,848 817,833 1,017,531 775,784 1,080,590 Total Surplus (+) or Deficit (-) -302,050 -2,540,000 -3,668,679 -2,807,295 -1,836,951 On-Budget Surplus (+) or Deficit (-) -295,424 -2,509,955 -3,595,280 -2,836,771 -1,788,960 Off-Budget Surplus (+) or Deficit (-) -6,626 -30,045 -73,399 +29,476 -47,991 Total On-Budget and Off-Budget Financing 302,050 2,540,000 3,668,679 2,807,295 1,836,951 Means of Financing: -40,279 1,268,378 3,150,083 3,830,250 2,098,073 Borrowing from the Public Reduction of Operating Cash, Increase (-) 392,526 1,322,277 1,031,679 1,380,607 By Other Means -50,194 -50,653 -513,083 357,651 -261,122

1 These estimates are based on the FY 2022 Budget, released by the Office of Management and Budget on May 28, 2021. Note: Details may not add to totals due to rounding.

... No Transactions

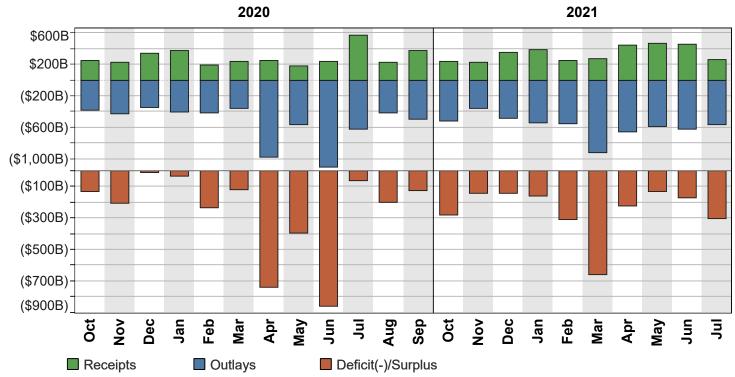
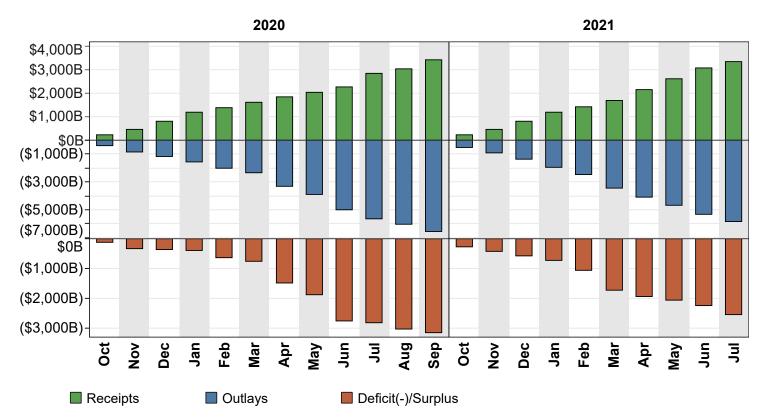
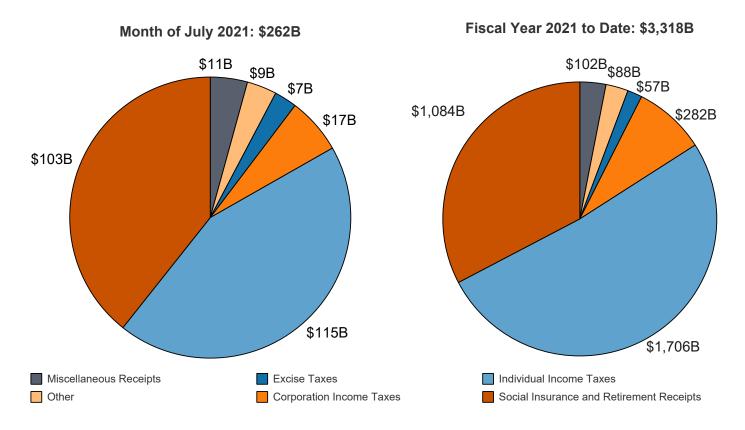


Figure 3. Monthly Receipts, Outlays, and Budget Deficit/Surplus of the U.S. Government, Fiscal Years 2020 and 2021

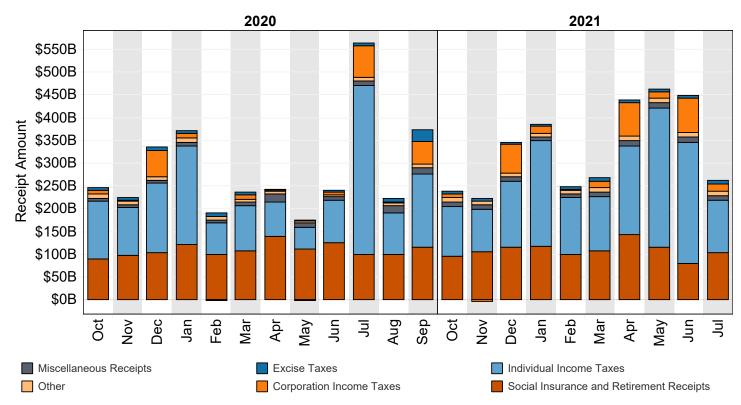
Figure 4. Monthly Receipts, Outlays, and Budget Deficit/Surplus of the U.S. Government, Cumulative, Fiscal Years 2020 and 2021





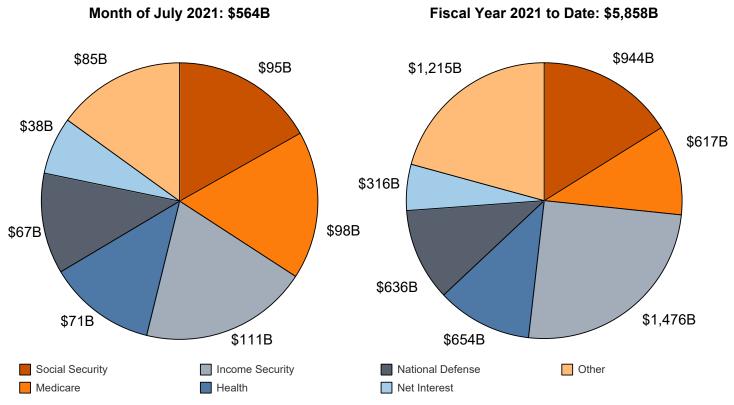






"Other" Includes: Customs Duties and Estate and Gift Taxes *Disclaimer: Other category is subject to change due to negative balances held. Note: Details may not add to totals due to rounding





^{*}Disclaimer: Other category is subject to change due to negative balances held.

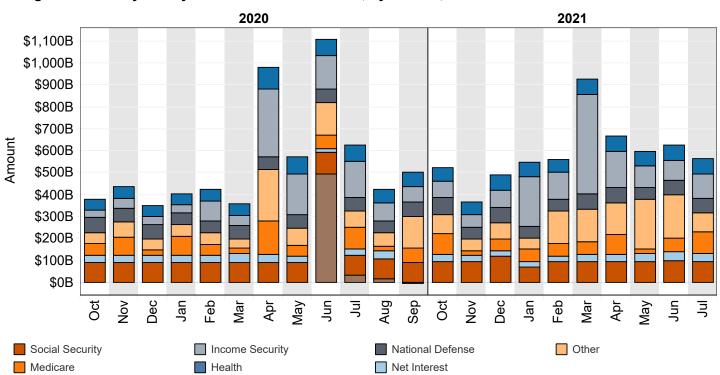


Figure 8. Monthly Outlays of the U.S. Government, by Source, Fiscal Years 2020 and 2021

"Other" Includes: Administration of Justice, Agriculture, Community and Regional Development, Education, Training, Employment, and Social Services, Energy, General Government, General Science, Space, and Technology, International Affairs, Natural Resources and Environment, Transportation, Undistributed Offsetting Receipts, Veterans' Benefits and Services. Note: Details may not add to totals due to rounding

Table 3. Summary of Receipts and Outlays of the U.S. Government, July 2021 and Other Periods

[\$ millions]

Classification	This Month	Current Fiscal Year to Date	Comparable Prior Period Year to Date	Budget Estimates Full Fiscal Year ¹
Budget Receipts				
Individual Income Taxes	115,080	1,705,743	1,357,699	1,704,919
Corporation Income Taxes	16,942	282,086	160,097	268,482
Social Insurance and Retirement Receipts:				
Employment and General Retirement (Off-Budget)	75,222	787,789	805,260	944,132
Employment and General Retirement (On-Budget)	22,608	246,276	247,352	291,724
Unemployment Insurance	4,698	44,908	37,499	54,557
Other Retirement	472	4,723	4,364	5,766
Excise Taxes	6,822	57,206	52,933	74,092
Estate and Gift Taxes	1,503	22,980	14,039	17,593
Customs Duties	7,509	64,857	56,605	84,834
Miscellaneous Receipts	11,146	101,511	87,717	134,678
Total Receipts	262,000	3,318,078	2,823,564	3,580,777
-				
(On-Budget)	186,778	2,530,289	2,018,304	2,636,645
(Off-Budget)	75,222	787,789	805,260	944,132
Budget Outlays	440	4 400	4 404	6.070
Legislative Branch	410	4,408	4,494	6,376
Judicial Branch	663	6,959	6,998	8,700
Department of Agriculture	18,660	196,558	149,453	288,707
Department of Commerce	742	11,583	12,916	16,115
Department of DefenseMilitary Programs	63,370	604,904	578,791	712,398
Department of Education	11,923	137,289	141,737	231,993
Department of Energy	2,230	27,537	26,546	35,027
Department of Health and Human Services	167,366	1,252,834	1,298,062	1,547,354
Department of Homeland Security	5,867	75,697	52,991	122,714
Department of Housing and Urban Development	-7,455	24,761	26,557	55,836
Department of the Interior	1,125	12,609	13,759	17,656
Department of Justice	3,167	32,361	31,015	45,284
Department of Labor	29,598	358,906	388,813	552,567
Department of State	5,271	28,520	26,256	35,771
Department of Transportation	8,688	82,391	77,042	125,747
Department of the Treasury:				
Interest on Treasury Debt Securities (Gross)	47,815	466,988	436,725	484,698
Other	50,028	1,022,026	630,903	1,197,069
Department of Veterans Affairs	28,448	202,080	187,743	235,938
Corps of Engineers	445	6,920	7,068	7,109
Other Defense Civil Programs	9,359	55,396	61,527	68,280
Environmental Protection Agency	578	6,901	7,466	7,454
Executive Office of the President	40	357	343	473
General Services Administration	-240	-887	47	2,148
International Assistance Programs	-705	16,099	17,994	25,552
National Aeronautics and Space Administration	1,601	18,319	17,810	23,552
National Science Foundation	761	5,754	5,814	8,251
Office of Personnel Management	9,581	89,804	87,832	107,933
Small Business Administration	13,061	337,904	563,101	372,320
Social Security Administration	104,107	997,044	964,523	1,199,226
Independent Agencies	3,216	11,664	19,360	35,010
Undistributed Offsetting Receipts:				
Interest	-7,956	-133,141	-123,790	-124,193
Other	-7,715	-102,467	-89,039	-203,609
Total Outlays	564,050	5,858,078	5,630,859	7,249,456
(On-Budget)	482,202	5,040,244	4,855,075	6,231,925
(Off-Budget)	81,848	817,833	775,784	1,017,531
Surplus (+) or Deficit (-)	-302,050	-2,540,000	-2,807,295	-3,668,679
(D . D . I)	205 424	-2,509,955	-2,836,771	-3,595,280
(On-Budget)	-295,424	-2,303,333	-2,030,771	-3,393,200

1 These estimates are based on the FY 2022 Budget, released by the Office of Management and Budget on May 28, 2021.

Note: Details may not add to totals due to rounding.

Table 4. Receipts of the U.S. Government, July 2021 and Other Periods

		This Month		Current	Fiscal Year	to Date	Prior F	iscal Year to	Date
Classification	Gross Receipts	Refunds (Deduct)	Receipts	Gross Receipts	Refunds (Deduct)	Receipts	Gross Receipts	Refunds (Deduct)	Receipts
Individual Income Taxes									
Withheld	112,811			1,251,503			1,075,721		
Presidential Election Campaign Fund	1			22			23		
Other	15,279	1		703,830			506,496		
Total Individual Income Taxes	128,091	13,012	115,080	1,955,354	249,612	1,705,743	1,582,240	224,541	1,357,69
Corporation Income Taxes	20,531	3,590	16,942	323,945	41,859	282,086	201,706	41,609	160,09
Social Insurance and Retirement Receipts:									
Employment and General Retirement:									
Federal Old-Age and Survivors Insurance Trust Fund:									
Federal Insurance Contributions Act Taxes	63,644		63,644	667,492	3,310	664,182	648,179		648,17
Self-Employment Contributions Act Taxes	658		658	35,515		35,515	35,125		35,12
Adjustments Attributable to Prior Years-FICA				-26,567		-26,567	5,412		5,41
Adjustments Attrbutable to Prior Years-SECA				251		251	-325		-32
Total Federal Old-Age and Survivors Insurance Trust Fund	64,302		64,302	676,691	3,310	673,381	688,391		688,39
Federal Disability Insurance Trust Fund:									
Federal Insurance Contributions Act Taxes	10,808		10,808	113,348	562	112,786	110,068		110,06
Self-Employment Contributions Act Taxes	112	!	112	6,033		6,033	5,962		5,96
Adjustments Attributable to Prior Years-FICA				-4,466		-4,466	940		94
Adjustments Attributable to Prior Years-SECA				55		55	-101		-10
Total Federal Disability Insurance Trust Fund	10,920		10,920	114,969	562	114,407	116,869		116,86
Federal Hospital Insurance Trust Fund:									
Federal Insurance Contributions Act Taxes	21,862		21,862	232,001		232,001	224,558		224,55
Self-Employment Contributions Act Taxes	292	!	292	16,718		16,718	16,331		16,33
Receipts from Railroad Retirement Board				552		552	583		58
Adjustments Attributable to Prior Years-FICA				-6,982		-6,982	2,027		2,02
Adjustments Attributable to Prior Years-SECA				176		176			-5
Total Federal Hospital Insurance Trust Fund	22,154		22,154	242,465		242,465	243,444		243,44
Railroad Retirement:	-								
Rail Pension and Supplemental Annuity	242			2,395		2,376	2,481	71	2,41
Social Security Equivalent Account	218	3	215	1,452	17	1,435	1,569	72	1,49
Total Employment and General Retirement	97,836	7	97,830	1,037,972	3,908	1,034,064	1,052,755	143	1,052,61
Unemployment Insurance:	-								
Deposits by States	4,425		4,425	39,267		39,267	31,314		31,31
Federal Unemployment Taxes	262	28	234	5,659	121	5,539	6,215	110	6,10
Railroad Unemployment Taxes	38		38	102		102	80		8
Total Unemployment Insurance	4,726	28	4,698	45,028	121	44,908	37,609	110	37,49
Other Retirement:									
Federal Employees' RetirementEmployee Share	469)	469	4,701		4,701	4,340		4,34
Non-Federal Employees Retirement	2	!	2	22		22	24		2
Total Other Retirement	472		472	4,723		4,723	4,364		4,36
Total Social Insurance and Retirement Receipts	103,033	34	102,999	1,087,723	4,028	1,083,695	1,094,729	253	1,094,47
Excise Taxes:			· · ·			· ·			
Miscellaneous Excise Taxes	4,317	1,544	2,772	27,091	6,820	20,271	21,970	7,975	13,99
Airport and Airway Trust Fund	1,512					8,887			9,12
Highway Trust Fund	2,567			28,182		27,848			29,63
Black Lung Disability Trust Fund	16	i	16	200		200	186		18
Total Excise Taxes	8,412	1,591	6,822	64,371	7,165	57,206	61,255	8,323	52,93
Estate and Gift Taxes	1,549	46	1,503	23,717	737	22,980	14,468	429	14,03
Customs Duties	7,926			70,802		64,857			56,60
			1,000	. 0,002	0,040	54,001	52,175	0,014	55,50
Miscellaneous Receipts:	9,503		0 502	79 204		79 201	63,412		62 /1
Deposit of Earnings, Federal Reserve System Universal Service Fund	9,503 836		000	78,301 7,775		78,301 7,775			63,41 6,94
All Other	809			15,446		15,435			17,36
Total Miscellaneous Receipts	11,148			101,522		101,511	87,743		87,71
•	280,691								2,823,56
Total Receipts									
Total On-Budget	205,469					2,530,289		280,755	2,018,30
Total Off-Budget	75,222		75,222	791,661	3,872	787,789	805,260		805,26

Note: Details may not add to totals due to rounding.

... No Transactions

.		This Month		Current	t Fiscal Year	to Date	Prior	Fiscal Year to	o Date
Classification	Gross Outlays	Applicable Receipts	Outlays	Gross Outlays	Applicable Receipts	Outlays	Gross Outlays	Applicable Receipts	Outlays
egislative Branch:									
Senate	80	(**)	80	824	1	824	805	i 1	8
House of Representatives	123	(**)	123	1,233	2	1,231	1,231	2	1,2
Joint Items	1		1	21		21	15	;	
Capitol Police	40		40	417	·	417	389		3
Congressional Budget Office	5		5	47	·	47	46	;	
Architect of the Capitol	52	(**)	52	632	! (**)	632	652	2 3	6
Library of Congress	58	(**)	58	614	2	611	607	5	6
Government Publishing Office	-4		-4	29)	29	135	i	1
Government Accountability Office	46		46	528		528	518		5
United States Tax Court	4		4	47		47			
Other Legislative Branch Agencies	7		7	63		63			1
Proprietary Receipts from the Public		1	-1						
Intrabudgetary Transactions	(**)		(**)	-7	·	-7	-7		
Offsetting Governmental Receipts									(
TotalLegislative Branch	412	2	410	4,447	39	4,408	4,538	44	4,4
udicial Branch:									
Supreme Court of the United States	ç		9	89		89	82		
Courts of Appeals, District Courts, and Other Judicial									
Services	652		652	7,152		7,152			7,2
Other	30		30	582		582			5
Proprietary Receipts from the Public			-24			-115			
Intrabudgetary Transactions	-4		-4	-748		-748			-7
TotalJudicial Branch	687	24	663	7,074	115	6,959	7,132	133	6,9
Department of Agriculture:									
Agricultural Research Service	102		102	1,227	·	1,227	1,142		1,1
National Institute of Food and Agriculture:									
Research and Education Activities	69		69	631					
Extension Activities	45		45	426		426			4
Other	7		7	96		96			
Animal and Plant Health Inspection Service	117		117	1,177		1,177			1,1
Food Safety and Inspection Service	85		85	897					
Agricultural Marketing Service	148		148	1,666	• •••••	1,666	1,113	• •••••	1,1
Risk Management Agency:	-		5	F 4		5.4	F /		
Administrative and Operating Expenses	5 -182		5	54		54			7.0
Federal Crop Insurance Corporation Fund	-162	-477	295	6,829	1,156	5,673	11,188	3,198	7,9
Farm Service Agency:			440	074		074	0.00		
Salaries and Expenses	116		116	871		871			8
USDA Supplemental Assistance	(**)		(**)	2		2			,
Agricultural Disaster Relief Fund	(**)		(**)	(**)		(**)			(
Commodity Credit Corporation Tobacco Trust Fund	447		-137	16,959		10,728			
Agricultural Credit Insurance Fund	(**) 298		(**) 294	1 629		1 600			
Other	290		294	136					
TotalFarm Service Agency	869		283	18,596					
		507	200	10,000	0,200	12,000	20,011	0,335	10,9
Natural Resources Conservation Service:	5 4		54	004		00.4	700		7
Conservation Operations	54		54	684		684			7
Farm Security and Rural Investment Programs	206		206	2,706		2,706			
Other Rural Development	27		27	307		307			2
•	57		57	104	• •••••	104	145	•	1
Rural Housing Service:	c	22	24	489	322	166	E17	344	1
Rural Housing Insurance Fund	8		-24						
Rental Assistance Program	109		109	1,127					
Other Pural Litilities Service:	16		16	175	•	175	146)	1
Rural Utilities Service: Rural Electrification and Telecommunications Fund	3	1	2	475	60	415	1,986	93	1,8
Other	57			518					
Foreign Agricultural Service	186		186	1,862					
			100	1,002		1,002	1,002		1,0
Food and Nutrition Service:			10.01-	400.00-	,	400.00-	07.00		
Supplemental Nutrition Assistance Program	13,843		13,843	106,037		106,037			
Child Nutrition Programs	1,801		1,801	22,248		22,248	20,621		20,6
Special Supplemental Nutrition Program for Women,	400		400	1 070		4 070	4 050		4.0
Special Supplemental Nutrition Program for Women, Infants, and Children (WIC) Other	420 86		420 86	4,073 996		4,073 996			4,2 6

[\$ millions]

		[\$ millio	nsj						
		This Month		Current	Fiscal Year	to Date	Prior I	iscal Year to	o Date
Classification	Gross Outlays	Applicable Receipts	Outlays	Gross Outlays	Applicable Receipts	Outlays	Gross Outlays	Applicable Receipts	Outlays
Department of Agriculture: - Continued									
Forest Service:									
National Forest System	154			,			1,556		
Capital Improvement and Maintenance	19		19			188	386		386
Wildland Fire Management	448 24			,		3,041	1,806 414		1,806 414
Forest Service Permanent Appropriations Other	133		100			4 455	618		
TotalForest Service	777		777	,		0.044	4,779		4,779
Other	268						10,784		
Proprietary Receipts from the Public	(**)			,		- ,	(**)	1,021	-1,02
Intrabudgetary Transactions	-3						107	,	
TotalDepartment of Agriculture	19,180						161,203		
		513	10,000	200,000	3,730	130,330	101,203	11,750	143,430
Department of Commerce: Economic Development Administration	66	•	66	647		647	274		274
Bureau of the Census	124						4,758		
International Trade Administration	38		38	,		100	424		, 10
National Oceanic and Atmospheric Administration	419		418				4,739		
National Institute of Standards and Technology	86		0.0	,			880		880
National Telecommunications and Information Administration	7		7				1,508		
Other	6								
Proprietary Receipts from the Public		. (**)	(**)		6	-6		-3	3
Intrabudgetary Transactions	(**)		(**)	(**)		(**)	1		
Offsetting Governmental Receipts		. (**)	(**)		2	-2		1	
TotalDepartment of Commerce	746	; 4	742	11,660	76	11,583	12,984	69	12,916
Department of DefenseMilitary Programs:									
Military Personnel:									
Department of the Army	7,090		7,090	58,005		58,005	52,986		52,986
Department of the Navy	6,196		6,196	47,094	·	47,094	44,078		44,078
Department of the Air Force	4,209		4,209				34,347		
Defense Agencies				9,845		· · · · ·	8,505		8,505
TotalMilitary Personnel	17,494	·	17,494	150,636		150,636	139,916		139,916
Operation and Maintenance:									
Department of the Army	7,026		7,026				61,328		
Department of the Navy	5,451								
Department of the Air Force Defense Agencies	5,337 6,876		5,337 6,876			00.000	50,125 63,386		50,125 63,386
TotalOperation and Maintenance	24,691		24,691	236,216		000.040	229,356		229,356
			24,031	230,210		230,210	223,330		
International Reconstruction and Other Assistance: Department of the Army				1		1	(**)		(**
						'	()		
Procurement:	4.005		4 005	00.007		00.007	40.004		40.004
Department of the Army	1,895					47 440	19,931		
Department of the Navy Department of the Air Force	4,154 3,607					44.400	44,577 44,040		44,577 44,040
Defense Agencies	712		740			7.004	7,418		7 440
TotalProcurement	10,368		10.000			447.470	115,966		115,966
							110,000		
Research, Development, Test, and Evaluation: Department of the Army	2,086		2,086	14,043		14,043	10,254		10,254
Department of the Navy	1,596		4 500			16,388	15,896		45.000
Department of the Air Force	3,850					00.070	37,532		07.500
Defense Agencies	2,025		0.005			00 740			40.400
TotalResearch, Development, Test, and Evaluation	9,558		9,558			00.040	83,178		00.470
Military Construction:			-,	,			, -		
Department of the Army	140)	140	1,400		1,400	1,708		1,708
Department of the Navy	257		057			0.000	1,587		4 505
Department of the Air Force	146		4.40			4 5 40	1,587		4 505
Defense Agencies	247		247			0.504	2,397		0.007
TotalMilitary Construction	789		789			7 700	7,279		7,279
Family Housing:									
Department of the Army	49)	49	465		465	367		367
Department of the Navy	48		48			00.4	260		000
Department of the Air Force	23	i	23	268		000	288		000
Defense Agencies	5	;	5	48		48	94	(**)	94
Povolving and Management Funds:									

Revolving and Management Funds:

		This Month		Curren	t Fiscal Year	to Date	Prior	Fiscal Year to	o Date
Classification	Gross Outlays	Applicable Receipts	Outlays	Gross Outlays	Applicable Receipts	Outlays	Gross Outlays	Applicable Receipts	Outlays
Department of DefenseMilitary Programs: - Continued									
Department of the Navy	(**))	(**)	22	2	22	311	I	31
Defense Agencies:									
Working Capital Fund	359		359	3,280		3,280			3,03
Other	-177	·	-177	-271		-271	67		6
Allowances				(**))	(**)	37		3
Trust Funds:			4	14		14		`	
Department of the Army Department of the Navy	1		1	11		11 25		1	2
Department of the Air Force	(**)		(**)	23		23			4
Defense Agencies	36		36	378		378			34
Proprietary Receipts from the Public:		,	00	070	,	010	010	,	
Department of the Army		-243	243		. 19	-19		. 321	-32
Department of the Navy		10	-13		170	-176		0.4	-:
Department of the Air Force		. 13	-13		. 60	-60		. 46	-4
Defense Agencies		. 85	-85		. 1,129	-1,129		. 662	-66
Intrabudgetary Transactions:									
Department of the Army	-5		-5	-4		-4			-:
Department of the Navy	-3		-3			-34			
Department of the Air Force	-6		-6	-27		-27			-1(
Defense Agencies	3	3	3	-34	•	-34	-79)	-7
Offsetting Governmental Receipts:					4	4		2	
Department of the Army						-1		500	-50
Defense Agencies									
TotalDepartment of DefenseMilitary Programs	63,237	-133	63,370	606,289	1,386	604,904	580,357	7 1,566	578,7
Department of Education:									
Office of Elementary and Secondary Education:									
Accelerating Achievement and Ensuring Equity	943		943	13,553		13,553			14,01
Impact Aid	66		66			1,479		`	1,4
Education Improvement Programs Other	362 4,793		362 4,793	3,907 33,284		3,907 33,284		、 、	4,03 8,78
TotalOffice of Elementary and Secondary Education	6,164		6,164	52,223		52,223			28,29
Office of Innovation and Improvement	80		80	683		683			73
Office of English Language Acquisition	70		70	581		581	608		60
Office of Special Education and Rehabilitative Services:	10	,	10	001		001	000		00
Special Education	869)	869	10,689)	10,689	11,042		11,04
Rehabilitation Services and Disability Research	249		249	2,395		2,395			2,62
Special Institutions for Persons with Disabilities	25	i	25	225		225			19
Office of Vocational and Adult Education	144	۰	144	1,510)	1,510	1,421		1,42
Office of Postsecondary Education:		:			<u> </u>				
Higher Education	187	·	187	1,956	;	1,956	1,933	3	1,93
Other	62	2 (**)	62	1,970) 2	1,967	275	5 3	27
TotalOffice of Postsecondary Education	249		249	3,926	5 2	3,923	2,208	3 3	2,20
Office of Federal Student Aid:									
Student Financial Assistance	956	;	956	20,413	3	20,413	21,435	5	21,43
Student Aid Administration	111		111	1,466	;	1,466	1,418	3	1,41
Federal Student Loan Reserve Fund				-54		-54	-68	3	-(
Federal Direct Student Loans				42,498	3	42,498	69,888	3	69,88
Federal Family Education Loans	2,801		2,801	2,737	·	2,737	12,983	3	12,98
Other	79	. ,	79						
TotalOffice of Federal Student Aid	3,947	(**)	3,947	67,205	2	67,203	105,693	3 5	105,68
Institute of Education Sciences	66		66	456	·	456			48
Departmental Management	46		46			525			4
Other	4		4	237					
Proprietary Receipts from the Public			-1			-3,385			-12,28
Intrabudgetary Transactions	12		12	23	3 <u></u>	23			
TotalDepartment of Education	11,924	1	11,923	140,678	3,389	137,289	154,025	5 12,288	141,73
Department of Energy:									
National Nuclear Security Administration:									
Naval Reactors	129		129	,		1,208			1,2
Weapons Activities	1,036	i	1,036	10,335	;	10,335	9,374	۱	9,37
Defense Nuclear Nonproliferation	182		182	1,580		1,580	1,665		1,6

Table 5. Outlays of the U.S. Government, July 2021 and Other Periods - Continued [\$ millions]

			101	-					
Classification	Gross	This Month Applicable	Outlays	Gross	Fiscal Year Applicable	to Date Outlays	Gross	Fiscal Year to Applicable	Date Outlays
	Outlays	Receipts	c ana jo	Outlays	Receipts	e anaj e	Outlays	Receipts	e unu y e
Department of Energy: - Continued Environmental and Other Defense Activities:									
Defense Environmental Cleanup	428		428	5,061		5,061	4,94	n	4,94
Other Defense Activities	420		420 91	721		5,001	4,94	0	4,94
Defense Nuclear Waste Disposal	(**)		(**)	127		1 1		3 1	10
Energy Programs:				-					
Science	589		589	5,552		5,552	5,073	3	5,07
Energy Supply	163		163	1,552		1,552			1,54
Energy Efficiency and Renewable Energy	178		178	1,803		1,803	1,70		1,70
Fossil Energy Research and Development	66		66	577	·	577	54	1	54
Uranium Enrichment Decontamination and Decommissioning									
Fund	94		94	663		663			73
Advanced Technology Vehicles Manufacturing Loan Program	(**)		(**)	18		18		3	4.0
Title 17 Innovative Technology Loan Guarantee Program	2		2	318		318			13
Other TotalEnergy Programs	-203		-210 883	861 11,344		748	72:		62 10,36
				· · · · · · · · · · · · · · · · · · ·		· · · · · · · · · · · · · · · · · · ·	· · · ·		
Power Marketing Administration Departmental Administration	108 18		-211 18	3,099 223		-188 223	,	-	24 21
Proprietary Receipts from the Public		054	-251			-1,635	21.		-1,33
Intrabudgetary Transactions	-136		-136	-1,369		-1,369	-1,280		-1,33
TotalDepartment of Energy	2,807		2,230	32,572		27,537	31,20	_	26,54
Department of Health and Human Services:	2,007		2,230	52,572	3,035	21,331	51,20	-,000	20,34
Food and Drug Administration	288	1	288	3,510	7	3,504	3,14	1 8	3,13
Health Resources and Services Administration	1,166		1,166	11,482		11,482			9,86
Indian Health Service	530		530	8,583		8,583	5,61		5,60
Centers for Disease Control and Prevention	1,198		1,198	8,994		8,994	6,970		6,97
National Institutes of Health	3,096		3,096	32,128		32,128			30,38
Substance Abuse and Mental Health Services Administration	470		470	4,741		4,741	4,35	7	4,35
Agency for Healthcare Research and Quality	28		28	282		282	28	6	28
Centers for Medicare and Medicaid Services:									
Grants to States for Medicaid	47,753		47,753	430,580		430,580	378,24	9	378,24
Payments to Health Care Trust Funds	36,759		36,759	371,573		371,573	323,814	4	323,81
Children's Health Insurance Fund	1,331		1,331	13,187		13,187	13,780		13,78
State Grants and Demonstrations	28		28	253		253	278	8	27
Federal Hospital Insurance Trust Fund:									
Benefit Payments	39,478		39,478	301,094		301,094	354,324		354,32
Administrative Expenses	283		283	2,806		2,806	2,78	-	2,78
TotalFederal Hospital Insurance Trust Fund	39,761		39,761	303,900		303,900	357,10		357,10
Health Care Fraud and Abuse Control	140		140	1,687		1,687	1,52	6	1,52
Federal Supplementary Medical Insurance Trust Fund:	50.007		=						
Benefit Payments	53,827		53,827	355,232		355,232			362,19
Administrative Expenses	292		292	3,236		3,236	3,382	2	3,38
Medicare Prescription Drugs: Benefit Payments	16,848		16,848	90,089		90,089	81,72	5	81,72
TotalFederal Supplementary Medical Insurance Trust			10,040	50,005		50,005	01,72	5	01,72
Fund	70,968		70,968	448,558		448,558	447,298	8	447,29
Other	4		4	4,615		4,615			3,98
TotalCenters for Medicare and Medicaid Services	196,744		196,744	1,574,353		1,574,353		0	1,526,03
	190,744	· ·····	190,744	1,574,555		1,574,555	1,320,030	8	1,320,03
Administration for Children and Families:	1 /71		1 /71	10 90/		10 90/	12 92	n	12.92
Temporary Assistance for Needy Families Contingency Fund	1,471 51		1,471 51	12,824 477		12,824 477	13,839 562	<u>^</u>	13,83 56
Payments to States for Child Support Enforcement and	51		51	7/1		777	50.	2	50
Family Support Programs	285		285	2,721		2,721	2,95	7	2,95
Low Income Home Energy Assistance	356		356	3,721		3,721	3,36		3,36
Refugee and Entrant Assistance	1,153		1,153	4,737		4,737	1,583		1,58
Child Care Entitlement to States	413		413	2,614	·	2,614	2,45	1	2,45
Payments to States for the Child Care and Development									
Block Grant	1,645		1,645	8,790		8,790			5,68
Social Services Block Grant	85		85	1,249		1,249	1,400		1,40
Children and Families Services Programs	1,077	·	1,077	10,997	·	10,997	10,250	0	10,25
Payments to States for Foster Care and Adoption	000		000	0 4 0 4		0 4 0 4	7 07	n	7 07
Assistance Other	889 64		889 64	8,124 472		8,124 472			7,27 42
	04	·							42

This Month C				Fiscal Year	to Date	Prior I	o Date	
Gross Outlays	Applicable Receipts	Outlays	Gross Outlays	Applicable Receipts	Outlays	Gross Outlays	Applicable Receipts	Outlays
•								
202		202	2,255		2,255	2,022		2,0
6,133		6,133	58,904		58,904	99,224	·	99,2
118		118	802		802	897	·	8
	13,369	-13,369		137,900	-137,900		116,150	-116,1
-36,727		-36,727	-350,959		-350,959	-299,571		-299,5
								-24,2
								-5
180,736	13,370	167,366	1,390,740	137,907	1,252,834	1,414,220	116,158	1,298,
		168			1,727			1,4
								3,6
								2,
								6,
								6,
								13,9
								9, 1,
120		120	1,400		1,400	1,010		1,
4		4	4.4		4.4	450		
-								•
								14,0
								14,1
								1,0
								15,9
-							,	,
								2
							o	-(
					,			
							0 700	-8,7
7.371	1.504							52,9
	,	-,		,-	-,		,	
2 182		2 182	20 990		20 990	19 837		19,8
,			,		- /	,		10,
								1,8
								3,
			,		,	- /		- ,
		(**)	(**)		(**)	2		
(**)		()				= 1 0		
(**) 70		(**) 70	688		688	518		
					688 122	518 158		
70		70	688					26,2
70 11		70 11	688 122		122	158		
70 11		70 11	688 122		122	158		26,:
70 11 2,805	· · · · · · · · · · · · · · · · · · ·	70 11 2,805	688 122 27,946	·····	122 27,946	158 26,243	······	26,:
70 11 2,805 35	······	70 11 2,805 35	688 122 27,946 315	·····	122 27,946 315	158 26,243 266	······	26,: 26,: 26,:
70 11 2,805 35 555	· · · · · · · · · · · · · · · · · · ·	70 11 2,805 35 555	688 122 27,946 315 5,377	 	122 27,946 315 5,377	158 26,243 266 4,332	· · · · · · · · · · · · · · · · · · ·	26,: 26,: 26,:
70 11 2,805 35 555 66	······	70 11 2,805 35 555 66	688 122 27,946 315 5,377 717	 	122 27,946 315 5,377 717	158 26,243 266 4,332 687	· · · · · · · · · · · · · · · · · · ·	26, 4,
70 11 2,805 35 555 66 2	· · · · · · · · · · · · · · · · · · ·	70 11 2,805 35 555 66 2	688 122 27,946 315 5,377 717 14	······	122 27,946 315 5,377 717 14	158 26,243 266 4,332 687 17	· · · · · · · · · · · · · · · · · · ·	26, 4, 1,
70 11 2,805 35 555 66 2 310	······	70 11 2,805 35 555 66 2 310	688 122 27,946 315 5,377 717 14 2,532	······	122 27,946 315 5,377 717 14 2,532	158 26,243 266 4,332 687 17 1,825	· · · · · · · · · · · · · · · · · · ·	26, 4, 1,
70 11 2,805 35 555 66 2 310 26	······	70 11 2,805 35 555 66 2 310 26	688 122 27,946 315 5,377 717 14 2,532 225	······	122 27,946 315 5,377 717 14 2,532 225	158 26,243 266 4,332 687 17 1,825 187	· · · · · · · · · · · · · · · · · · ·	26, 4, 1,
70 11 2,805 35 555 66 2 310 26	······	70 11 2,805 35 555 66 2 310 26	688 122 27,946 315 5,377 717 14 2,532 225	······	122 27,946 315 5,377 717 14 2,532 225	158 26,243 266 4,332 687 17 1,825 187	· · · · · · · · · · · · · · · · · · ·	26, 4, 1,
70 11 2,805 35 555 66 2 310 26		70 11 2,805 35 555 66 2 310 26	688 122 27,946 315 5,377 717 14 2,532 225		122 27,946 315 5,377 717 14 2,532 225	158 26,243 266 4,332 687 17 1,825 187		26, 4, 1, 7,
70 11 2,805 35 555 66 2 310 26 994		70 11 2,805 35 555 66 2 310 26 994	688 122 27,946 315 5,377 717 14 2,532 225 9,180		122 27,946 315 5,377 717 14 2,532 225 9,180	158 26,243 266 4,332 687 17 1,825 187 7,314		26, 4, 1, 7,
70 11 2,805 35 555 66 2 310 26 994 2,981		70 11 2,805 35 555 66 2 310 26 994 2,981	688 122 27,946 315 5,377 717 14 2,532 225 9,180 3,072		122 27,946 315 5,377 717 14 2,532 225 9,180 3,072	158 26,243 266 4,332 687 17 1,825 187 7,314 1,313		26,, 26,, 4,, 1,, 7,, 1,
70 11 2,805 35 555 66 2 310 26 994 2,981		70 11 2,805 35 555 66 2 310 26 994 2,981	688 122 27,946 315 5,377 717 14 2,532 225 9,180 3,072		122 27,946 315 5,377 717 14 2,532 225 9,180 3,072	158 26,243 266 4,332 687 17 1,825 187 7,314 1,313		26,, 26,, 4,, 1,, 7,, 1,
70 11 2,805 35 555 66 2 310 26 994 2,981 -15,568	······ ······ ····· ····· ····· ····· ····	70 11 2,805 35 555 66 2 310 26 994 2,981 -15,568	688 122 27,946 315 5,377 717 14 2,532 225 9,180 3,072 -27,591	·····	122 27,946 315 5,377 717 14 2,532 225 9,180 3,072 -27,591	158 26,243 266 4,332 687 17 1,825 187 7,314 1,313 -17,778		26,, 4,, 1,, 7,, 1,, -17,
70 11 2,805 35 555 66 2 310 26 994 2,981 -15,568 (**)	······ ······ ······ ······ ····· ····· ····	70 11 2,805 35 555 66 2 310 26 994 2,981 -15,568 (**)	688 122 27,946 315 5,377 717 14 2,532 225 9,180 3,072 -27,591 3	······ ······ ····· ····· ····· ····· ····	122 27,946 315 5,377 717 14 2,532 225 9,180 3,072 -27,591 (**)	158 26,243 266 4,332 687 17 1,825 187 7,314 1,313 -17,778 11	 	
70 11 2,805 35 555 66 2 310 26 994 2,981 -15,568 (**)	······ ······ ······ ······ ····· ····· ····	70 11 2,805 35 555 66 2 310 26 994 2,981 -15,568 (**)	688 122 27,946 315 5,377 717 14 2,532 225 9,180 3,072 -27,591 3	······ ······ ····· ····· ····· ····· ····	122 27,946 315 5,377 717 14 2,532 225 9,180 3,072 -27,591 (**)	158 26,243 266 4,332 687 17 1,825 187 7,314 1,313 -17,778 11 792	 	26,; 26,; 4,; (1,; 7,; 7,; 1,; -17,;
	Outlays 202 6,133 118	Outlays Receipts 202 6,133 118 118 -36,727 -36,727 -34 36 180,736 13,370 168 344 230 666 1,366 1 1,366 1 1,366 1 1,364 2,147 2,381 202 80 34 34 34 43 146 1,154	Outlays Receipts Outlays 202 202 6,133 6,133 118 118 13,369 -13,369 -36,727 -36,727 -34 13,369 -36,727 -36,727 -34 -34 36 36 180,736 13,370 167,366 168 230 666 230 666 230 666 13,64 1,364 1364 1,364 11 2,147 2,147 156 202 -46 76 76 2,381 202 2,180 80 80 34 146 -1,154 <	Outlays Receipts Outlays Outlays 202 202 2,255 6,133 6,133 58,904 118 118 802 13,369 -13,369 -36,727 -36,727 -350,959 -34 -34 -20,667 36 36 -394 180,736 13,370 167,366 1,390,740 168 34 -20,667 36 36 -394 180,736 13,370 167,366 1,390,740 168 344 230 230 2,212 666 1,397 167,365 14,958 1,364 1,460 10,352 126 1,26 1,460 1 1,26 1,460 1	Outlays Receipts Outlays Receipts 202 202 2,255 6,133 6,133 58,904 118 118 802 13,369 -13,369 137,900 -36,727 -36,727 -350,959 -34 -34 -20,667 36 36 -394 36 36 -394 180,736 13,370 167,366 1,390,740 137,907 168 168 1,727 344	Outlays Receipts Outlays Qutlays Receipts Outlays 202	Outlays Receipts Outlays Receipts Outlays Receipts Outlays Cuttays 202 202 2,255 2,255 2,022 6,133 6,133 58,904 99,224 118 118 802 802 897 13,369 -13,369 802 897 13,369 -13,369 137,900 -137,900 -36,727 -36,727 -350,959 -20,667 -24,260 36 36 -394 -334 -534 180,736 13,370 167,366 1,390,740 137,907 1,252,834 1,414,220 168	Outlays Receipts Outlays Receipts Outlays Coutage Receipts 202

		This Month		Current	Fiscal Year	to Date	Prior	Fiscal Year to	Date
Classification	Gross Outlays	Applicable Receipts	Outlays	Gross Outlays	Applicable Receipts	Outlays	Gross Outlays	Applicable Receipts	Outlays
Department of Housing and Urban Development: - Continued	•								
HUD Project-Based Rental Assistance	1,149		1,149	11,253		11,253	10,681		10,68
Home Ownership Preservation Equity Fund	(**)		(**)	(**)		(**)			
Housing for the Elderly	60		60			624	626		62
Housing for Persons with Disabilities	18	۰	18	174		174	165		16
Other Assisted Housing Programs	5	i	5	55		55	53	3	5
Other	5	i 13	-8	47	22	25	49) 29	2
TotalHousing Programs	-11,341	40	-11,381	-12,258	376	-12,634	-4,062	2 290	-4,35
Government National Mortgage Association:									
Guarantees of Mortgage-Backed Securities	10) (**)	10	-5	(**)	-5	357	' 1	35
Management and Administration	148	J	148	1,648		1,648	1,510)	1,51
Other	40)	40	169		169	143	3	14
Proprietary Receipts from the Public:									
FHA-General and Special Risk Fund		. 67	-67		810	-810		. 4,241	-4,24
Other		. 2	-2		718	-718		. 401	-40
Intrabudgetary Transactions	(**)		(**)	-2		-2	-4	۰	
Offsetting Governmental Receipts		4	-1		14	-14		. 12	-1
TotalDepartment of Housing and Urban Development	-7,344	111	-7,455	26,678	1,918	24,761	31,502	4,945	26,55
Department of the Interior:								:	
Land and Minerals Management:									
Bureau of Land Management:	· · ·		_						
Management of Lands and Resources	73		73				965		96
Other	30		22		58		315		26
Bureau of Ocean Energy Management	4		4			108	100		10
Office of Surface Mining Reclamation and Enforcement	31		31				1,911		1,91
TotalLand and Minerals Management	138	8	130	2,112	58	2,054	3,291	50	3,24
Water and Science:									
Bureau of Reclamation:									
Water and Related Resources	81		81	811		811	899)	89
Other	33	5 16	17	512	286	226	539) 189	35
Central Utah Project	1		1			26	30		3
United States Geological Survey	57		57	,		1,006	968		96
TotalWater and Science	171	16	156	2,355	286	2,069	2,436	<u> </u>	2,24
Fish and Wildlife and Parks:									
United States Fish and Wildlife Service	217	·	217	2,430		2,430	2,472	2	2,47
National Park Service	284	(**)	284	2,892	1	2,892	2,831		2,83
TotalFish and Wildlife and Parks	501	(**)	501	5,323	1	5,322	5,303	3	5,30
Indian Affairs:									
Bureau of Indian Affairs and Bureau of Indian Education	258	۰	258	2,152	(**)	2,151	2,796	6 (**)	2,79
TotalIndian Affairs	258		258	2,152	(**)	2,151	2,796		2,79
Departmental Offices:					,				
Mineral Leasing and Associated Payments	182		182	1,459		1,459	1,252		1,25
Other	14		14			100			54
Insular Affairs	34		34			070			28
Office of the Special Trustee for American Indians	8		8			00			
Department-Wide Programs	132		132			4 000	1,494		1,49
TotalDepartmental Offices	371		371				3,671		3,67
Other	294		294			0.404	1,250		1,25
Proprietary Receipts from the Public		=	-588		=				-4,56
Intrabudgetary Transactions			-500				-179		-18
					,				
TotalDepartment of the Interior	1,736	612	1,125	17,970	5,361	12,609	18,567	4,807	13,75
Department of Justice:	440		110	001		001	740	、	74
General Administration	-118		-118	901		901	716	j	71
Legal Activities and U.S. Marshals:	007	,	007	0.004		0.004	4.040)	4.04
General Legal Activities	237		237				1,943		1,94
United States Attorneys	161		161			1,900	1,849		1,84
United States Marshals Service	134		134				1,190		1,19
Assets Forfeiture Fund Other	71 223		71 223				1,999		1,99
									2,05
Federal Bureau of Investigation	883		883				8,165		8,16
Drug Enforcement Administration	236		236			4 4 0 0	2,338	`	2,33
Bureau of Alcohol, Tobacco, Firearms, and Explosives	131		131				1,132		1,13
Federal Prison System	672	29	643	6,763	321	6,442	6,728	3 267	6,40

[\$ millions]

		[\$ millio	ns]	-			_		
		This Month			Fiscal Year	to Date	Prior	Fiscal Year to	Date
Classification	Gross Outlays	Applicable Receipts	Outlays	Gross Outlays	Applicable Receipts	Outlays	Gross Outlays	Applicable Receipts	Outlays
Department of Justice: - Continued	•								
Office of Justice Programs:									
State and Local Law Enforcement Assistance	103		103	1,021		1,021	1,552		1,552
Community Oriented Policing Services	19		19	137		137			135
Crime Victims Fund	307		307	2,131			2,158		
Other Other	106		106	671 625		671 625		、	694
Proprietary Receipts from the Public	47	10			504			=	
Intrabudgetary Transactions	 120		120	205					-320
Offsetting Governmental Receipts		00			700			000	
TotalDepartment of Justice	3,330			34,035			32,439		
Department of Labor:									
Employment and Training Administration:									
Training and Employment Services	276	6	276	2,747	·	2,747	2,730)	2,730
Office of Job Corps	141		141	1,319		1,319	1,327	·	1,327
Community Service Employment for Older Americans	30)	30	321		321	324	۰	324
Federal Unemployment Benefits and Allowances	15	5	15	174	·	174	245	;	245
Federal Additional Unemployment Compensation Program-Recovery Act	14,028	3	14,028	143,358	ı	143,358	244,884	ı	244,884
State Unemployment Insurance and Employment Service									
Operations	62		62			356			366
Payments to the Unemployment Trust Fund				219,429		219,429			82,583
Program Administration	4	·	4	86	·	86	89		89
Unemployment Trust Fund:									
Federal-State Unemployment Insurance:	40.000	,	40.000	400.000		400.000	400 544		400 544
State Unemployment Benefits State Administrative Expenses	13,293 480	`	100	199,066 5,571		E 574	138,511 2,873		0.070
Federal Administrative Expenses	480	`	400	461		404		,	427
Other	(**)		(**)	14		14			2
TotalUnemployment Trust Fund	13,802	·	13,802			205,112			141,813
Other	11		11	612		612			0.47
TotalEmployment and Training Administration	28,370		00.070	573,513		570 540			474.044
Pension Benefit Guaranty Corporation	587			5,772					
Office of Workers' Compensation Programs:	507	014	21	0,112	. 7,100	1,417	0,707	r 11,042	0,200
Special Benefits	258	3	258	-137	,	-137	-224		-224
Energy Employees Occupational Illness Compensation Fund	157		157	1,392		4 000			1,353
Special Benefits for Disabled Coal Miners	5	5	5	47	·	47	53	3	53
Black Lung Disability Trust Fund	16	з	16	166	;	166	175	i	175
Other	35	5	35	298	·	298	289)	
Wage and Hour Division	26		26	243		243			234
Occupational Safety and Health Administration	39								
Mine Safety and Health Administration Bureau of Labor Statistics	44	7	47			470			454
Departmental Management	47		47 18			0.1.1			451 460
Other	28						275		075
Proprietary Receipts from the Public		(**)			0			0	
Intrabudgetary Transactions	585			-217,101		-217,101	-82,830		-82,830
TotalDepartment of Labor	30,212			366,100					388,813
Department of State:									
Administration of Foreign Affairs:									
Diplomatic and Consular Programs	601	·	601	7,413		7,413	7,258	3	7,258
Educational and Cultural Exchange Programs	54		54	439)	439	535	;	535
Embassy Security, Construction, and Maintenance	211		211	591		591	1,208	3	1,208
Payment to Foreign Service Retirement and Disability				450		450	405		405
Fund Ecreion Service Retirement and Disability Fund	 85		 85	159 850		050			425 837
Foreign Service Retirement and Disability Fund Other	608		85 608	3,092		0.000			0.055
TotalAdministration of Foreign Affairs	1,558		4 550	12,543		40.540		· · · · · · · · · · · · · · · · · · ·	13,318
_	61	·	61	2,240		2,240			3,233
International Organizations and Conferences Global Health and Child Survival	2,556	、	0.550	2,240		10.000			=
Migration and Refugee Assistance	2,550		4.054	3,782		3,782			0.050
International Narcotics Control and Law Enforcement	75		75			057			004
Andean Counterdrug Programs							(**)		(**)
									()

		[\$ millio	ns]						
.		This Month		Curren	Fiscal Year	to Date	Prior	Prior Fiscal Year to	
Classification	Gross Outlays	Applicable Receipts	Outlays	Gross Outlays	Applicable Receipts	Outlays	Gross Outlays	Applicable Receipts	Outlays
Department of State: - Continued									
Other	78		78		4 0 - 0				45
Proprietary Receipts from the Public			-257		,	747			-1,86
Intrabudgetary Transactions TotalDepartment of State	-151 5,528		-151 5,271	-747 30,19 3					-45 26,25
Department of Transportation:		251	5,271	30,193	1,073	20,320	20,113	1,005	20,23
Office of the Secretary	145	i	145	974		974	820		82
Federal Aviation Administration:									
Operations	154		154	680)	680	166		16
Airport and Airway Trust Fund:									
Grants-In-Aid for Airports	851		851	4,972	!	4,972	4,107	· ·····	4,10
Facilities and Equipment	238		238						2,29
Research, Engineering, and Development	13		13			129			12
Trust Fund Share of FAA Operations TotalAirport and Airway Trust Fund	750		750	8,472		8,472			8,65 15,18
Other	48								10,38
				,					
TotalFederal Aviation Administration Federal Highway Administration:	2,055	2	2,052	32,864	17	32,848	25,761	24	25,73
Highway Trust Fund:									
Federal-Aid Highways	4,139		4,139	33,904	·	33,904	35,493		35,49
Other	(**)		(**)	60,00		6			00,10
Other Programs	443		443	16,681		16,681	1,634	·	1,63
TotalFederal Highway Administration	4,583		4,583	50,592		50,592	37,129		37,12
Federal Motor Carrier Safety Administration	49		49	465	·	465	512		51
National Highway Traffic Safety Administration			81	887		887	811		81
Federal Railroad Administration: Capital and Debt Service Grants to the National Railroad									
Passenger Corporation Other	 32		 32	4,990		4,990	1 3,280		3,32
TotalFederal Railroad Administration	32		32			4,990			3,32
Federal Transit Administration:			02	1,000		1,000	0,201		0,02
Formula Grants	-4	·	-4	10)	10	4	·	
Capital Investment Grants	115		115			4 500			1,67
Transit Formula Grants	457	·	457	6,210		6,210	8,083		8,08
Other	1,095		1,095						9,38
TotalFederal Transit Administration	1,664		1,664	18,411		18,411	19,148		19,14
Maritime Administration	79		78				487		48
Other	28	10	19		60		429		38
Proprietary Receipts from the Public Intrabudgetary Transactions:	•••••	. 13	-13		. 68	-68		1,173	-1,17
Payment from the General Fund, Highway Trust Fund				-13,600		-13,600			
Other	(**)		(**)	-14,004		-14,004			-10,00
Offsetting Governmental Receipts			-1		. 145	-145		145	-14
TotalDepartment of Transportation	8,714	26	8,688	82,664	273	82,391	78,378	1,336	77,04
Department of the Treasury:									
Departmental Offices:									
Exchange Stabilization Fund			-24						11,34
Housing and Economic Recovery Programs	(**)		(**)	1		007			50
Troubled Asset Relief Program ESF - Economic Stabilization Program	32		32 9			0.40			58 19,18
Air Carrier Worker Support	206		206						26,22
Coronavirus Relief Fund	14,822		14,822			044.000			149,46
Emergency Capital Investment Program	63		63			05			-, -
Emergency Rental Assistance	185		185	33,028		00.000			
Transportation Services	1		1	1					
Other	121		121	1,996		1,996	1,360		1,36
Bureau of the Fiscal Service:									
Payment to the Resolution Funding Corporation	216		216			1,367			2,42
Financial Agent Services Claims, Judgements, and Relief Acts	80 466		80 466			774 7,880			67 1,91
Other	400		400 54						2,03
TotalBureau of the Fiscal Service	816		816						7,05
Federal Financing Bank	-66		-66			-1,391			-2,01

Table 5. Outlays of the U.S. Government, July 2021 and Other Periods - Continued [\$ millions]

		[\$ minons]							
Classification	Gross Outlays	This Month Applicable Receipts	Outlays	Gross Outlays	Fiscal Year Applicable Receipts	to Date Outlays	Prior Gross Outlays	Fiscal Year to Applicable Receipts	Outlays
	canajo			canajo			oullays	Receipto	
Department of the Treasury: - Continued Alcohol and Tobacco Tax and Trade Bureau:									
Salaries and Expenses	9		9	102	,	102	10	ר ר	10
Internal Revenue Collections for Puerto Rico	48		48	434		434			38
Bureau of Engraving and Printing	-21		-21	51			3		3
United States Mint	503		-173	4,349		-502			-36
Internal Revenue Service:									
Taxpayer Services	241		241	2,680		2,680	2,17	5	2,17
Enforcement	376		376	4,144		4,144	3,96		3,96
Operations Support	386		386	3,921		3,921	3,753	3	3,75
Build America Bond Payments, Recovery Act	183		183	2,652		2,652	1,862	2	1,86
Refundable Premium Tax Credits and Cost Sharing Reductions	5,929		5,929	50,497		50,497	41,19	9	41,19
Payment Where Earned Income Credit Exceeds Liability for Tax	4,934		4,934	56,644	·	56,644	56,254	4	56,25
Payment Where Child Tax Credit Exceeds Liability for Tax	17,168		17,168	45,401		45,401	27,15		27,15
Payment Where American Opportunity Tax Credit Exceeds Liability for Tax	143		143	3,789		3,789			2,70
Refunding Internal Revenue Collections, Interest	371		371	2,518		2,518			2,10
Other	¹ 4,402		4,402	,					284,35
TotalInternal Revenue Service	34,134	(**)	34,134	752,206			425,53	. ,	425,53
Comptroller of the Currency	78		75	890	593	297	894	4 550	34
Interest on the Public Debt:									
Interest on Treasury Debt Securities (Gross):									
Public Issues (Accrual Basis)	38,525		38,525	315,990		315,990	299,53	5	299,53
Special Issues (Cash Basis)	9,290		9,290	150,998		150,998			137,19
TotalInterest on Treasury Debt Securities (Gross)	47,815		47,815	466,988		466,988	436,72	5	436,72
TotalInterest on the Public Debt	47,815		47,815	466,988		466,988	436,72	5	436,72
Other	12		12	113		113	102	2	10
Proprietary Receipts from the Public		52	-52			-4,511			-6,48
Intrabudgetary Transactions	-168		-168	-2,036		-2,036	-1,95		-1,95
TotalDepartment of the Treasury	98,598	755	97,843	1,510,718	21,704	1,489,014	1,077,83	5 10,207	1,067,62
Department of Veterans Affairs:									
Joint DOD-VA Medical Facility Demonstration Fund Veterans Health Administration:	40		40	402		402	39	1	39
Veterans Choice Fund, Veterans Health Administration	1		1	-77	·	-77	1,25	3	1,25
Medical Services	6,789		6,789	69,654		69,654			60,25
Medical Support and Compliance	576		576	6,528		6,528	6,31	3	6,31
Medical Facilities	547		547	5,518		5,518	5,28	1	5,28
Other	96	37	59	1,086	411	675	1,048	3 344	70
Benefits Programs:									
Public Enterprise Funds:									
Housing Accounts	(**)	(**)	(**)	-1					-
Other	77		(**)	250			679		-62
Compensation and Pensions	18,693		18,693	104,266		-			99,16
Readjustment Benefits	895		895	10,310		000		`	11,04
Veterans Housing Benefit Program Fund Insurance Funds:	(**)		(**)	629		629	99	9	9
National Service Life	50		50	468		468	52	7	52
Veterans Special Life	19		19	175		124			10
Other	10		10	105		105			9
				116,203					110,40
TotalBenefits Programs	19,744	78	19,666	110,203	1,300	,020			
Departmental Administration:		78	19,666	110,203	1,300				
<u> </u>			19,666 75	822			88	1	88
Departmental Administration:	19,744				· · · · · · · · · · · · · · · · · · ·				
Departmental Administration: Construction	19,744		75	822	· · · · · · · · · · · · · · · · · · ·	822	4,129		4,12
Departmental Administration: Construction Information Technology Systems General Operating Expenses Other	19,744 75 441		75 441	822 4,453		822 4,453 3,473	4,129 2,720	9 D (**)	4,12 2,72
Departmental Administration: Construction Information Technology Systems General Operating Expenses Other Proprietary Receipts from the Public:	19,744 75 441 621	 	75 441 621 246	822 4,453 3,473	······ (**)	822 4,453 3,473 2,429	4,129 2,720 1,843	9 D (**) 3	4,12 2,72 1,84
Departmental Administration: Construction Information Technology Systems General Operating Expenses Other Proprietary Receipts from the Public: National Service Life	19,744 75 441 621 246	 2	75 441 621 246 -2	822 4,453 3,473 2,429	(**) 20	822 4,453 3,473 2,429 -20	4,129 2,720 1,843	9 0 (**) 3	4,12 2,72 1,84 -2
Departmental Administration: Construction Information Technology Systems General Operating Expenses Other Proprietary Receipts from the Public: National Service Life Other	19,744 75 441 621 246	 2 616	75 441 621 246 -2 -616	822 4,453 3,473 2,429	 (**) 20 6,592	822 4,453 3,473 2,429 -20 -6,592	4,129 2,720 1,843	9 0 (**) 3 . 22 . 6,422	4,12 2,72 1,84 -2 -6,42
Departmental Administration: Construction Information Technology Systems General Operating Expenses Other Proprietary Receipts from the Public: National Service Life Other Intrabudgetary Transactions	19,744 75 441 621 246 6	 2 616 	75 441 621 246 -2 -616 6	822 4,453 3,473 2,429 	 (**) 20 6,592	822 4,453 3,473 2,429 -20 -6,592 -9	4,129 2,720 1,843 10	9 0 (**) 3 . 22 . 6,422 6	88 4,12 2,72 1,84 -2 -6,42
Departmental Administration: Construction Information Technology Systems General Operating Expenses Other Proprietary Receipts from the Public: National Service Life Other	19,744 75 441 621 246	 2 616 	75 441 621 246 -2 -616	822 4,453 3,473 2,429	 (**) 20 6,592	822 4,453 3,473 2,429 -20 -6,592 -9	4,129 2,720 1,843 10	9 0 (**) 3 . 22 . 6,422 6	4,129 2,720 1,843 -22 -6,422

[\$ millions]

	[\$ minions]			0		4. Data	Dalaa	Dete	
Classification	Gross Outlays	This Month Applicable Receipts	Outlays	Gross Outlays	t Fiscal Year Applicable Receipts	to Date Outlays	Gross Outlays	Fiscal Year to Applicable Receipts	Outlays
Corps of Engineers: - Continued	I				1				
Operation and Maintenance	206	i	206	2,262		2,262	2,311	I	2,311
Flood Control and Coastal Emergencies	40		40			549	636		636
Harbor Maintenance Trust Fund	157		157			1,104	1,017		1,017
Rivers and Harbors Contributed Funds	38		38			409	459		459
Other	295		295			1,342	1,083		1,083
Proprietary Receipts from the Public		507	-527	.,		-1,174			-618
Intrabudgetary Transactions	(**)		(**)	(**)		(**)			7
TotalCorps of Engineers	972	· · · · · · · · · · · · · · · · · · ·	445	. ,	· · · · · · · · · · · · · · · · · · ·	6,920	7,686	· · · · · · · · · · · · · · · · · · ·	7,068
Other Defense Civil Programs:				,	·	· ·			,
Military Retirement:									
Payment to Military Retirement Fund	·····			98,106	i	98,106	91,873	3	91,873
Military Retirement Fund	10,097		10,097	57,347		57,347	56,565		56,565
Retiree Health Care:	10,001		10,001	07,011		01,011	00,000	· ·····	00,000
Payment to Department of Defense Medicare-Eligible Retiree Health Care Fund				6,983		6,983	6,637	·	6,637
Department of Defense Medicare-Eligible Retiree Health				0,000		0,000	0,001		0,001
Care Fund	1,397	,	1,397	9,858		9,858	9,305	5	9,305
Educational Benefits	8					138	166		166
Other	82		82			326	250		250
Proprietary Receipts from the Public		0				-28			-19
Intrabudgetary Transactions	-2,223		-2,223			-117,333	-103,251		-103,251
TotalOther Defense Civil Programs	9,361						61,545		61,527
Environmental Protection Agency:			-,	,		,	- ,		- /-
Science and Technology	55	5	55	617	·	617	607	7	607
Environmental Programs and Management	220		220			2,164	2,102		2,102
State and Tribal Assistance Grants	230		230	,		3,114	3,547		3,547
Payment to the Hazardous Substance Superfund				1,153		1,153	1,077		1,077
Hazardous Substance Superfund	 117	-	 117			1,135	1,077	-	1,077
Other	23			,			236		184
Proprietary Receipts from the Public	20	00					200		-221
Intrabudgetary Transactions	4		4			-1,158	-1,063		-1,063
Offsetting Governmental Receipts		0		,	0.4		1,000		-23
TotalEnvironmental Protection Agency	649		578			6,901	7,763	· · · · · · · · · · · · · · · · · · ·	7,466
Executive Office of the President:				.,		0,001	.,		.,
The White House	5		5	51		51	51	1	51
Office of Management and Budget	g		9			90		-	87
Unanticipated Needs	3		3			90 20	17		17
Other	23	、	23			196	229		229
	20		(**)		(**)				
Proprietary Receipts from the Public Intrabudgetary Transactions	(**)	. (**)		(**)	()	(**)	-4((**) -40
TotalExecutive Office of the President	40		(**) 40	()	· · · · · · · · · · · · · · · · · · ·	(**) 357	-40		343
	+0	()	40	337	()	337		• ()	343
General Services Administration:				7.47		7.47			
Real Property Activities	-99					-747	-41		-41
Supply and Technology Activities	-146					-283			-69
General Activities	-3		-3			222	212		212
Proprietary Receipts from the Public									-43
Intrabudgetary Transactions	-3		-3			-10	-12		-12
TotalGeneral Services Administration	-250	-10	-240	-818	69	-887	90) 43	47
International Assistance Programs:									
Millennium Challenge Corporation	39)	39	563	۰	563	497	7	497
International Security Assistance:									
Foreign Military Financing Program	116	i	116	4,879		4,879	5,885	5	5,885
Economic Support Fund	-1,077		-1,077			1,263	4,022		4,022
Other	177		177			813			
Proprietary Receipts from the Public	·····							04	-61
TotalInternational Security Assistance	-785		-785			6,956	10,966		10,897
Multilateral Assistance:				.,		.,	.,		,,
Contribution to the International Development									
Association				1,001		1 001	1,097	7	1,097
Other	2		2			1,001 715			1,097
Other TotalMultilateral Assistance	2	<u>.</u>	2			1,716	1,257		2,354
			2	1,710		1,710	2,354	+	2,334
Agency for International Development:									

[\$ millions]

		[\$ millions]			Fiscal Year	to Data	Prior Fiscal Year to Date		
Classification	Gross	Applicable	Outlass	Gross	Applicable		Gross	Applicable	
	Outlays	Receipts	Outlays	Outlays	Receipts	Outlays	Outlays	Receipts	Outlays
International Assistance Programs: - Continued									
Development Assistance Program	194		194	1,892		1,892	2,103		2,103
Assistance for Europe, Eurasia and Central Asia	54		54	509		509	541		541
International Disaster Assistance	657		657	4,633		4,633	3,569		3,569
Operating Expenses Other	68		68	1,133		1,133	1,151		1,15
Proprietary Receipts from the Public	2,055	2,009	2,055	2,761	0.055	2,760 -2,055	433		
Intrabudgetary Transactions	-2	,	-2,009	-4	,	-2,033	-83		-30
TotalAgency for International Development	3,026		1,017	10,924		8,868	7,715		
Overseas Private Investment Corporation:									
Overseas Private Investment Corporation Accounts	5		5	13		13	41	41	(**
TotalOverseas Private Investment Corporation	5		5	13		13	41	41	(**
Peace Corps	27	(**)	27	289	2	287	373	1	373
Military Sales Program:									
Foreign Military Sales Trust Fund	2,344		2,344	28,532		28,532	30,378		30,378
Other	-4		-12	-26		-133	61		25
Proprietary Receipts from the Public			-3,165			-30,314			-33,815
Other	33		-178	323	•	-389	457		-269
TotalInternational Assistance Programs	4,689	5,394	-705	49,290	33,191	16,099	52,842	34,848	17,994
National Aeronautics and Space Administration:									
Science	525		525	5,440		5,440	5,532		5,532
Aeronautics	67		67	627		627	699		699
Exploration	401		401	5,112		5,112	4,333		-
Cross Agency Support Space Operations	245 229		245 229	2,476 3,345		2,476 3,345	2,281 3,752		2,281 3,752
Other	136		136	1,321		1,321	1,233		1,233
Proprietary Receipts from the Public		(**)	(**)		4	-1			
Intrabudgetary Transactions	(**)		(**)	-1		-1	(**)		(**
TotalNational Aeronautics and Space Administration	1,602	(**)	1,601	18,320	1	18,319	17,830		
National Science Foundation:									
Research and Related Activities	651		651	4,580		4,580	4,586		4,586
Education and Human Resources	74		74	708		708	759		759
Other	44		44	495		495	493		493
Proprietary Receipts from the Public		8	-8			-29			-24
TotalNational Science Foundation	770	8	761	5,782	29	5,754	5,838	24	5,814
Office of Personnel Management:									
Government Payment for Annuitants, Employees Health and	4.450		4 4 5 0	44.000		44.000	40.050		40.050
Life Insurance Benefits Postal Service Retiree Health Benefits Fund	1,150		1,150 339	11,293		11,293	10,959		10,959
Civil Service Retirement and Disability Fund	339 7,981		7,981	3,361 77,096		3,361 77,096	3,236 76,100		3,236 76,100
Employees Life Insurance Fund	306	 315	-9	3,168		-578	2,742		-443
Employees and Retired Employees Health Benefits Fund	4,923		65	48,882		-592	46,817		-980
Other	58		58	333		333	143		
Proprietary Receipts from the Public		(**)	(**)		F 4	-54		0	
Intrabudgetary Transactions:									
Postal Service Contributions	(**)		(**)	-1,021		-1,021	-1,149		-1,149
Civil Service Retirement and Disability Fund:									
Other	-3		-3	-32		-32	-31		-31
TotalOffice of Personnel Management	14,754	5,174	9,581	143,079	53,275	89,804	138,818	50,985	87,832
Small Business Administration:									
Salaries and Expenses	174		174	1,425		1,425	294	. ,	294
Business Loans Program	4,482		4,482	293,426		293,425	522,455		522,454
Disaster Loans Program Other	1,505 6,799	. ,	1,505 6,797	3,770 39,396	. ,	3,769 39,379	21,867 20,025	. ,	21,866 20,007
Proprietary Receipts from the Public	0,799	-103	103		05	-95	20,023	4 500	-1,522
Intrabudgetary Transactions	(**)		(**)	1		1	1		1,022
TotalSmall Business Administration	12,960		13,061	338,018		337,904	564,641		563,101
Social Security Administration:								· ·	
Payments to Social Security Trust Funds	10,623		10,623	34,766		34,766	39,556		39,556
Supplemental Security Income Program	9,339		9,339	54,539		54,539	55,187		55,187
Federal Old-Age and Survivors Insurance Trust Fund									
(Off-Budget):			82,733	816,388		816,388	780,624	·	780,624
(Off-Budget): Renefit Payments	80 722					010.000	100,024		100,024
Benefit Payments	82,733 329					-	3 138		3 139
Benefit Payments Administrative Expenses	82,733 329		329	3,254	·	3,254	3,138 4,844		3,138 4,844
Benefit Payments	329				·	-	3,138 4,844		3,138 4,844

		This Month		Current	Fiscal Year	to Date	Prior Fiscal Year to Date		
Classification	Gross Outlays	Applicable Receipts	Outlays	Gross Outlays	Applicable Receipts	Outlays	Gross Outlays	Applicable Receipts	Outlays
Social Security Administration: - Continued									
Federal Disability Insurance Trust Fund (Off-Budget):									
Benefit Payments	11,666		11,666	117,568	۰	117,568	120,579		120,57
Administrative Expenses	221		221	2,216	i	2,216	2,063		2,00
Payment to Railroad Retirement Account				107		107	144		14
TotalFederal Disability Insurance Trust Fund								·	
(Off-Budget)	11,887		11,887	119,892		119,892	122,785		122,78
Other	34		34			183	437		43
Proprietary Receipts from the Public:	54	• •••••	54	103		105	437		4.
On-Budget		213	-213		1,980	-1,980		2,371	-2,3
Off-Budget	·····	213	-213		0.4			404	-2,3
Intrabudgetary Transactions:		۷ ک	-2		. 24	-24		121	- 1.
	10 600		10 622	24 765		24 765	-39,555		-39,5
Off-Budget ³	-10,623		-10,623	-34,765		-34,765			
TotalSocial Security Administration	104,322	215	104,107	999,049	2,004	997,044	967,016	2,492	964,5
ndependent Agencies									
Broadcasting Board of Governors	36	(**)	36	636	i (**)	636	613	(**)	6
Bureau of Consumer Financial Protection	47	· ·····	47	576		576	420		42
Corporation for National and Community Service	90		90	769		768	793		7
Corporation for Public Broadcasting				640		640	540		5
District of Columbia:									
Courts	26		26	261	(**)	261	265		2
General and Special Payments	67		45				613		
Equal Employment Opportunity Commission	30		29						
Export-Import Bank of the United States	721		667				171		
Federal Communications Commission:									
Universal Service Fund	665		665	7,198	·	7,198	6,763		6,7
Other	327		321	2,090		2,063	1,918		
	521	0	521	2,030	21	2,003	1,910	24	1,0,
Federal Deposit Insurance Corporation:	0.30		070	= 0.0=		==	0.455		
Deposit Insurance Fund	378		378			-5,207	-3,457		-3,4
FSLIC Resolution Fund	(**)		(**)	(**)		(**)	21		
TotalFederal Deposit Insurance Corporation	378	(**)	378	-5,207	(**)	-5,207	-3,436		,
Federal Drug Control Programs	41		41	358		358	301		30
Federal Housing Finance Agency	24	·	24	259		259	240		24
Institute of Museum and Library Services	37	·	37	226	; (**)	226	179	2	1
Intelligence Community Management Account	84	·	84	452		452	459		4
Legal Services Corporation	39		39	426	i	426	490		4
National Archives and Records Administration	29	1	29	337	' 8	329	370	22	34
National Credit Union Administration	22	16	5	2,017	4,007	-1,990	789	2,709	-1,9
National Endowment for the Arts	18	(**)	18	153	s 1	152	144	. 1	14
National Endowment for the Humanities	14		14	152	! (**)	152	133	(**)	1:
National Labor Relations Board	20		20			227	226		2
Nuclear Regulatory Commission	67		55				740		34
Postal Service:									-
Off-Budget:									
Public Enterprise Funds	5,664	6,340	-676	79,235	81,702	-2,466	70,485	72,205	-1,7
Other				267		2,400	267		
Other	·····			55		55			20
							57		•
Railroad Retirement Board:									
Federal Windfall Subsidy	1		1			10			
Federal Payments to the Railroad Retirement Accounts	399		399	1,026		1,026	692		6
Railroad Unemployment Insurance Trust Fund:									
Benefit Payments	7		7			145			1
Transfer To Administrative Funds	1		1			15			
Other	6		6	56	i	56	112		1
Rail Industry Pension Fund:									
Benefit Payments	468		468	4,672		4,672	4,656		4,6
OASDI Certifications	(**)		(**)	-1		-1	-1		
Transfer to Administrative Funds	7		7			77	76		
Other	1		1			4			
National Railroad Retirement Investment Trust:									
Administrative Expenses	11		11	54		54	53		
	11		11	54	•	54	53		

		This Month		Curren	t Fiscal Year	to Date	Prior Fiscal Year to Date		
Classification	Gross Outlays	Applicable Receipts	Outlays	Gross Outlays	Applicable Receipts	Outlays	Gross Outlays	Applicable Receipts	Outlays
ndependent Agencies - Continued									
Railroad Social Security Equivalent Benefit Account:									
Benefit Payments	629)	629	6,383	3	6,383	6,409	Э	6,40
Transfer To Administrative Funds	2	2	2	22		22			
Other	7	·	7	25	5	25		3	
Proprietary Receipts from the Public		. 215	-215		. 5,684	-5,684		. 303	-3
Intrabudgetary Transactions:									
Payments from Other Funds to the Railroad Retirement									
Trust Funds				-4,900)	-4,900	-4,988	3	-4,9
Other	-653		-653				-2,530		-2,5
TotalRailroad Retirement Board	1,140) 215	925	6,570	5,684	885	6,72	1 303	6,4
Securities and Exchange Commission	222	2 (**)	222	1,034	2	1,032	1,017	7 1	1,0
Smithsonian Institution	106	6 (**)	106	1,006	6 (**)	1,006	1,019	9 (**)	1,0 ⁻
Tennessee Valley Authority	2,972	2 3,157	-185	31,263	31,966	-703	47,387	7 47,992	-60
Other	177	23	154	2,776	<u>491</u>	2,286	3,819	9 543	3,2
TotalIndependent Agencies	13,062	9,847	3,216	136,236	5 124,572	11,664	143,828	3 124,468	19,3
Indistributed Offsetting Receipts:									
Other Interest	(**))	(**)	(**)) (**)	(**)	(**) (**)	
Employer Share, Employee Retirement: Department of Health and Human Services:									
Federal Hospital Insurance Trust Fund:									
Federal Employer Contributions	-372	2	-372	-3,538	3	-3,538	-3,353	3	-3,3
Postal Service Employer Contributions	-49)	-49	-499)	-499	-549	э	-54
Department of State:									
Foreign Service Retirement and Disability Fund	-42	2	-42	-324	۰	-324	-316	3	-3
Other Defense Civil Programs:									
Military Retirement Fund	-1,862	2	-1,862	-30,445	;	-30,445	-26,348	3	-26,34
Department of Defense Medicare-Eligible Retiree Health Care Fund				-8,622		-8,622	-8,050)	-8,0
Office of Personnel Management:									
Civil Service Retirement and Disability Fund	-3,427	·····	-3,427	-35,143	3	-35,143	-31,397	7	-31,39
Social Security Administration:									
Federal Old-Age and Survivors Insurance Trust Fund:	4 400		4 400	44.004		44.004	40.47	-	10.4
Federal Employer Contributions	-1,498	3	-1,498	-14,004	•	-14,004	-13,475		-13,47
Federal Disability Insurance Trust Fund:	054	•	054	0.070		0.070	0.000	`	0.00
Federal Employer Contributions Other	-254		-254						-2,28
TotalEmployer Share, Employee Retirement	(**)		(**) -7,505			04.057		·	-85,78
	-7,500		-7,505	-94,937		-94,957	-05,700	J	-05,70
Interest Received by Trust Funds:									
Judicial Branch: Judicial Survivors Annuity Fund	-1		-1	-18	,	-18	-14	4	
Department of Health and Human Services:	- 1		-1	-10	s	-10	-1-	+	-
Federal Hospital Insurance Trust Fund	-16	3	-16	-2,438	2	-2,438	-5,296	3	-5,29
Federal Supplementary Medical Insurance Trust Fund	-19		-10	,		-2,430			-2,20
Department of Homeland Security:	10	,	10	2,014	· ·····	2,014	2,20	l	2,20
Oil Spill Liability Trust Fund	(**))	(**)	-50)	-50	-69	9	-(
Other	-3		-3						
Department of Labor:	-		-						
Unemployment Trust Fund	-7	·	-7	-1,260)	-1,260	-2,06	5	-2,0
Department of State:									
Foreign Service Retirement and Disability Fund	(**))	(**)	-480)	-480	-53	5	-53
Department of Transportation:									
Airport and Airway Trust Fund	-1	I	-1	-255	;	-255	-379	э	-3
Department of Veterans Affairs:									
National Service Life Insurance Fund	(**)		(**))	-60	-84	4	-1
United States Government Life Insurance Fund	(**))	(**)			('
Corps of Engineers	(**))	(**)	-55	;	-55	-132	2	-1:
Other Defense Civil Programs:									
Military Retirement Fund	-7,850		-7,850						
Educational Benefits Fund	-5		-5						-1
Armed Forces Retirement Home	(**))	(**)	(**))	(**)	-*	1	

.....

.....

.....

.....

.....

(**)

(**)

(**)

-43

-4

(**)

-39

-23,187

-70,419

-2,703

.....

.....

.....

.....

(**)

-39

-23,187

-70,419

-2,703

-1

-73

-25,076

-75,911

-2,803

.....

.....

.....

.....

.....

-1

-73

-25,076

-75,911

-2,803

(**)

(**)

(**)

-43

-4

Armed Forces Retirement Home

Environmental Protection Agency

Office of Personnel Management:

Social Security Administration:

Civil Service Retirement and Disability Fund

Federal Disability Insurance Trust Fund

Federal Old-Age and Survivors Insurance Trust Fund

		[\$ millio	ns]						
		This Month		Current	Fiscal Year	to Date	Prior Fiscal Year to Date		
Classification	Gross Outlays	Applicable Receipts	Outlays	Gross Outlays	Applicable Receipts	Outlays	Gross Outlays	Applicable Receipts	Outlays
Undistributed Offsetting Receipts: - Continued									
Independent Agencies:									
Railroad Retirement Board	-5		-5	-19		-19	-83		-83
Other	(**)		(**)	-8		-8	-20		-20
Other	(**)		(**)	-129		-129	-452		-452
TotalInterest Received by Trust Funds	-7,956		-7,956	-133,141		-133,141	-123,790		-123,790
Rents and Royalties on the Outer Continental Shelf Lands		210	-210		3,035	-3,035		3,259	-3,259
Spectrum Auction Proceeds				-4,476		-4,476			
TotalUndistributed Offsetting Receipts	-15,461	210	-15,671	-232,574	3,035	-235,608	-209,570	3,259	-212,829
Total Outlays	604,526	40,475	564,050	6,293,391	435,313	5,858,078	6,051,907	421,048	5,630,859
Total On-Budget	516,335	34,133	482,202	5,393,831	353,587	5,040,244	5,203,797	348,722	4,855,075
Total Off-Budget	88,191	6,342	81,848	899,559	81,726	817,833	848,110	72,326	775,784
Total Surplus (+) or Deficit (-)			-302,050			-2,540,000			-2,807,295
Total On-Budget		:	-295,424		-	-2,509,955		:	-2,836,771
Total Off-Budget			-6,626			-30,045			+29,476

MEMORANDUM

Receipts Offset Against Outlays (In Millions)

	Current	Comparable	
	Fiscal Year to	Period Prior	
	Date	Fiscal Year	
Proprietary Receipts	212,226	202,286	
Intrabudgetary Transactions	1,015,447	785,970	
Governmental Receipts	15,082	9,975	
Total Receipts Offset Against Outlays	1,242,756	998,231	

Includes \$4 billion for Economic Impact Payments to individuals and families.
 Includes \$564 billion for Economic Impact Payments to individuals and families.
 Includes FICA and SECA tax credits, non-contributory military service credits,

special benefits for the aged and credit for the unnegotiated OASI benefit

checks.

Note: Details may not add to totals due to rounding. ... No Transactions

(**) Less than absolute value of \$500,000

Table 6. Means of Financing the Deficit or Disposition of Surplus by the U.S. Government, July 2021 and Other Periods

[\$ millions]

Assets and Liabilities Directly Related to	(-) denot	Net Transactions es net reduction o lity or asset accou			Account Balances urrent Fiscal Year	
Budget Off-Budget Activity	This Month	Fiscal Yea This Year	r to Date Prior Year	Beginn This Year	ing of This Month	Close of This Month
Liability Accounts:			·			
Borrowing from the Public:						
Treasury Securities, Issued Under General Financing Authorities:						
Debt Held by the Public	-45,195	, ,	3,825,307	21,018,951	22,329,822	22,284,62
Intragovernmental Holdings	-56,519	216,655	-19,756	5,926,439	6,199,613	6,143,09
Total Treasury Securities Outstanding	-101,714	1,482,331	3,805,552	26,945,391	28,529,436	28,427,72
Plus Premium on Treasury Securities	4,789 -945	15,316	10,753	45,620	56,147	60,93
Less Discount on Treasury Securities Total Treasury Securities Net of Premium and Discount	-945	16,740	4,587	110,053 26,880,958	127,738 28,457,844	126,79 28,361,86
Agency Securities, Issued Under Special Financing Authorities (See		1,400,000	0,011,710	20,000,000	20,407,044	20,001,00
Schedule B; for Other Agency Borrowing, See Schedule C)	-178		-533	20,151	19,827	19,65
Total Federal Securities	-96,158	1,480,405	3,811,185	26,901,109	28,477,671	28,381,51
Deduct:						
Federal Securities Held as Investments of Government Accounts (See Schedule D)	-55,969	212,171	-21,121	5,907,764	6,175,904	6,119,93
Less Discount on Federal Securities Held as Investments of Government Accounts	. 01	144	2.057	25 727	25.062	25.97
Net Federal Securities Held as Investments of Government	-91	144	-2,057	25,727	25,962	25,87
Accounts	-55,878	212,027	-19,065	5,882,037	6,149,943	6,094,06
Total Borrowing from the Public	-40,279	1,268,378	3,830,250	21,019,071	22,327,728	22,287,44
Accrued Interest Payable to the Public	20,773	20,317	11,392	70,656	70,199	90,97
Allocations of Special Drawing Rights	83		1,757	49,709	50,375	50,45
Uninvested Balances, Deposit Funds	632	,	9,163	32,151	112,757	113,38
Miscellaneous Liability Accounts (Includes Checks Outstanding Etc.)	649		20,351	25,940	31,734	32,38
Total Liability Accounts	-18,141	1,377,126	3,872,913	21,197,527	22,592,794	22,574,65
Asset Accounts (Deduct)						
Cash and Monetary Assets:						
U.S. Treasury Operating Cash: Federal Reserve Account ¹	-392,526	-1,322,277	1,380,607	1,781,679	851,929	459,40
Balance	-392,526	-1,322,277	1,380,607	1,781,679	851,929	459,40
Special Drawing Rights:		.,022,2.1	1,000,001	.,	001,020	100,10
Total Holdings	86	798	1,953	51,733	52,445	52,53
SDR Certificates Issued to Federal Reserve Banks				-5,200	-5,200	-5,20
Balance	86		1,953	46,533	47,245	47,33
Reserve Position on the U.S. Quota in the IMF:						
U.S. Subscription to International Monetary Fund:						
Direct Quota Payments				111,629	111,629	111,62
Maintenance of Value Adjustments	195	,	4,130	5,191	6,756	6,95
Letter of Credit Issued to IMF	-4,251	-2,900	8,975	-82,546	-81,195	-85,44
Dollar Deposits with the IMF	-48	-45	20	-365	-362	-41
Receivable/Payable (-) for Interim Maintenance of Value Adjustments	4,130	2,986	-4,372	-2,698	-3,843	28
Balance	26		8,753	31,211	32,985	33,01
Loans to International Monetary Fund	-15		-775	1,770	1,104	1,089
Other Cash and Monetary Assets	241		-161	26,236	26,105	26,34
Total Cash and Monetary Assets	-392,188		1,390,377	1,887,429	959,368	567,18
Non-Federal Securities of the National Railroad Retirement						
Investment Trust	-49	2,681	-1,411	24,358	27,088	27,039
Net Activity, Guaranteed Loan Financing (See Schedule E)	59,248		-486,908	-466,713	-335,102	-275,854
Net Activity, Direct Loan Financing (See Schedule E) Miscellaneous Asset Accounts	12,351 497	-36,851 1,108	163,495 1,021	1,613,268 -677	1,564,067 -67	1,576,41 [°] 43
Total Asset Accounts	-320,142		1,066,574	3,057,664	2,215,355	1,895,21
Excess of Liabilities (+) or Assets (-)	302,000		2,806,339	18,139,863	20,377,440	20,679,44
Transactions Not Applied to Current Year's Surplus or Deficit (See			· · ·	,	· ·	
Schedule A for Details)	53	424	955		371	424
Total Budget and Off-Budget Federal Entities (Financing of Deficit (+) or Disposition of Surplus (-))	302,050	2,540,000	2,807,295	18,139,863	20,377,811	20,679,86

1 Major sources of information used to determine Treasury's operating cash balance include Federal Reserve Banks, Treasury Regional Finance Centers, Internal Revenue Service Centers, various electronic systems, and information on the Public Debt. Information is presented on a modified cash basis. Deposits are reflected as received and withdrawals are reflected as processed.

Note: Details may not add to totals due to rounding.

... No Transactions

Table 6. Schedule A-Analysis of Change in Excess of Liabilities of the U.S. Government, July 2021 and Other Periods

[\$ millions]	
---------------	--

Classification	This Manth	Fiscal Yea	r to Date
Classification	This Month	This Year	Prior Year
Excess of Liabilities Beginning of Period:			
Based on Composition of Unified Budget in Preceding Period	20,377,440	18,139,863	14,950,418
Adjustments During Current Fiscal Year for Changes in Composition of Unified Budget:			
Revisions by Federal Agencies to the Prior Budget Results			58,380
Excess of Liabilities Beginning of Period (Current Basis)	20,377,440	18,139,863	15,008,798
Budget Surplus (-) or Deficit:			
Based on Composition of Unified Budget in Prior Fiscal Year	302,050	2,540,000	2,807,295
Total Surplus (-) or Deficit (Table 2)	302,050	2,540,000	2,807,295
Total-On-Budget (Table 2)	295,424	2,509,955	2,836,771
Total-Off-Budget (Table 2)	6,626	30,045	-29,476
Transactions Not Applied to Current Year's Surplus or Deficit:			
Premium/Discount on Buyback of U.S. Treasury Securities		(**)	(**)
Other	-53	-424	-955
Total-Transactions Not Applied to Current Year's Surplus or Deficit	-53	-424	-955
Excess of Liabilities Close of Period	20,679,440	20,679,440	17,815,138

Note: Details may not add to totals due to rounding.

(**) Less than absolute value of \$500,000

... No Transactions

Table 6. Schedule B-Securities Issued by Federal Agencies Under Special Financing Authorities, July 2021 and Other Periods [\$ millions]

Classification	(-) de	Net Transactions notes net reduction liability accounts	on of	Account Balances Current Fiscal Year			
Classification	This Month	Fiscal Yea	r to Date	Beginn	ing of	Close of	
		This Year	This Year Prior Year		This Month	This Month	
Agency Securities, Issued Under Special Financing Authorities:							
Obligations Guaranteed by the United States, Issued By:							
Department of Housing and Urban Development:							
Federal Housing Administration				19	19	19	
Obligations Not Guaranteed by the United States, Issued By:							
Legislative Branch:							
Architect of the Capitol	(**)	-5	-4	58	52	53	
Independent Agencies:							
Federal Communications Commission				(**)	(**)	(**)	
National Archives and Records Administration				(**)	(**)	(**)	
Tennessee Valley Authority	-178	-497	-529	20,075	19,756	19,578	
Total Agency Securities	-178	-502	-533	20,151	19,827	19,650	

Note: Details may not add to totals due to rounding.

(**) Less than absolute value of \$500,000

Table 6. Schedule C (Memorandum)-Federal Agency Borrowing Financed Through the Issue of Treasury Securities,July 2021 and Other Periods

		Transactions		A C		
Classification	This Month	Fiscal Yea This Year	r to Date Prior Year	Beginn This Year	ing of This Month	Close of This Month
		This real	Thorreat	This real		
Borrowing from the US Treasury:						
Department of Agriculture: Farm Service Agency:						
Commodity Credit Corporation	-150	-17,037	-12,955	27,609	10,722	10,57
Agricultural Credit Insurance Fund		861	839	14,721	15,582	15,58
Farm Storage Facility Loans	(**)	201	72	1,242	1,442	1,44
Apple Loans Fund	()			(**)	(**)	(*
Emergency Boll Weevil Loan Fund		-3	-1	3	(**)	(*
Rural Housing Service:		Ū	•	Ū	()	1
Rural Housing Insurance		-1,532	-387	18,838	17,306	17,30
Rural Community Facility Loans Fund		418	192	11,096	11,515	11,51
Multifamily Housing Revitalization Loan Account		-51	29	549	498	49
Rural Business - Cooperative Service:						
Rural Business and Industry Loans		-19	-59	63	44	4
Rural Development Loan Fund		-19	-14	300	281	28
Rural Economic Development Loan Fund		-6	-16	218	212	21
Renewable Energy Guaranteed Loan Account			-1	1	1	
Rural Microenterprise Investment Loans		-3	(**)	44	42	4
Biorefinery Assistance Loan Account		(**)	-2	5	5	
Rural Utilities Service:		()				
Rural Water and Waste Disposal Fund		-156	222	14,002	13,846	13,84
Rural Electrification and Telecommunications Fund		-665	-359	6,679	6,014	6,0*
Rural Telephone Bank		-16	-29	89	72	
Distance Learning and Telemedicine Program		-133	-187	626	493	49
Foreign Agricultural Service				363	363	30
Department of Commerce:						
National Oceanic and Atmospheric Administration:						
Fisheries Finance	3	90	32	388	475	47
Department of DefenseMilitary Programs:						
Family Housing Improvement Loans		24	-52	1,663	1,686	1,68
Department of Education:						
College Housing and Academic Facilities Loans		(**)	(**)	14	13	
Historically Black College and University Capital Financing						
Fund		(**)	48	50	50	:
Federal Direct Student Loans	34,877	77,192	36,763	1,175,642	1,217,957	1,252,83
Teach Grant Loans	-72	-59	72	711	724	65
Temporary Student Loan Purchase Authority		-372	-3,567	33,252	32,880	32,88
Federal Family Education Loans	25	36	6,688	40,202	40,213	40,23
Department of Energy:						
Bonneville Power Administration Fund	108	221	562	5,649	5,762	5,8
Western Area Power Administration - Recovery Act				76	76	
Advanced Technology Vehicles Manufacturing Loans		289	71	180	469	40
Title 17 Innovative Technology Loans		126	26	727	852	8
Department of Health and Human Services:						
Consumer Operated and Oriented Plan				149	149	14
Consumer Operated and Oriented Plan Program Contingency Fund				58	58	ę
Department of Homeland Security:						
National Flood Insurance Fund				20,525	20,525	20,5
Disaster Assistance Loan Fund	(**)	29	5	71	100	1
Department of Housing and Urban Development:	. ,					
Public and Indian Housing Programs:						
Low-Rent Public Housing - Loans and Other Expenses				19	19	
Native Hawaiian Housing Loans		(**)	1	1	1	
Housing Programs:		. , ,				
Emergency Homeowners' Relief Fund	2	2				
Emergency nomeowners relief fund	18,228	18,228	14,336	51,817	51,817	70,0
Federal Housing Administration						,
			6	6	6	
Federal Housing Administration			6	6 10	6 10	-
Federal Housing Administration Home Ownership Preservation Equity Fund Green Retrofit Program for Multifamily Housing-Recovery Act	•••••					
Federal Housing Administration Home Ownership Preservation Equity Fund	•••••					

Table 6. Schedule C (Memorandum)-Federal Agency Borrowing Financed Through the Issue of Treasury Securities, July 2021 and Other Periods - Continued

		Transactions		Account Balances Current Fiscal Year			
Classification	This Month	Fiscal Yea		Beginniı	_	Close of	
		This Year	Prior Year	This Year	This Month	This Month	
Borrowing from the US Treasury: - Continued							
Assistance to American Samoa Loan Fund		(**)	(**)	8	8		
Department of Labor:							
Black Lung Disability Trust Fund		-110	110	4,752	4,642	4,64	
Department of State:							
Repatriation Loans		2	3	5	7		
Department of Transportation:							
Federal Highway Administration:							
Transportation Infrastructure Finance and Innovation Fund	4	991	2,234	15,155	16,141	16,14	
Federal Railroad Administration:							
Railroad Rehabilitation and Improvement Loan Fund		(**)	288	1,403	1,403	1,40	
Other				(**)	(**)	(*	
Minority Business Resource Center Fund			(**)	(**)	(**)	(*	
Maritime Administration:			()	· · · ·	()	, ,	
Maritime Guaranteed Loan (Title XI) Fund			-2	125	125	12	
Department of the Treasury:							
Departmental Offices:							
Community Development Financial Institutions Fund	(**)	-4	7	102	98	ę	
Temporary Credit and Liquidity Program			-27	2,357	2,357	2,35	
Troubled Asset Relief Program		-5	-21	2,337	2,337	2,00	
Small Business Lending Financing Fund		1	-104	47	47	2	
ESF - Economic Stabilization Program	10	-62,962	84,730	87,102	24,130	24,14	
Federal Financing Bank Revolving Fund	261	-1,150	8,557				
	201	-1,150	0,007	71,373	69,963	70,22	
Department of Veterans Affairs:		540	50	500	4.054	4.00	
Veterans Housing Benefit Program Fund		548	50	503	1,051	1,05	
Native American Veteran Housing Fund		6	3	80	87	8	
Vocational Rehabilitation Loan Fund		2	2	1	3		
Corps of Engineers:		(++)	(***)	(**)			
Washington Aqueduct		(**)	(**)	(**)		••••	
Environmental Protection Agency:							
Water Infrastructure Finance and Innovation Loan Program	37	441	217	222	626	66	
International Assistance Programs:							
International Security Assistance:							
Foreign Military Loan Program				1,756	1,756	1,75	
Military Debt Reduction	39	39	-48			3	
Agency for International Development:							
Development Credit Authority Loan Fund			-8				
Overseas Private Investment Corporation			-3,829				
United States International Development Finance Corporation	109	2,570	5,266	4,678	7,139	7,24	
Small Business Administration:							
Business Loan Fund		26	187	2,528	2,554	2,55	
Disaster Loan Fund	17,000	38,782	206,118	173,646	195,428	212,42	
Independent Agencies:							
Export-Import Bank of the United States	(**)	3		15,388	15,391	15,39	
Presidio Trust				45	45	4	
Railroad Retirement Board:							
Social Security Equivalent Benefit Account	415	-594	-444	4,384	3,375	3,79	
Smithsonian Institution:							
John F. Kennedy Center Parking Facilities				20	20	2	
Other:							
Borrowing from the US Treasury - Other	(**)	(**)	(**)	(**)	(**)	(*	
Total Borrowing from the US Treasury	70,896	56,228	345,643	1,813,390	1,798,723	1,869,61	
Borrowing from the Federal Financing Bank:		,		,,	,, -	,,-	
Department of Agriculture:							
Pural Litilities Service:		4 070	4.050	40.050	40.004	40.50	
Rural Utilities Service:	202	1,879	1,858	46,652	48,294	48,53	
Rural Electrification and Telecommunications Fund	237						
Rural Electrification and Telecommunications Fund Department of Education:	237						
Rural Electrification and Telecommunications Fund Department of Education: Historically Black College and University Capital Financing		. <u>.</u>					
Rural Electrification and Telecommunications Fund Department of Education: Historically Black College and University Capital Financing Fund	237 3	-1,348	20	1,502	151	1	
Rural Electrification and Telecommunications Fund Department of Education: Historically Black College and University Capital Financing Fund Department of Energy:							
Rural Electrification and Telecommunications Fund Department of Education: Historically Black College and University Capital Financing Fund		-1,348 -443 827	20 -443 1,672	1,502 1,027 14,421	151 584 15,278	15 58 15,24	

Table 6. Schedule C (Memorandum)-Federal Agency Borrowing Financed Through the Issue of Treasury Securities, July 2021 and Other Periods - Continued

	[\$ millio	ons]					
		Transactions		Account Balances Current Fiscal Year			
Classification	This Manth	Fiscal Yea	r to Date	Beginn	ing of	Close of	
	This Month	This Year	Prior Year	This Year	This Month	This Month	
Borrowing from the Federal Financing Bank: - Continued							
Department of Health and Human Services:							
Health Maintenance Organization Loan and Loan Guarantee Fund				(**)	(**)	(**)	
Department of Housing and Urban Development:							
Housing Programs:							
Federal Housing Administration	42	251	350	2,364	2,574	2,616	
Department of Transportation:							
Maritime Administration:							
Maritime Guaranteed Loan (Title XI) FFB Financing Account		-11	326	326	315	315	
Department of the Treasury:							
Departmental Offices:							
Community Development Financial Institutions Fund	9	59	85	1,155	1,205	1,214	
Department of Veterans Affairs:							
Guaranteed Transitional Housing Loans for Homeless Veterans	(**)	(**)	(**)	4	4	4	
Independent Agencies:							
Postal Service		-3,000	3,400	14,000	11,000	11,000	
Total Borrowing from the Federal Financing Bank	260	-1,785	7,267	81,451	79,405	79,666	

Note: Details may not add to totals due to rounding.

Note: This table includes lending by the Federal Financing Bank accomplished by the purchase of agency financial assets, by the acquisition of agency debt securities, and by direct loans on behalf of an agency. The Federal Financing Bank borrows from Treasury and issues its own securities and in turn may loan

these funds to agencies in lieu of agencies borrowing directly through Treasury or issuing their own securities.

... No Transactions

(**) Less than absolute value of \$500,000

Table 6. Schedule D-Investments of Federal Government Accounts in Federal Securities, July 2021 and Other Periods [\$ millions]

Classification	Net I	Purchases or Sale	s (-)		es Held as Invest urrent Fiscal Year	
Classification	This Month	Fiscal Yea	ar to Date	Beginni	ing of	Close of
	This Month	This Year	Prior Year	This Year	This Month	This Month
Federal Funds:						
Department of Agriculture		16	16	238	254	254
Department of Commerce	2	2	2			2
Department of DefenseMilitary Programs:	(++)	(++)	(++)			
Defense Cooperation Account Department of Energy	(**) -36	(**) 552	(**) 286	8 56,008	8	8
Department of Health and Human Services		15,979	200 11,006		56,596 15,979	56,560 15,979
Department of Homeland Security		-132	214	1,645	1,513	1,513
Department of Housing and Urban Development:		102	2	1,010	1,010	1,010
Housing Programs:						
Federal Housing Administration Fund	12,661	24,324	16,285	67,937	79,600	92,261
Government National Mortgage Association:						
Guarantees of Mortgage-Backed Securities	(**)	2,325	-7,760	8,525	10,849	10,850
Department of the Interior	-78	2,365	164	10,350	12,793	12,715
Department of Justice	(**)	(**)	149	168	168	168
Department of Labor	390	3,023	6,322	45,575	48,207	48,597
Department of State:						
Foreign Service Retirement and Disability Fund	2	10	8	33	41	43
Other		(**)	-3	12	12	12
Department of Transportation	-121	-140	1 11 122	2,353	2,333	2,213
Department of the Treasury	-8	12,375	-11,432	12,472	24,854	24,846
Department of Veterans Affairs: Veterans Reopened Insurance Fund	-1	-13	-15	66	53	52
Servicemen'S Group Life Insurance Fund	-1	1,061	610	1,262	2,323	2,323
Other Defense Civil Programs:		1,001	010	1,202	2,020	2,020
Uniformed Services Retiree Health Care Fund	855	17,835	12,796	268,894	285,874	286,729
International Assistance Programs		137	6,287	6,165	6,302	6,302
Office of Personnel Management:			-, -	-,	-,	-,
Postal Service Contributions	-338	-2,340	-2,088	41,868	39,866	39,528
Independent Agencies:						
Federal Deposit Insurance Corporation:						
Deposit Insurance Fund	-377	5,078	3,250	108,949	114,403	114,027
FSLIC Resolution Fund	(**)	(**)	9	881	882	882
Federal Housing Finance Agency	-19	72	66	98	190	171
National Credit Union Administration	-19	1,912	1,907	17,791	19,721	19,702
Postal Service	970	9,158	5,185	14,991	23,179	24,149
Tennessee Valley Authority			-25			
Other Treasury Securities	-54	-368	-586	11,325	11,011	10,957
Other	-54	-1,670	-4,535	3,913	2,193	2,243
Total Treasury Securities	13,880	91,561	38,119	681,526	759,207	773,087
Total Federal Funds	13,880	91,561	38,119	681,526	759,207	773,087
Trust Funds:	13,000	31,301	50,119	001,520	759,207	113,001
Legislative Branch:						
Library of Congress	1	10	1	25	35	35
United States Tax Court	(**)	(**)	(**)	13	13	13
Other	1	5	3	31	35	36
Judicial Branch:		•	0	0.		
Judicial Retirement Funds	3	188	149	1,443	1,628	1,631
Department of Agriculture				6	6	6
Department of Commerce		4,492	-1,702	7,666	12,157	12,157
Department of DefenseMilitary Programs:						
Voluntary Separation Incentive Fund	-4	-1	1	75	78	74
Other	23	-223	-43	1,795	1,549	1,572
Department of Health and Human Services:						
Federal Supplementary Medical Insurance Trust Fund	-28,176	62,072	-35,441	87,477	177,726	149,550
Other	-17,118	-17,701	-72,224	137,733	137,150	120,032
Department of Homeland Security	50	492	348	9,400	9,843	9,893
Department of the Interior	-15	6	67	104	125	110
Department of Labor: Unemployment Trust Fund	-10,211	1,851	-24,826	50,515	62,576	52,365
Other	-10,211	-11	-24,820	47	62,576	36
	-0	-11	-20	4/	+4	

Other Department of State:

Table 6. Schedule D-Investments of Federal Government Accounts in Federal Securities, July 2021 and Other Periods - Continued

[\$ millions]

Classification	Net P	urchases or Sales	: (-)	Securiti	es Held as Invest		
			,()		urrent Fiscal Year		
		Fiscal Yea	r to Date	Beginni	ing of	Close of	
	This Month	This Year	Prior Year	This Year	This Month	This Month	
Trust Funds: - Continued							
Foreign Service Retirement and Disability Fund	-38	148	471	19,981	20,167	20,129	
Other		4	(**)	46	50	50	
Department of Transportation:							
Airport and Airway Trust Fund	178	9,719	-4,874	7,900	17,441	17,619	
Highway Trust Fund	-2,857	2,623	-13,631	12,081	17,560	14,703	
Department of the Treasury	-76	-103	-158	3,727	3,700	3,624	
Department of Veterans Affairs:							
General Post Fund, National Homes	-18	-30	-6	112	100	82	
National Service Life Insurance	-48	-386	-415	1,946	1,607	1,560	
United States Government Life Insurance Fund	(**)	(**)	(**)	2	2	2	
Veterans Special Life Insurance Fund	-19	-124	-100	1,222	1,117	1,098	
Corps of Engineers	-22	216	172	9,288	9,526	9,504	
Other Defense Civil Programs:							
Military Retirement Fund	-899	100,409	79,203	916,264	1,017,572	1,016,673	
Other	-1	-55	-55	1,143	1,089	1,088	
Environmental Protection Agency	-39	419	113	5,828	6,287	6,248	
National Aeronautics and Space Administration		(**)	-1	15	15	15	
Office of Personnel Management:							
Civil Service Retirement and Disability Fund							
Treasury Securities	-4,088	-14,061	-15,277	962,083	952,110	948,022	
Employees Life Insurance Fund	669	568	415	49,129	49,028	49,697	
Employees and Retired Employees Health Benefits Fund	-65	560	938	28,331	28,956	28,891	
Social Security Administration:							
Federal Old-Age and Survivors Insurance Trust Fund	-6,927	-32,213	27,184	2,811,213	2,785,928	2,779,001	
Federal Disability Insurance Trust Fund	-336	210	1,010	97,209	97,756	97,420	
Independent Agencies:							
Harry S Truman Scholarship Foundation		-9	-14	34	25	25	
Japan-United States Friendship Commission		1		33	34	34	
Railroad Retirement Board							
Treasury Securities	196	615	-489	1,736	2,155	2,351	
Agency Securities			1	1	1	1	
Other							
Treasury Securities	-7	918	-32	585	1,509	1,503	
Total Treasury Securities	-69,849	120,610	-59,241	5,226,238	5,416,697	5,346,847	
Total Agency Securities			1	1	1	1	
Total Trust Funds	-69,849	120,610	-59,240	5,226,239	5,416,698	5,346,848	
Grand Total	-55,969	212,171	-21,121	5,907,764	6,175,904	6,119,935	

Note: Details may not add to totals due to rounding.

Note: Investments are in Treasury securities unless otherwise noted.

... No Transactions

(**) Less than absolute value of \$500,000

Table 6. Schedule E-Net Activity, Guaranteed and Direct Loan Financing, July 2021 and Other Periods [\$ millions]

	[\$ millio	onsj				
Classification	(-) der	Net Transactions notes net reductio asset accounts	n of		ccount Balances urrent Fiscal Year	
		Fiscal Yea	r to Date	Beginn	ing of	Close of
	This Month	This Year	Prior Year	This Year	This Month	This Month
Guaranteed Loan Financing Activity:						
Department of Agriculture:						
Farm Service Agency:	(++)					
Commodity Credit Corporation Export Fund	(**)	-22	-35	161	140	13
Agricultural Credit Insurance Fund	63	57	-9	-208	-214	-18
Natural Resources Conservation Service: Agricultural Resource Conservation Demonstration Program				(**)	(**)	('
Rural Housing Service:				()	()	(
Rural Community Facility Loans	(**)	2	1	-31	-29	-:
Rural Housing Insurance Fund	-31	-251	-41	-135	-355	-38
Rural Business - Cooperative Service:						
Rural Business and Industry Loans	(**)	-80	15	-105	-185	-18
Renewable Energy Guaranteed Loan Account	-1	-9	-4	-35	-43	-4
Biorefinery Assistance Loan Account		-37	-1	-38	-75	-7
Rural Utilities Service:						
Rural Water and Waste Disposal Fund	(**)	(**)	(**)	-25	-25	-2
Department of Commerce:						
General Administration:				_	_	
Emergency Oil, Gas, and Steel Account				5	5	
Department of DefenseMilitary Programs Department of Education:		•••••		-52	-52	-5
Office of Student Financial Assistance:						
Federal Family Education Loans	-736	-3,273	-2,446	21,245	18,708	17,97
Department of Energy:		0,210	2,110	2.,2.0	10,100	,01
Title 17 Innovative Technology Loans		67	-53	-184	-117	-11
Department of Health and Human Services:						
Health Resources and Services Administration:						
Health Center Loans	-1	-1	(**)	-1	-1	
Health Education Assitance Loans				-70	-70	-7
Department of Housing and Urban Development:						
Public and Indian Housing Programs:						
Indian Housing Loans	-2	-11	20	-123	-133	-13
Native Hawaiian Housing Loans	(**)	(**)	-2	-3	-3	
Community Planning and Development:	4	1	0	E	6	
Community Development Loans	-1	-1	9	-5	-6	
Housing Programs: FHA-Mutual Mortgage Insurance Loans	12,912	18,244	11,752	32,402	37,734	50,64
FHA-General and Special Risk Fund	56	1,123	4,424	2,328	3,395	3,45
Home Ownership Preservation Entity Fund	1	(**)	18	1	(**)	0,10
Government National Mortgage Association:	· ·	()		•	()	
Guarantees of Mortgage-Backed Securities	-154	-1,484	-1,920	6,350	5,020	4,86
Department of the Interior:						
Bureau of Indian Affairs and Bureau of Indian Education	(**)	-12	-6	-85	-97	-9
Department of Transportation:						
Office of the Secretary:						
Minority Business Resource Center Fund		·····	(**)	(**)	(**)	(*
Federal Highway Administration:						
Transportation Infrastructure Finance and Innovation Fund		·····		(**)	(**)	(*
Maritime Administration:	(**)		40			
Maritime Guaranteed Loan (Title XI) Fund	(**)	-1	-19	11	11	1
Department of the Treasury: Departmental Offices:						
Air Transportation Stabilization Fund				(**)	(**)	(*
Troubled Assets Insurance Financing Fund				(**)	(**)	(*
Troubled Assets Relief Program				-1	-1	(
Department of Veterans Affairs:						
Veterans Benefits Administration:						
Veterans Housing Benefit Program Fund	-147	361	1,549	-8,103	-7,595	-7,74
International Assistance Programs:						
Agency for International Development:						

Table 6. Schedule E-Net Activity, Guaranteed and Direct Loan Financing, July 2021 and Other Periods - Continued [\$ millions]

	[\$ milli	onsj				
Classification		Net Transactions notes net reductio asset accounts	n of		ccount Balances urrent Fiscal Year	
		Fiscal Yea	r to Date	Beginn	ing of	Close of
	This Month	This Year	Prior Year	This Year	This Month	This Month
	'		I	I		
Guaranteed Loan Financing Activity: - Continued						
Ukraine Export Credit Insurance Fund				-910	-910	-910
Loan Guarantees to Israel				-1,083	-1,083	-1,083
Urban and Environmental Credit Guaranteed Loans	•••••	•••••		-1,083	-1,083	-1,083 -38
		•••••		-38	-30	-30
Microenterprise and Small Enterprise Development		•••••		-99		-99
Development Credit Authority Loan Fund		•••••	2		-99	
Tunisia Loan Fund			(**)	-1,175	-1,175	-1,17
Overseas Private Investment Corporation			23	278	278	278
United States International Development Finance Corporation	-17	52	24	-5	64	47
Microenterprise and Small Enterprise Development				(**)	(**)	(**
Urban and Environmental Credit	(**)	3	2	4	7	7
Small Business Administration:						
Business Loan Fund	47,593	175,468	-500,478	-516,704	-388,830	-341,236
Independent Agencies:						
Export-Import Bank of the United States	-320	244	181	-277	287	-33
Net Activity, Guaranteed Loan Financing	59,214	190,440	-486,992	-466,713	-335,487	-276,273
Direct Loan Financing Activity:						
Department of Agriculture:						
Farm Service Agency:						
Agricultural Credit Insurance Fund	-21	511	858	13,003	13,535	13,514
Farm Storage Facility Loans	3	140	21	866	1,003	1,006
Apple Loans Fund				(**)	(**)	(**
Emergency Boll Weevil Loan Fund		-2	-2	2	(**)	(**
Rural Housing Service:		2	2	2	()	(
Rural Community Facility Loans Fund	-17	418	215	10,145	10,580	10,563
Rural Housing Insurance Fund	-72	-765	-437	15,588	14,895	14,823
5	-12	-703	-437	478	487	485
Multifamily Housing Revitalization Loan Account	-2	1	33	470	407	400
Rural Business - Cooperative Service:	(**)	4	(**)	(**)	4	
Rural Business and Industry Loan Fund	(**)	-1	(**)	(**)	-1	-1
Rural Development Loan Fund	-1	-23	-15	274	252	25
Rural Economic Development Loan Fund	-1	(**)	-8	184	184	184
Rural Microenterprise Investment Loans	(**)	-1	(**)	40	38	38
Rural Utilities Service:						
Rural Water and Waste Disposal Loans	-123	-630	-271	12,163	11,657	11,534
Rural Electrification and Telecommunications Fund	211	1,767	2,224	49,609	51,164	51,375
Rural Telephone Bank	(**)	-13	-14	74	61	61
Distance Learning and Telemedicine Program	(**)	-52	-59	459	407	407
Rural Development Insurance Fund				1,065	1,065	1,065
Foreign Agricultural Service:						
P.L. 480 Direct Loan Fund	-2	-56	-85	335	282	280
International Debt Reduction		-6	-4	-72	-78	-78
Department of Commerce:						
National Oceanic and Atmospheric Administration:						
Fisheries Finance	-6	-34	-8	387	360	353
Department of DefenseMilitary Programs	-4	-45	-128	1,659	1,619	1,614
Department of Education:						
Office of Postsecondary Education:						
College Housing and Academic Facilities Loans		-2	(**)	3	1	
Historically Black College and University Capital Financing			()			
Fund	3	-1,327	61	1,330	(**)	3
Office of Student Financial Assistance:		.,021		.,000		
Federal Direct Student Loans	1,989	6,169	-40,010	1,147,309	1,151,489	1,153,478
Teach Grant Loans	-73	-93	49	670	650	577
Temporary Student Loan Purchase Authority	-73	-93	-9,075	48,326	46,796	44,544
	-2,232	-3,762	-9,075	40,320	40,790	44,044
Department of Energy:		404	225	4 474	1.040	4.044
Advanced Technology Vehicles Manufacturing Loans		-134	-335	1,174	1,040	1,040
Title 17 Innovative Technology Loans	-30	968	1,712	14,293	15,291	15,26
Department of Health and Human Services:						
Consumer Operated and Oriented Plan	-7	-45	-9	118	79	73
Consumer Operated and Oriented Plan Program Contingency Fund	-2	-3	(**)	56	55	53
Department of Homeland Security:						

Department of Homeland Security:

Table 6. Schedule E-Net Activity, Guaranteed and Direct Loan Financing, July 2021 and Other Periods - Continued

[\$ millions]

Classification		Net Transactions notes net reductio asset accounts	n of		ccount Balances urrent Fiscal Year	
Classification			n da Dada	Denim		
	This Month	Fiscal Yea		Beginn	_	Close of This Month
		This Year	Prior Year	This Year	This Month	
Direct Loan Financing Activity: - Continued						
Disaster Assistance Loan Fund	-1	22	-4	34	57	56
Department of Housing and Urban Development:						
Housing Programs:						
Emergency Homeowners' Relief Fund	(**)	-1	(**)	-1	-2	-2
FHA-Mutual Mortgage Insurance Loans				(**)	(**)	(**
FHA-General and Special Risk Fund	48	286	266	2,402	2,640	2,68
Green Retrofit Program for Multifamily Housing Fund	(**)	-3	1	7	4	
Department of the Interior:						
Bureau of Reclamation		-3	-3	29	26	26
Bureau of Indian Affairs and Bureau of Indian Education	(**)	(**)	(**)	2	1	-
Assistance to American Samoa Loan Fund		-1	-1	8	7	
Department of State:						
Administration of Foreign Affairs: Repatriation Loans	(**)	-4	-1	2	-2	-2
Department of Transportation:	(***)	-4	-1	2	-2	-2
Federal Highway Administration:						
Transportation Infrastructure Finance and Innovation Fund	-432	-1.939	-3.262	14,984	13.477	13,046
Tiger Tifia Loan Fund	-432	-1,339	-3,202	62	61	60
Federal Railroad Administration:	1	2		02	01	00
Railroad Rehabilitation and Improvement Loan Fund	-2	-702	202	1,310	611	608
Maritime Administration:				.,		
Maritime Guaranteed Loan (Title XI) FFB Financing Account		-11	312	317	306	306
Department of the Treasury:						
Departmental Offices:						
Community Development Financial Institutions Fund	9	54	90	1,255	1,301	1,310
GSE Mortgage-Backed Securities Purchase Program				4,613	4,613	4,613
Temporary Credit and Liquidity Program	-78	-1,091	-1,221	2,200	1,188	1,110
Troubled Asset Relief Program	(**)	-6	64	19	13	13
Small Business Lending Program	-3	-12	-9	45	36	33
ESF - Economic Stabilization Program	-11	-63,150	84,730	87,102	23,963	23,952
Bureau of the Fiscal Service		·····		(**)	(**)	(**
Department of Veterans Affairs:						
Veterans Benefits Administration:	_					
Veterans Housing Benefit Program Fund	-6	-15	11	406	397	391
Native American Veteran Housing Fund	-2	-10	-1	69	60	58
Transitional Housing Loans	(**)	(**)	(**)	(**)	(**)	(**)
Vocational Rehabilitation Loan Fund	(**)	(**)	(**)	(**)	(**)	(**
Environmental Protection Agency:	24	427	216	222	614	640
Water Infrastructure Finance and Innovation Loan Program International Assistance Programs:	34	427	216	222	614	649
International Security Assistance:						
Foreign Military Loan Program	-405	-809	-844	1,724	1,319	915
Military Debt Reduction			-36	(**)	(**)	(**
Agency for International Development:				()	()	V .
International Debt Reduction		·····	-26	-172	-172	-172
Overseas Private Investment Corporation			42	2,902	2,902	2,902
International Monetary Programs				-278	-278	-278
United States International Development Finance Corporation	186	1,861	637	652	2,326	2,513
International Debt Reduction	(**)	(**)	(**)	-9	-9	-1(
Small Business Administration:						
Business Loan Fund	(**)	-12	10	202	190	190
Disaster Loan Fund	13,778	25,948	130,399	162,429	174,599	188,377
Independent Agencies:						
Export-Import Bank of the United States	-393	-2,260	-2,793	11,197	9,330	8,937
Federal Communications Commission:						
Spectrum Auction Loan Fund	(**)	(**)		(**)	(**)	(**)
Net Activity, Direct Loan Financing	12,313	-38,468	163,495	1,613,268	1,562,487	1,574,800

Note: Details may not add to totals due to rounding.

Note: Federal credit programs provide benefits to the public in the form of direct loans and loan guarantees. This table reflects cash transactions and balances of the nonbudgetary financing fund accounts that result from the disbursement of loans, collection of fees, repayment of principle, sale of collateral, interest, and subsidy received from the credit program accounts at

net present value in accordance with the Credit Reform Act of 1990. Unreimbursed costs such as administrative expenses and subsidy payments are reported on a cash basis and included within each program's budgetary totals in Table 5. ... No Transactions

(**) Less than absolute value of \$500,000

Table 7. Receipts and Outlays of the U.S. Government by Month, Fiscal Year 2021

Classification	Oct.	Nov.	Dec.	Jan.	Feb.	March	April	Мау	June	July	Aug.	Sept.	Fiscal Year to Date	Com- parable Period Prior F.Y.
Receipts:														
Individual Income Taxes	108,748	93,775	144,481	231,569	125,827	120,314	194,650	306,460	264,840	115,080			1,705,743	1,357,699
Corporation Income Taxes Social Insurance and Retirement Receipts:	9,152	-3,192	62,920	16,463	3,780	15,255	72,769	13,808	74,189	16,942			282,086	160,097
Employment and General Retirement	93,455	101,445	111,189	115,570	95,323	105,153	133,398	102,720	77,982	97,830			1,034,064	1,052,612
Unemployment Insurance	1,891	3,810	3,666	2,172	3,681	1,139	10,030	12,469	1,352	4,698			44,908	37,499
Other Retirement	522	466	477	429	434	431	546	439	507	472			4,723	4,36
Excise Taxes	4,747	5,602	5,333	3,479	4,904	6,434	5,889	6,897	7,100	6,822			57,206	52,93
Estate and Gift Taxes	2,149	1,839	2,212	1,680	1,152	2,448	4,576	3,036	2,385	1,503			22,980	14,03
Customs Duties	6,156	5,965	,	5,871	6,323	,	7,128	6,433	7,150	7,509			64,857	
Miscellaneous Receipts	10,878	9,843	· · ·	7,419	6,891	· · ·	10,200	11,483	,	,			101,511	87,71
TotalReceipts This Year				-		267,614		-	-				3,318,078	
(On-Budget)						185,367							2,530,289	
(Off-Budget)	69,463	75,279	81,640	89,338	74,462	82,248	102,281	79,790	58,066	75,222			787,789	
TotalReceipts Prior Year	245,521	225,185	335,805	372,288	187,951	236,766	241,863	173,861	240,829	563,496				2,823,56
(On-Budget)	181,095	155,648	259,671	281,546	112,136	153,068	142,052	96,428	145,640	491,021				2,018,30
(Off-Budget)	64,426	69,537	76,135	90,742	75,815	83,698	99,811	77,433	95,188	72,475				805,26
Outlays:					· ·		· · ·							
Legislative Branch	505	468	416	449	391	442	394	402	533	410			4,408	4,494
Judicial Branch	810	684	656	639	648		819	591	745	663			6,959	· · ·
Department of Agriculture:														
Commodity Credit Corporation	7,742	2,379	2,228	344	-301	-401	-379	-471	-275	-137			10,728	17,56
Foreign Agricultural Service	121	349	128	25	311	168	135	266	172	186			1,862	1,682
Other	23,995	16,512	18,616	14,316	14,250		22,477	17,100	21,526	18,611			183,969	130,20
Department of Commerce	1,282	1,400	2,495	985	940	995	745	748	1,252	742			11,583	12,916
Department of DefenseMilitary Programs:														
Military Personnel	34,709	8,378	,	9,044	12,524	,	18,355	7,840	12,915	,			150,636	
Operation and Maintenance	22,969	22,978	24,228	20,963	22,607	26,008	25,117	22,670	23,985	24,687			236,212	229,356
International Reconstruction and Other	(**)							(**)						/++
Assistance	(**)	10,322	12 0 20	1 13,229	0.524	12 174	14 562	(**)	10 470	10.269			117 176	`
Procurement Research, Development, Test, and Evaluation	9,329 7,952	8,251	,	7,559	9,534 5,964		14,563 7,867	11,151 7,945	12,478 10,851	10,368 9,558			117,176 90,043	
Military Construction	1,020	753		560	5,504 679	,	764	713	781	789			7,732	· · ·
Family Housing	86	96		99	95		114	110	130	125			1,116	
Revolving and Management Funds	204	1,038		-203	-425		281	-583	706				3,031	3,413
Other	261	-286	-23	-387	-116	-15	118	-406	-355	166			-1,043	-1,32
Total Department of DefenseMilitary Programs	76,530	51,529	67,000	50,864	50,862	66,640	67,179	49,439	61,491	63,370			604,904	578,79
Department of Education	7,709	7,076	6,696	9,566	9,101	11,947	10,297	8,995	53,980	11,923			137,289	141,73
Department of Energy	3,235	2,457	3,255	2,540	2,512	3,223	3,347	2,267	2,471	2,230			27,537	26,546
Department of Health and Human Services:														
National Institutes of Health	3,015	3,371	3,211	3,001	3,140	3,302	3,495	3,089	3,409	3,096			32,128	30,380
Centers for Medicare and Medicaid Services:					~~ == ~	.=		10.010	10 100				100 500	
Grants to States for Medicaid	41,626				39,758	,			43,489				430,580	
Federal Hospital Insurance Trust Fund	38,636	16,163	30,308	30,581	29,678	30,771	38,779	14,212	35,011	39,761			303,900	357,10
Federal Supplementary Medical Insurance Trust Fund	68,707	17,538	39 510	38,290	40,364	40 573	65,811	17,564	49,232	70,968			448,558	447,298
Other	42,745							'	'				391,316	
Administration for Children and Families	5,045	4,708		4,246	4,690		6,437	5,746	6,990	7,489			56,725	
Other	-41,865					-35,778	-40,019		-47,411				-410,373	
Department of Homeland Security	13,079	7,684	6,879	5,945	5,830	7,050	8,246	6,284	8,834	5,867			75,697	52,99
Department of Housing and Urban Development	3,876	3,965	3,817	3,373	4,336	2,900	2,051	3,853	4,044	-7,455			24,761	26,55
Department of the Interior	1,208	906	1,654	1,182	1,024	1,376	955	1,131	2,048	1,125			12,609	13,759
Department of Justice	2,597	3,290	3,152	3,660	3,061	2,636	3,561	3,477	3,760	3,167			32,361	31,015
Department of Labor:				10.55					10.55					
Unemployment Trust Fund	23,688	22,657				24,333			19,071				205,112	
Other	-836	4,172			22,914		20,940	19,361	21,882				153,793	
Department of State	3,493	2,422	2,727	2,082	1,326	4,019	2,444	2,270	2,466	5,271			28,520	26,250
Department of Transportation: Highway Trust Fund	4,135	3,597	3,734	2,345	2,964	2,951	2,742	3,104	4,199	4,139			33,910	35,494
Other	3,809	4,177	6,162		2,964		6,690	4,236	4,199 5,157	4,139			48,481	41,548
	0,000	.,	0,102	0,000	0,010	0,001	0,000	.,200	0,101	.,010			.0,101	
Department of the Treasury:														

Table 7. Receipts and Outlays of the U.S. Government by Month, Fiscal Year 2021 - Continued

			1											Com-
Classification	Oct.	Nov.	Dec.	Jan.	Feb.	March	April	Мау	June	July	Aug.	Sept.	Fiscal Year to Date	parable Period Prior F.Y.
Dutlays: - Continued														
Other	16,213	10,663	8,220	175,802	47,650	372,930	90,121	169,984	80,416	50,028			1,022,026	630,90
Department of Veterans Affairs:														
Compensation and Pensions	17,831	622	,	1,087	9,393		,	579	,	18,693			104,266	
National Service Life	42		48	52	48		47	38	32	49			448	
Other	12,051	8,190		8,318	9,254			8,776	,	9,706			97,366	
Corps of Engineers	847	617	1,089	589	610		632	654	832	445			6,920	· ·
Other Defense Civil Programs	11,663		10,623	1,577	4,688		8,244	-530	,	9,359			55,396	
Environmental Protection Agency Executive Office of the President	813 44		686 33	596 33	601 35	632 30	803 45	669 33	837 29	578 40			6,901 357	
General Services Administration	44 56		334	-411	-286		-62	-167	39	-240			-887	
International Assistance Programs:	50	-204	554	-411	-200	04	-02	-107		-240			-007	4
International Security Assistance	312	1,484	515	328	3,241	471	367	543	479	-785			6,956	10,89
Multilateral Assistance	25	'		2	223		4	8		2			1,716	
Agency for International Development	471	1,236	756	487	1,455	,	635	1,054	807	1,017			8,868	
Other	227	97	-368	-1,930	999		321	-722		-940			-1,441	
National Aeronautics and Space Administration	1,993	1,818	2,403	1,355	1,606	2,178	1,818	1,622	1,925	1,601			18,319	17,81
National Science Foundation	600	565	517	497	559	571	564	543	575	761			5,754	5,81
Office of Personnel Management	8,888		8,868	9,271	8,119	9,362	9,074	9,126	8,773	9,581			89,804	87,83
Small Business Administration	2,476	670	595	2,426	90,968	86,532	56,920	53,161	31,095	13,061			337,904	563,10
Social Security Administration:														
Federal Old-Age and Survivors Insurance Trust														
Fund (Off-Budget)	80,821	80,563	99,288	63,344	82,093	82,361	82,525	82,573	87,805	83,062			824,435	788,60
Federal Disability Insurance Trust Fund														
(Off-Budget)	12,131			5,964	11,958		12,138	12,006		11,887			119,892	
Other	9,403 629		9,393	262 69	4,891 -590	4,787	9,409 175	462	,	9,157 378			52,718	,
Deposit Insurance Fund FSLIC Resolution Fund	(**)	-505	-1,543 (**)	(**)	-590 (**)	-1,605 (**)	(**)	-343 (**)	-1,810 (**)	(**)			-5,207 (**)	
Postal Service:	()	()	()	()	()	()	()	()	()	()			()	
Off-Budget:														
Public Enterprise Funds	1,162	-458	-1,805	-449	176	-964	756	-196	-12	-676			-2,466	-1,72
Other	7		5	209									267	
Other				55									55	
Tennessee Valley Authority	-57		-3	-227	-228		-95	-72		-185			-703	
Other	3,092	3,733	1,117	1,763	3,330	1,492	1,603	2,005	-2,116	3,700			19,718	24,80
Undistributed Offsetting Receipts:														
Employer Share, Employee Retirement	-26,054	-7,683	-7,677	-7,379	-7,455	-7,329	-8,275	-7,614	-7,985	-7,505			-94,957	-85,78
Interest Received by Trust Funds	11,168	-2,848	-51,432	-1,300	-5,196	-3,513	-7,816	-6,387	-57,860	-7,956			-133,141	-123,79
Rents and Royalties on the Outer Continental														
Shelf Lands	-47		-353	-129	-292		-406	-74	-607	-210			-3,035	
Other		(**)	(**)	(**)	-4,476	(**)	(**)	(**)	(**)	(**)			-4,476	-
Totals This Year:														
Total Outlays	521,768	364,819	489,682	547,483	559,236	927,217	664,766	595,698	623,359	564,050			5,858,078	
(On-Budget)	439,355	274,627	412,233	487,184	466,710	835,564	577,910	503,113	561,348	482,202			5,040,244	
(Off-Budget)	82,413	90,192	77,449	60,299	92,526	91,653	86,856	92,586	62,011	81,848			817,833	
Total-Surplus (+) or Deficit (-)	-284,071	-145,266	-143,562	-162,832	-310,922	-659,603	-225,579	-131,953	-174,161	-302,050			-2,540,000	
(On-Budget)	-271,120	-130,354	-147,753	-191,871	-292,858	-650,197	-241,004	-119,158	-170,215	-295,424			-2,509,955	
(Off-Budget)	-12,950	-14,913	4,191	29,039	-18,064	-9,405	15,425	-12,796	-3,945	-6,626			-30,045	
Total Borrowing from the Public	78.616	251.250	284.064	11.544	110.206	226,219	65.521	-30.179	311.416	-40.279			1.268.378	3,830,250
Total-Outlays Prior Year						355,754			-					5,630,85
(On-Budget)	300,962	345,901	302,065	326,440	334,290	266,410	900,847	481,642		547,234				4,855,07
(Off-Budget)	79.026	88.122	47.026	78,443	88.939	89,344	79.038	90.972		79,253				775,78
Total-Surplus (+) or Deficit (-) Prior Year						-118,988								-2,807,29
					· · · · · · · · · · · · · · · · · · ·									
(On-Budget)						-113,342				-				-2,836,77
(Off-Budget)	-14,600	-18,585	29,108	12,299	-13,124	-5,646	20,773	-13,539	39,569	-6,778				. 29,47

Note: Details may not add to totals due to rounding.

(**) Less than absolute value of \$500,000

... No Transactions

Table 8. Trust Fund Impact on Budget Results and Investment Holdings as of July 31, 2021

[\$ millions]

Classification		This Month		Fise	cal Year to D	Date		s Held as Inv rent Fiscal Y	
	Receipts	Outlays	Excess	Receipts	Outlays	Excess	Beginn	-	Close of
					, -		This Year	This Month	This Month
Trust Receipts, Outlays, and Investments Held:									
Airport and Airway	1,511	1,876	-365	25,542	18,301	7,241	7,900	17,441	17,619
Black Lung Disability	1,011	1,070	1	20,042	166	35	,		
Federal Disability Insurance	11,553	11,887	-333	119,984	119,892	92	97,209	97,756	97,420
Federal Employees Life and Health		56	-56		-1,171	1,171	77,459	77,984	78,588
Federal Employees Retirement	3,948	8,079	-4,131	64,350	78,085	-13,735	983,520	973,918	969,795
Federal Hospital Insurance	24,551	39,900	-15,349	289,528	305,587	-16,059			
Federal Old-Age and Survivors Insurance	76,093	83,062	-6,969	792,098	824,435	-32,336	2,811,213	2,785,928	2,779,001
Federal Supplementary Medical Insurance	47,959	70,968	-23,009	470,602	448,558	22,044	87,477	177,726	149,550
Hazardous Substance Superfund	66	117	-51	1,410	1,136	274	4,933	5,286	5,241
Highways	2,524	4,712	-2,188	41,456	41,274	183	12,081	17,560	14,703
Military Advances	3,165	2,344	821	30,314	28,532	1,782			
Military Retirement	9,712	10,097	-385	158,441	57,347	101,094	916,264	1,017,572	1,016,673
Railroad Retirement	1,327	1,374	-47	18,178	13,950	4,228	1,737	2,156	2,352
Unemployment	4,119	13,810	-9,691	263,268	205,272	57,996	50,515	62,576	52,365
Veterans Life Insurance	2	69	-67	80	592	-511	3,170	2,726	2,660
All Other Trust	2,527	2,550	-22	13,497	7,240	6,257	172,760	178,069	160,881
Total Trust Fund Receipts and Outlays and Investments									
Held from Table 6-D	189,073	250,916	-61,843	2,288,950	2,149,194	139,756	5,226,239	5,416,698	5,346,848
Less: Interfund Transactions	81,652	81,652		1,164,502	1,164,502				
Trust Fund Receipts and Outlays on the Basis of									
Tables 4 & 5	107,421	169,264	-61,843	1,124,448	984,692	139,756			
Total Federal Fund Receipts and Outlays	154,639	394,846	-240,207	2,194,383	4,874,139	-2,679,756			
Less: Interfund Transactions	61	61		754	754				
Federal Fund Receipts and Outlays on the Basis of									
Table 4 & 5	154,579	394,786	-240,207	2,193,630	4,873,386	-2,679,756			
Net Budget Receipts & Outlays	262,000	564,050	-302,050	3,318,078	5,858,078	-2,540,000			

Note: Details may not add to totals due to rounding.

Note: Interfund receipts and outlays are transactions between Federal funds and trust funds such as Federal payments and contributions, and interest and profits on investments in Federal securities. They have no net effect on overall budget

receipts and outlays since the receipt side of such transactions is offset against budget outlays. In this table, Interfund receipts are shown as an adjustment to arrive at total receipts and outlays of trust funds respectively. ... No Transactions

Table 9. Summary of Receipts by Source, and Outlays by Function of the U.S. Government, July 2021 and Other Periods [\$ millions]

Classification	This Month	Fiscal Year to Date	Comparable Period Prior Fiscal Year
Receipts			
Individual Income Taxes	115,080	1,705,743	1,357,699
Corporation Income Taxes	16,942	282,086	160,097
Social Insurance and Retirement Receipts:			
Employment and General Retirement	97,830	1,034,064	1,052,612
Unemployment Insurance	4,698	44,908	37,499
Other Retirement	472	4,723	4,364
Excise Taxes	6,822	57,206	52,933
Estate and Gift Taxes	1,503	22,980	14,039
Customs Duties	7,509	64,857	56,605
Miscellaneous Receipts	11,146	101,511	87,717
Total	262,000	3,318,078	2,823,564
Net Outlays			
National Defense	66,515	635,655	608,339
International Affairs	5,477	35,687	56,990
General Science, Space, and Technology	2,885	29,002	28,022
Energy	-291	3,935	5,868
Natural Resources and Environment	3,296	34,427	34,378
Agriculture	955	47,185	41,117
Commerce and Housing Credit	231	323,181	558,893
Transportation	10,656	128,584	118,019
Community and Regional Development	4,888	51,514	46,991
Education, Training, Employment, and Social Services	14,794	168,339	169,485
Health	71,191	654,326	623,728
Medicare	97,772	616,884	690,101
Income Security	110,985	1,475,598	1,105,659
Social Security	94,957	944,342	911,563
Veterans Benefits and Services	28,556	202,489	187,994
Administration of Justice	5,381	59,923	59,229
General Government	15,665	233,059	164,106
Net Interest	37,852	316,414	309,415
Undistributed Offsetting Receipts	-7,715	-102,467	-89,038
Total	564,050	5,858,078	5,630,859

Note: Details may not add to totals due to rounding.

Г

Explanatory Notes

1. Flow of Data into Monthly Treasury Statement

The Monthly Treasury Statement (MTS) is assembled from data in the central accounting system. The major sources of data include monthly accounting reports by Federal entities and disbursing officers, and daily reports from the Federal Reserve banks. These reports detail accounting transactions affecting receipts and outlays of the Federal Government and off-budget Federal entities, and their related effect on the assets and liabilities of the U.S. Government. Information is presented in the MTS on a modified cash basis.

2. Notes on Receipts

Receipts included in the report are classified into the following major categories: (1) budget receipts and (2) offsetting collections (also called applicable receipts). Budget receipts are collections from the public that result from the exercise of the Government's sovereign or governmental powers, excluding receipts offset against outlays. These collections, also called governmental receipts, consist mainly of tax receipts (including social insurance taxes), receipts from court fines, certain licenses, and deposits of earnings by the Federal Reserve System. Refunds of receipts are treated as deductions from gross receipts.

Offsetting collections are from other Government accounts or the public that are of a business-type or market-oriented nature. They are classified into two major categories: (1) offsetting collections credited to appropriations or fund accounts, and (2) offsetting receipts (i.e., amounts deposited in receipt accounts). Collections credited to appropriation or fund accounts normally can be used without appropriation action by Congress. These occur in two instances: (1) when authorized by law, amounts collected for materials or services are treated as reimbursements to appropriations and (2) in the three types of revolving funds (public enterprise, intra governmental, and trust); collections are netted against spending, and outlays are reported as the net amount.

Offsetting receipts in receipt accounts cannot be used without being appropriated. They are subdivided into two categories: (1) proprietary receipts - these collections are from the public and they are offset against outlays by agency and by function, and (2) intra governmental funds - these are payments into receipt accounts from Governmental appropriation or fund accounts. The transactions may be intrabudgetary when the payment and receipt both occur within the budget or from receipts from off-budget Federal entities in those cases where payment is made by a Federal entity whose budget authority and outlays are excluded from the budget totals.

Intrabudgetary transactions are subdivided into three categories: (1) interfund transactions, where the payments are from one fund group (either Federal funds or trust funds) to a receipt account in the other fund group; (2) Federal intrafund transactions, where the payments and receipts both occur within the Federal fund group; and (3) trust intrafund transactions, where the payments and receipts both occur within the trust fund group.

Offsetting receipts are generally deducted from budget authority and outlays by function, by subfunction, or by agency. There are four types of receipts, however, that are deducted from budget totals as undistributed offsetting receipts. They are: (1) agencies' payments (including payments by off-budget Federal entities) as employers into employees retirement funds, (2) interest received by trust funds, (3) rents and royalties on the Outer Continental Shelf lands, and (4) other interest (i.e., interest collected on Outer Continental Shelf money in deposit funds when such money is transferred into the budget).

3. Notes on Outlays

Outlays are generally accounted for on the basis of checks issued, electronic funds transferred, or cash payments made. Certain outlays do not require issuance of cash or checks. An example is charges made against appropriations for that part of employees' salaries withheld for taxes or savings bond allotments - these are counted as payments to the employee and credits for whatever purpose the money was withheld. Outlays are stated net of offsetting collections (including receipts of revolving and management funds) and of refunds. Interest on the public debt (public issues) is recognized on the accrual basis. Federal credit programs subject to the Federal Credit Reform Act of 1990 use the cash basis of accounting and are divided into two components. The portion of the credit activities that involve a cost to the Government (mainly subsidies) is included within the budget program accounts. The remaining portion of the credit activities are in non-budget financing accounts. Outlays of off-budget Federal entities are excluded by law from budget totals. However, they are shown separately and combined with the onbudget outlays to display total Federal outlays.

4. Processing

The data on payments and collections are reported by account symbol into the central accounting system. In turn, the data are extracted from this system for use in the preparation of the *MTS*.

There are two major checks which are conducted to assure consistency of the data reported:

1. Verification of payment data. The monthly payment activity reported by Federal entities on the Statements of Transactions is compared to the payment activity of Federal entities as reported by disbursing officers.

2. Verification of collection data. Reported collections appearing on Statements of Transactions are compared to deposits as reported by Federal Reserve Banks.

5. Other Sources of Information About Federal Government Financial Activities

- A Glossary of Terms Used in the Federal Budget Process, 2005 (Available from the U.S. Government Accountability Office, at calling 202-512-6000. This glossary provides a basic reference document of standardized definitions of terms used by the Federal Government in the budget making process).
- Daily Treasury Statement (Available on the internet at http://www.fms.treas.gov/dts/). The Daily Treasury Statement is published each working day of the Federal Government and provides data on the cash and debt operations of the Treasury.
- Monthly Statement of the Public Debt of the United States (Available on the internet at http://www.treasurydirect.gov/govt/reports/pd/ mspd/mspd.htm). This publication provides detailed information concerning the public debt.
- Treasury Bulletin (Available from GPO, Washington, D.C. 20401 on a subscription or single copy and on the internet at https://fiscal.treasury.gov/reports-statements/treasury-bulletin/). Quarterly, contains a mix of narrative, tables, and charts on Treasury issues, Federal financial operations, international statistics, and special reports.
- Budget of the United States Government, Fiscal Year 20_ (Available from GPO, Washington, D.C. 20401 on a subscription basis only and on the internet at http://www.access.gpo.gov/usbudget). This publication is a single volume which provides budget information and contains:

- Appendix, The Budget of the United States Government, FY 20__

- The United States Budget in Brief, FY 20___
- Analytical Perspectives
- Historical Tables
- Combined Statement of Receipts, Outlays, and Balances of the United States Government (Available from Bureau of the Fiscal Service, U.S. Department of Treasury, Washington, D.C. 20227 and on the internet at http://www.fiscal.treasury.gov/fsreports/rpt/combStmt/combStmt_home.htm). This report includes budgetary results at the summary level and presents individual receipt and appropriation accounts at the detail level.

Scheduled Release

The release date for the August 2021 Statement

will be 2:00 p.m. EST September 13, 2021.

Internet service subscribers can access the current issue of the Monthly Treasury Statement through the Bureau of the Fiscal Service's website:

 $http://www.fiscal.treasury.gov/fsreports/rpt/mthTreasStmt/mthTreasStmt_home.htm$