
Monthly Treasury Statement

Receipts and Outlays of the United States Government

For Fiscal Year 2020 Through August 31, 2020, and Other Periods





Highlight

Outlays for military active duty and retirement, veterans benefits, Supplemental Security Income, and Medicare payments to health maintenance organizations and prescription drug plans accelerated into July, because August 1, 2020, the normal payment date, fell on a non-business day.

Due to increased spending authorized for COVID-19 relief, fiscal year-to-date Outlays are up \$1.949 trillion (47%) after adjusting for the 2019 acceleration of benefit payments from September 1 into August. Fiscal-year-to-date receipts are lower by \$41 billion (1%).

August has been a deficit month 66 times out of 66 fiscal years, since there are no major tax due dates in the month.

Contents

Summary	Page 5
Receipts	Page 10
Outlays	Page 11
Means of Financing	Page 25
Receipts/Outlays by Month	Page 35
Federal Trust Funds/ Securities	Page 37
Receipts by Source/Outlays by Function	Page 38
Explanatory Notes	Page 39

Introduction

The Monthly Treasury Statement of Receipts and Outlays of the United States Government (MTS) is prepared by the Bureau of the Fiscal Service, Department of the Treasury and, after approval by the Fiscal Assistant Secretary of the Treasury, is normally released on the 8th workday of the month following the reporting month. The publication is based on data provided by Federal entities, disbursing officers, and Federal Reserve banks.

AUDIENCE

The *MTS* is published to meet the needs of those responsible for or interested in the cash position of the Treasury, those who are responsible or interested in the Government's budget results; and individuals and businesses whose operations depend upon or are related to the Government's financial operations.

DISCLOSURE STATEMENT

This statement summarizes the financial activities of the Federal Government and off-budget Federal entities conducted in accordance with the Budget of the U.S. Government, i.e., receipts and outlays of funds, the surplus or deficit, and the means of financing the deficit or disposing of the surplus. Information is presented on a modified cash basis; receipts are accounted for on the basis of collections; refunds of receipts are treated as deductions from gross receipts; revolving and management fund receipts, reimbursements and refunds of monies previously expended are treated as deductions from gross outlays; and interest on the public debt (public issues) is recognized on the accrual basis. Major information sources include accounting data reported by Federal entities, disbursing officers, and Federal Reserve banks.

TRIAD OF PUBLICATIONS

The *MTS* is part of a triad of Treasury financial reports. The *Daily Treasury Statement* is published each working day of the Federal Government. It provides data on the cash and debt operations of the Treasury based upon reporting of the Treasury account balances by Federal Reserve banks. The *MTS* is a report of Government receipts and outlays, based on agency reporting. The *Combined Statement of Receipts, Outlays, and Balances of the United States Government* is the official publication of the detailed receipts and outlays of the Government. It is published annually in accordance with legislative mandates given to the Secretary of the Treasury.

DATA SOURCES AND INFORMATION

The Explanatory Notes section of this publication provides information concerning the flow of data into the *MTS* and sources of information relevant to the *MTS*.

Figure 1. Receipts, Outlays, and Surplus/Deficit for August 2020

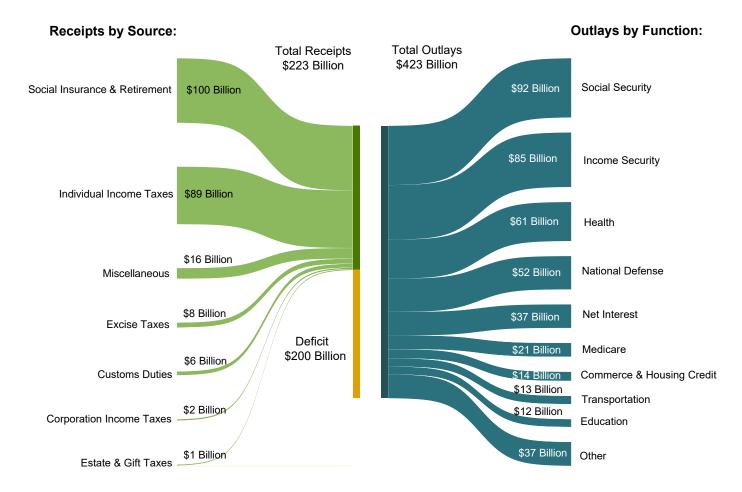


Figure 2. Cumulative Receipts, Outlays, and Surplus/Deficit through Fiscal Year 2020

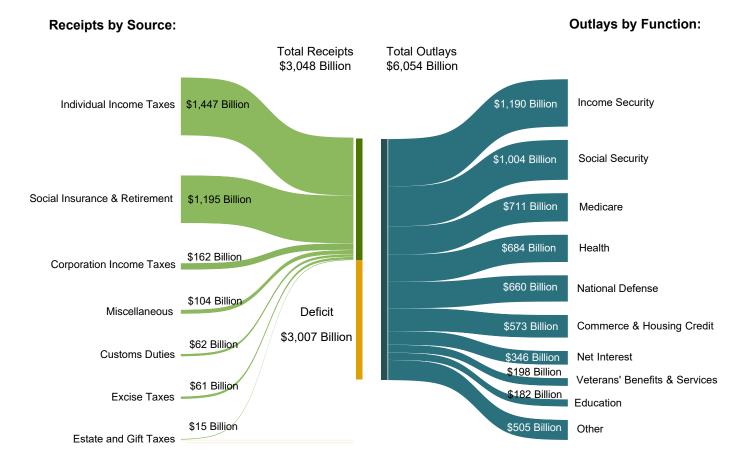


Table 1. Summary of Receipts, Outlays, and the Deficit/Surplus of the U.S. Government, Fiscal Years 2019 and 2020, by Month [\$ millions]

Period	Receipts	Outlays	Deficit/Surplus (-)
FY 2019			
October	252,692	353,183	100,491
November	205,961	410,864	204,903
December	312,584	326,123	13,539
January	339,980	331,299	-8,681
February	167,265	401,243	233,977
March	228,811	375,756	146,945
April	535,545	375,240	-160,304
May	232,064	439,833	207,768
June	333,952	342,430	8,477
July	251,348	371,043	119,695
August	227,965	428,309	200,344
September	374,056	291,288	-82,768
Year-to-Date	3,462,223	4,446,611	984,388
Y 2020			
October	245,521	379,988	134,467
November	225,185	434,024	208,838
December	335,805	349,091	13,286
January	372,288	404,883	32,595
February	187,951	423,229	235,278
March	236,766	355,754	118,988
April	241,863	979,885	738,022
May	173,861	572,614	398,754
June	240,829	1,104,903	864,074
July	563,496	626,487	62,992
August	223,221	423,316	200,095
Year-to-Date	3,046,786	6,054,175	3,007,390

Table 2. Summary of Budget and Off-Budget Results and Financing of the U.S. Government, August 2020 and Other Periods
[\$ millions]

Classification	This Month	Current Fiscal Year to Date	Budget Estimates Full Fiscal Year ¹	Comparable Prior Period Year to Date (2019)	Budget Estimates Next Fiscal Year (2021)¹
Total On-Budget and Off-Budget Results:					
Total Receipts	223,221	3,046,786	3,706,327	3,088,167	3,863,293
On-Budget Receipts	148,959	2,167,263	2,739,254	2,251,560	2,852,257
Off-Budget Receipts	74,262	879,522	967,073	836,607	1,011,036
Total Outlays	423,316	6,054,175	4,789,746	4,155,323	4,829,359
On-Budget Outlays	333,552	5,188,627	3,829,949	3,334,956	3,811,118
Off-Budget Outlays	89,764	865,548	959,797	820,368	1,018,241
Total Surplus (+) or Deficit (-)	-200,095	-3,007,390	-1,083,419	-1,067,156	-966,066
On-Budget Surplus (+) or Deficit (-)	-184,593	-3,021,364	-1,090,695	-1,083,395	-958,861
Off-Budget Surplus (+) or Deficit (-)	-15,502	+13,974	+7,276	+16,240	-7,205
Total On-Budget and Off-Budget Financing	200,095	3,007,390	1,083,419	1,067,156	966,066
Means of Financing:					
Borrowing from the Public	188,752	4,019,001	1,080,435	838,990	1,030,904
Reduction of Operating Cash, Increase (-)	57,108	-1,323,499	-2,517	251,621	
By Other Means	-45,764	311,887	5,500	-23,455	-64,838

¹ These estimates are based on the FY 2021 Budget, released by the Office of Management and Budget on February 10, 2020.

Note: Details may not add to totals due to rounding.

... No Transactions

Figure 3. Monthly Receipts, Outlays, and Budget Deficit/Surplus of the U.S. Government, Fiscal Years 2019 and 2020

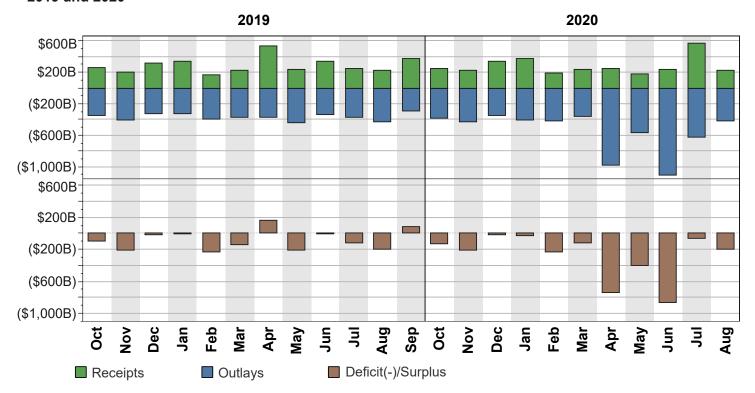
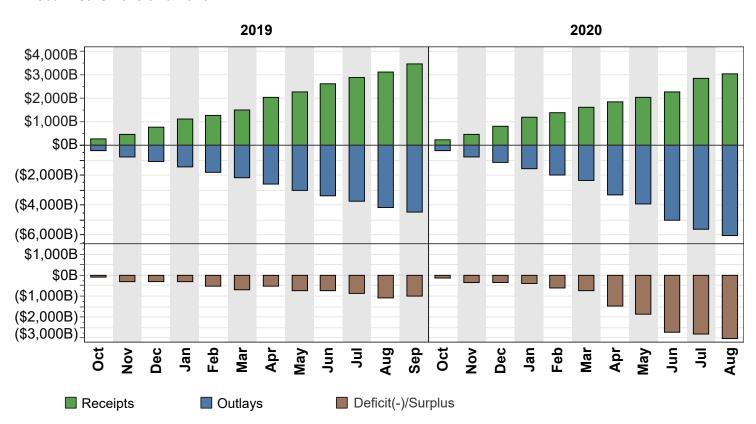


Figure 4. Monthly Receipts, Outlays, and Budget Deficit/Surplus of the U.S. Government, Cumulative, Fiscal Years 2019 and 2020



6

Source data: Table 1

Figure 5. Receipts of the U.S. Government, by Source, Fiscal Year 2020

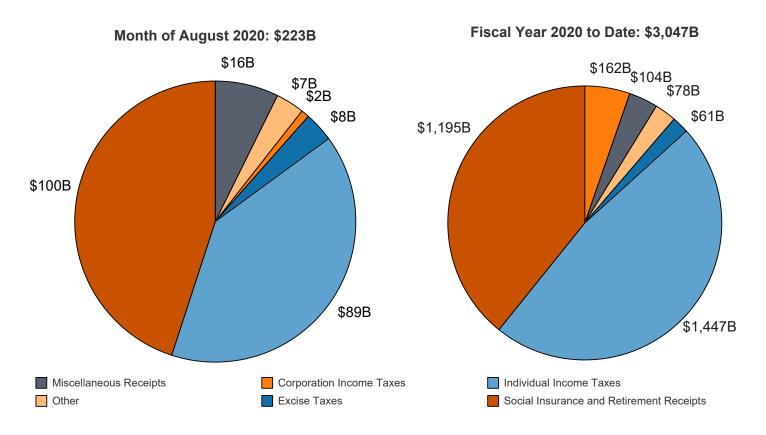
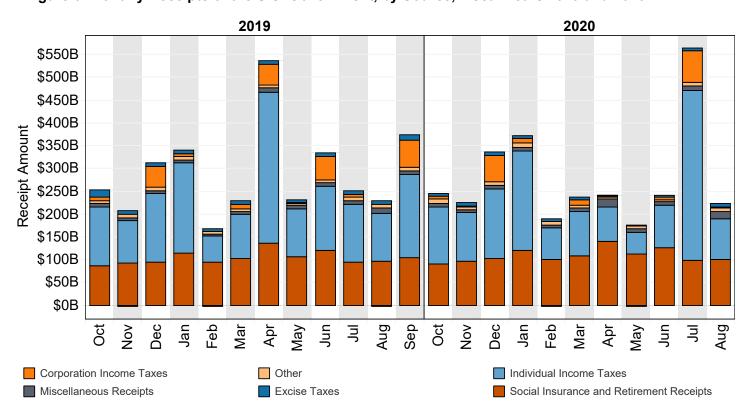


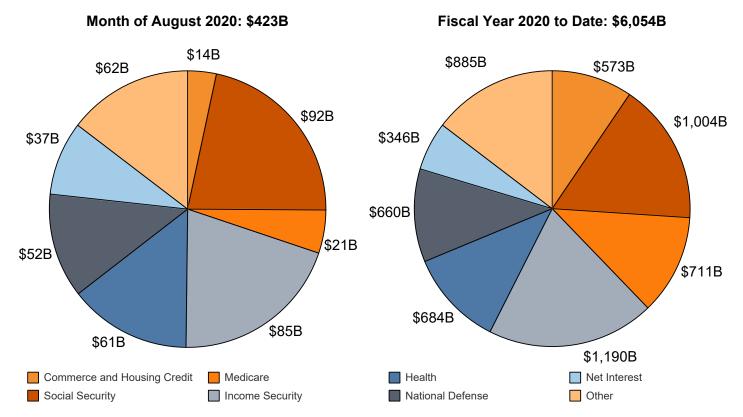
Figure 6. Monthly Receipts of the U.S. Government, by Source, Fiscal Years 2019 and 2020



[&]quot;Other" Includes: Customs Duties and Estate and Gift Taxes

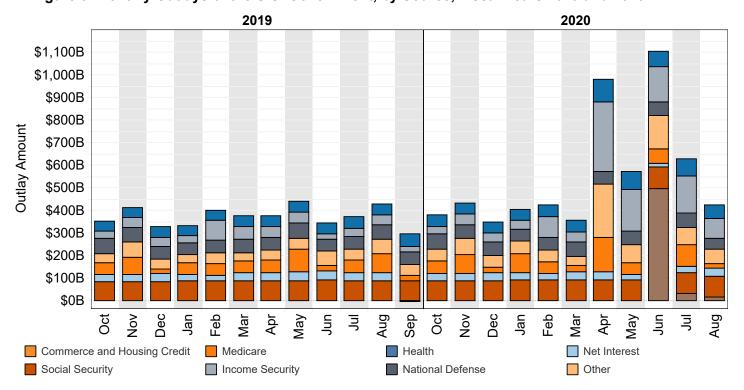
^{*}Disclaimer: Other category is subject to change due to negative balances held.

Figure 7. Outlays of the U.S. Government, by Source, Fiscal Year 2020



^{*}Disclaimer: Other category is subject to change due to negative balances held.

Figure 8. Monthly Outlays of the U.S. Government, by Source, Fiscal Years 2019 and 2020



[&]quot;Other" Includes: Administration of Justice, Agriculture, Community and Regional Development, Education, Training, Employment, and Social Services, Energy, General Government, General Science, Space, and Technology, International Affairs, Natural Resources and Environment, Transportation, Undistributed Offsetting Receipts, Veterans' Benefits and Services.

Note: Details may not add to totals due to rounding

Table 3. Summary of Receipts and Outlays of the U.S. Government, August 2020 and Other Periods
[\$ millions]

	[\$ millions]		1	
Classification	This Month	Current Fiscal Year to Date	Comparable Prior Period Year to Date	Budget Estimates Full Fiscal Year ¹
audget Receipts				
Individual Income Taxes	89,485	1,447,184	1,534,886	1,812,040
Corporation Income Taxes	2,088	162,185	169,927	263,642
Social Insurance and Retirement Receipts:				
Employment and General Retirement (Off-Budget)	74,262	879,522	836,607	967,073
Employment and General Retirement (On-Budget)	22,176	269,528	257,741	297,713
Unemployment Insurance	3,524	41,023	40,737	42,004
Other Retirement	414	4,778	4,372	5,236
Excise Taxes	7,652	60,584	86,929	94,593
Estate and Gift Taxes	1,436	15,475	15,470	20,389
Customs Duties	5,896	62,501	63,950	92,304
Miscellaneous Receipts	16,289	104,006	77,549	111,333
Total Receipts	223,221	3,046,786	3,088,167	3,706,327
(On-Budget)	148,959	2,167,263	2,251,560	2,739,254
(Off-Budget)	74,262	879,522	836,607	967,073
udget Outlays				
Legislative Branch	387	4,881	4,504	6,048
Judicial Branch	603	7,601	7,300	8,580
Department of Agriculture	17,820	167,273	137,229	154,617
Department of Commerce	1,467	14,383	10,603	17,124
Department of DefenseMilitary Programs	48,705	627,497	601,144	689,589
Department of Education	10,002	151,739	98,192	159,297
Department of Energy	2,454	29,000	25,921	34,351
Department of Health and Human Services	80,724	1,378,786	1,138,456	1,322,128
Department of Homeland Security	6,955	59,946	52,197	62,152
Department of Housing and Urban Development	4,519	31,076	24,587	36,049
Department of the Interior	1,000	14,759	12,549	17,458
Department of Justice	3,779	34,793	31,917	45,277
Department of Labor	54,522	443,336	33,955	36,390
Department of State	2,543	28,799	24,774	32,169
Department of Transportation	10,739	87,781	71,312	84,659
Department of the Treasury:				
Interest on Treasury Debt Securities (Gross)	47,167	483,892	536,938	576,465
Other	16,355	647,258	145,866	124,576
Department of Veterans Affairs	9,927	197,670	190,520	214,336
Corps of Engineers	714	7,782	5,935	5,543
Other Defense Civil Programs	-1,060	60,467	60,104	64,521
Environmental Protection Agency	603	8,069	7,382	7,498
Executive Office of the President	33	377	385	440
General Services Administration	-170	-122	-636	1,222
International Assistance Programs	2,373	20,368	22,045	25,670
National Aeronautics and Space Administration	1,642	19,452	18,172	21,545
National Science Foundation	741	6,555	6,560	7,504
Office of Personnel Management	8,434	96,266	94,237	106,405
Small Business Administration	12,351	575,452	371	-158
Social Security Administration	92,389	1,056,912	1,013,175	1,155,231
Independent Agencies	586	19,946	19,198	27,498
Allowances				364
Undistributed Offsetting Receipts:	7.740	404 500	4.40.000	445.530
Interest	-7,749 7,230	-131,539	-148,228	-145,570
Other Total Outlays	-7,239 423,316	-96,278 6,054,175	-91,344 4,155,323	-109,232 4,789,746
(On-Budget)	333,552	5,188,627	3,334,956	3,829,949
(Off-Budget)	89,764	865,548	820,368	959,797
	-200,095	-3,007,390	-1,067,156	-1,083,419
Surplus (+) or Deficit (-) (On-Budget)	-184,593	-3,021,364	-1,087,156	-1,083,419
(Off-Budget)	-15,502	+13,974	+16,240	+7,276

¹ These estimates are based on the FY 2021 Budget, released by the Office of Management and Budget on February 10, 2020.

^{...} No Transactions

Table 4. Receipts of the U.S. Government, August 2020 and Other Periods

	[\$ millions]			_	E1 1 37	1 . D. 1	Prior Fiscal Year to Date			
Classification		This Month			Fiscal Year				Date	
Sidestification	Gross Receipts	Refunds (Deduct)	Receipts	Gross Receipts	Refunds (Deduct)	Receipts	Gross Receipts	Refunds (Deduct)	Receipts	
Individual Income Taxes										
Withheld	85,228			1,160,949			1,224,323			
Presidential Election Campaign Fund	1			24			25			
Other	12,424			518,920			551,545			
Total Individual Income Taxes	97,653	8,168						241,007	1,534,886	
Corporation Income Taxes	8,111	6,024	2,088	209,817	47,633	162,185	214,797	44,870	169,927	
Social Insurance and Retirement Receipts:										
Employment and General Retirement:										
Federal Old-Age and Survivors Insurance Trust Fund:	60.740		60.740	710 001		710 001	667 146		667 1 16	
Federal Insurance Contributions Act Taxes Self-Employment Contributions Act Taxes	62,742 740		7.40			710,921 35,865	667,146 33,298		667,146 33,298	
Adjustments Attributable to Prior Years-FICA				5 440		F 440			4,297	
Adjustments Attributable to Prior Years-SECA				005		-325	-1,013		-1,013	
Total Federal Old-Age and Survivors Insurance Trust Fund	63,482		63,482			751,873			703,727	
Federal Disability Insurance Trust Fund:	,		, -			- ,	,		,	
Federal Insurance Contributions Act Taxes	10,654		10,654	120,722		120,722	124,925		124,925	
Self-Employment Contributions Act Taxes	126		100			6,088	7,159		7,159	
Adjustments Attributable to Prior Years-FICA				0.40		940	1,046		1,046	
Adjustments Attributable to Prior Years-SECA				404		-101	-250		-250	
Total Federal Disability Insurance Trust Fund	10,780		10,780	127,649		127,649	132,880		132,880	
Federal Hospital Insurance Trust Fund:										
Federal Insurance Contributions Act Taxes	21,648		21,648	246,206		246,206	234,676		234,676	
Self-Employment Contributions Act Taxes	326		326	16,657		16,657	16,053		16,053	
Receipts from Railroad Retirement Board				583		583	610		610	
Adjustments Attributable to Prior Years-FICA				2,027		2,027	1,711		1,711	
Adjustments Attributable to Prior Years-SECA						-54	-399		-399	
Total Federal Hospital Insurance Trust Fund	21,974		21,974	265,418		265,418	252,651		252,651	
Railroad Retirement:										
Rail Pension and Supplemental Annuity	96	. ,	96			2,506			3,005	
Social Security Equivalent Account	106	(**)	106				2,094	9	2,086	
Total Employment and General Retirement	96,438	(**)	96,438	1,149,193	143	1,149,050	1,094,367	19	1,094,348	
Unemployment Insurance:										
Deposits by States	3,494					34,808	34,440		34,440	
Federal Unemployment Taxes	37	7				6,135	6,411	246	6,165	
Railroad Unemployment Taxes	(**)							0.40	131	
Total Unemployment Insurance	3,531	7	3,524	41,140	117	41,023	40,982	246	40,737	
Other Retirement:	440		440	4.750		4.750	4.040		4.0.46	
Federal Employees' RetirementEmployee Share	412					4,752			4,346	
Non-Federal Employees Retirement Total Other Retirement	414		414			4,778	26 4,372		4,372	
Total Social Insurance and Retirement Receipts	100,382	6	100,376	1,195,111	260	1,194,851	1,139,722	264	1,139,457	
Excise Taxes:	2.020	110	2.004	24.000	0.004	10,000	44 245	E 070	20.007	
Miscellaneous Excise Taxes	3,020 12	116 2				16,899	41,345		36,067	
Airport and Airway Trust Fund Highway Trust Fund	4,742						13,820		13,806	
<u> </u>			- 00			005	37,245 186		36,869	
Black Lung Disability Trust Fund Total Excise Taxes	7,812						92,597	5,668	186 86,929	
Estate and Gift Taxes	1,525						16,345	875	15,470	
			•			•				
Customs Duties	6,532	636	5,896	68,711	6,210	62,501	66,287	2,336	63,950	
Miscellaneous Receipts:	0.740		0.740	70.455		70.455	40.000		40.000	
Deposit of Earnings, Federal Reserve System	8,743					72,155			48,869	
Universal Service Fund All Other	670 6,877	1					8,852 19,860	32	8,852 19,828	
Total Miscellaneous Receipts	16,290							32	77,549	
Total Receipts	238,306					•			3,088,167	
·			· · · · · · · · · · · · · · · · · · ·					295,054		
Total On-Budget	164,044							295,054	2,251,560	
Total Off-Budget	74,262		74,262	879,522		879,522	836,607		836,607	

Note: Details may not add to totals due to rounding.

... No Transactions

(**) Less than absolute value of \$500,000

Table 5. Outlays of the U.S. Government, August 2020 and Other Periods

		[\$ millio	113]							
		This Month		Current	Fiscal Year	to Date	Prior I	Fiscal Year to	Date	
Classification	Gross Outlays	Applicable Receipts	Outlays	Gross Outlays	Applicable Receipts	Outlays	Gross Outlays	Applicable Receipts	Outlays	
Legislative Branch:	.									
Senate	83	3 (**)	83	888	1	886	861	2	859	
House of Representatives	123	3 (**)	123	1,354	- 2	1,352	1,250	3	1,247	
Joint Items	2	2	2	18		18	17		17	
Capitol Police	40)	40	429		429	395		395	
Congressional Budget Office	2					50			46	
Architect of the Capitol	41	, ,	41	692			565			
Library of Congress	60	` '								
Government Printing Office	-27			107		107	70			
Government Accountability Office	51			569		569			549	
United States Tax Court	5		7			50			47	
Other Legislative Branch Agencies	7			109		109			110	
Proprietary Receipts from the Public Intrabudgetary Transactions	 -1	, ,	(**) -1	-8		-34 -8	 -7		-22 -7	
Offsetting Governmental Receipts					(4.4)	(**)	-/	(**)	(**)	
TotalLegislative Branch	388			4,926		4,881	4,547			
Judicial Branch:		' '	301	7,320		7,001	7,071	74	7,001	
Supreme Court of the United States	8	2	8	89	1	89	88		88	
Courts of Appeals, District Courts, and Other Judicial	(3	0	03		09	00		00	
Services	581	l	581	7,800		7,800	7,568		7,568	
Other	17		47	589		589	544		544	
Proprietary Receipts from the Public			-91		00.4	-224				
Intrabudgetary Transactions	88		88	-654		-654	-756		-756	
TotalJudicial Branch	693			7,825			7,444			
Department of Agriculture:						<u> </u>				
Agricultural Research Service	103	3	103	1,246	·	1,246	1,119		1,119	
National Institute of Food and Agriculture:				-,		-,	.,		.,	
Research and Education Activities	71	l	71	663		663	677		677	
Extension Activities	51		51	493		493			467	
Other	12	2	12	103	25	78	118		118	
Animal and Plant Health Inspection Service	100		400	1,273		1,273	1,169		1,169	
Food Safety and Inspection Service	78	3	78	975	·	975	974		974	
Agricultural Marketing Service	96	····.	96	1,209		1,209	1,226		1,226	
Risk Management Agency:										
Administrative and Operating Expenses	5	5	5	59		59	61		61	
Federal Crop Insurance Corporation Fund	1,218	397	821	12,406	3,595	8,811	11,521	958	10,563	
Farm Service Agency:										
Salaries and Expenses	119		119	1,014		1,014	1,011		1,011	
USDA Supplemental Assistance	(**)	(**)	2		2	2		2	
Agricultural Disaster Relief Fund	(**)		(**)	(**)		(**)	(**)		(**)	
Commodity Credit Corporation	340	839	-499	24,865	7,798	17,066	25,000		18,082	
Tobacco Trust Fund									18	
Agricultural Credit Insurance Fund	139			511						
Other	15					192			147	
TotalFarm Service Agency	613	841	-228	26,584	7,834	18,750	26,548	6,957	19,591	
Natural Resources Conservation Service:										
Conservation Operations	58		58			760			680	
Farm Security and Rural Investment Programs	175			2,997		2,997	2,896			
Other	24			238		238			176	
Rural Development	64		64	210		210	153		153	
Rural Housing Service:	4.	. 07	12	F04	274	160	F07	422	7/	
Rural Housing Insurance Fund Rental Assistance Program	14 83	,	00			160 1,072	507			
Other	16		40			1,072			1,096 317	
Rural Utilities Service:	16		10	102		102	317		317	
Rural Electrification and Telecommunications Fund	283	3 -676	959	2,269	-583	2,852	2,406	-171	2,578	
Other	55						534			
Foreign Agricultural Service	324		004	2,006		2,006			. = 0.	
Food and Nutrition Service:	32			,000		_,000	7,000		.,550	
Supplemental Nutrition Assistance Program	9,271		9,271	76,957		76,957	58,395		58,395	
Child Nutrition Programs	1,048		4.040	21,669		21,669			22,192	
Special Supplemental Nutrition Program for Women,	1,040		1,070	21,000		21,000	, 132		, 1 J2	
Infants, and Children (WIC)	346	····	346	4,596		4,596	4,881		4,881	
Other	113		440	724		724	481		481	
TotalFood and Nutrition Service	10,777		40.777	103,946		103,946	85,950		85,950	
			-,	,		,	,		,	

Table 5. Outlays of the U.S. Government, August 2020 and Other Periods - Continued [\$ millions]

		[\$ millio	· · · · · · · · · · · · · · · · · · ·						
		This Month		Curren	Fiscal Year	to Date	Prior I	Date	
Classification	Gross Outlays	Applicable Receipts	Outlays	Gross Outlays	Applicable Receipts	Outlays	Gross Outlays	Applicable Receipts	Outlays
Department of Agriculture: - Continued	•								
Forest Service:									
National Forest System	178		178	1,734			1,704		1,70
Capital Improvement and Maintenance	47		47	433		433	386		38
Wildland Fire Management	353		353						2,36
Forest Service Permanent Appropriations Other	20		20			433	453		45
TotalForest Service	60		60 657	678 5,437		F 407	5,528		5,52
				*					
Other	3,861	4		14,645			1,215		1,17
Proprietary Receipts from the Public Intrabudgetary Transactions	(**) -35	289	-289 -35	(**)		-1,310 71	-105	1,324	-1,32 -10
TotalDepartment of Agriculture	18,705	885	17,820	179,907	12,635	167,273	146,827	9,598	137,22
Department of Commerce:				000		222	0.40		
Economic Development Administration	28		28						24
Bureau of the Census International Trade Administration	774			5,532		100	2,339 424		2,33
	42 448		42 448	466 5,187					42 4,85
National Oceanic and Atmospheric Administration National Institute of Standards and Technology	440 89		89	969			4,865 955		4,65
National Telecommunications and Information Administration	101	(**)	101	1,609		1,609	1,572		1,57
Other	-3						323		24
Proprietary Receipts from the Public		_			_				-3
Intrabudgetary Transactions	-1			1			(**)		(*
Offsetting Governmental Receipts		(++)	(**)		_			_	
TotalDepartment of Commerce	1,478			14,463	80	14,383	10,723	120	10,60
Department of DefenseMilitary Programs:									
Military Personnel:									
Department of the Army	3,361		3,361	56,347		56,347	57,393		57,39
Department of the Navy	2,674		2,674	46,753		46,753	46,932		46,93
Department of the Air Force	2,265		2,265	36,612	!	36,612	35,817		35,81
Defense Agencies				8,505		8,505	7,909		7,90
TotalMilitary Personnel	8,301		8,301	148,217		148,217	148,051		148,05
Operation and Maintenance:									
Department of the Army	6,070		6,070	67,398		67,398	64,549		64,54
Department of the Navy	5,243		5,243	59,759		59,759	57,619		57,61
Department of the Air Force	4,802		4,802	54,927			54,536		54,53
Defense Agencies	6,358		6,358	69,745		69,745	70,002		70,00
TotalOperation and Maintenance	22,473		22,473	251,829		251,829	246,707		246,70
International Reconstruction and Other Assistance: Department of the Army	(**)		(**)	(**)		(**)	6		
Procurement:									
Department of the Army	2,255		2,255	22,186		22,186	18,649		18,64
Department of the Navy	4,103		4.400			40.000	43,420		43,42
Department of the Air Force	2,447		0.447	46,487		40.407	43,763		43,76
Defense Agencies	767		767	8,185		0.405	7,050		7,05
TotalProcurement	9,572		9,572	125,538		125,538	112,881		112,88
Research, Development, Test, and Evaluation:									
Department of the Army	970		970	11,224		11,224	8,504		8,50
Department of the Navy	1,561		1,561	17,457		17,457	16,803		16,80
Department of the Air Force	2,797		2,797	40,329		40,329	36,165		36,16
Defense Agencies	1,860		1,860	21,356		21,356	20,515		20,51
TotalResearch, Development, Test, and Evaluation	7,188		7,188	90,366		90,366	81,987		81,98
Military Construction:									
Department of the Army	151		151	1,859		1,859	1,956		1,95
Department of the Navy	303		303	1,890		1,890	1,392		1,39
Department of the Air Force	204		204	1,791		1,791	1,178		1,17
Defense Agencies	352		352				2,524		2,52
TotalMilitary Construction	1,010		1,010	8,288		8,288	7,051		7,05
Family Housing:									
Department of the Army	42		42			409	400		40
Department of the Navy	39		39						26
Department of the Air Force	21			309					29
Defense Agencies	37		37	131	(**)	131	102	(**)	10

Table 5. Outlays of the U.S. Government, August 2020 and Other Periods - Continued [\$ millions]

		[\$ millio	ns]						
		This Month		Current	Fiscal Year	to Date	Prior I	iscal Year to	Date
Classification	Gross Outlays	Applicable Receipts	Outlays	Gross Outlays	Applicable Receipts	Outlays	Gross Outlays	Applicable Receipts	Outlays
Department of DefenseMilitary Programs: - Continued									
Department of the Navy	3′	1	31	343		343	199		199
Defense Agencies:									
Working Capital Fund	-271	1	-271	2,763		2,763	4,500		4,500
Other	14	1	14	81		81	34		34
Allowances	3	3	8	45		45	44		44
Trust Funds:									
Department of the Army			1	10		10			1
Department of the Navy	,		1			22			33
Department of the Air Force	(**	,	(**)	2004		2	4		200
Defense Agencies	36	· · · · · · · · · · · · · · · · · · ·	36	384		384	284		284
Proprietary Receipts from the Public:		334	334		13	13		-343	343
Department of the Army Department of the Navy	•••••	7	-7		11	-41		123	
Department of the Air Force		200			70			213	
Defense Agencies		200			074	-871		1,731	-1,73
Intrabudgetary Transactions:		. 200	200	•••••	. 071	0/1		1,701	1,70
Department of the Army	-7	7	-7	-43		-43	260		260
Department of the Navy	-68		-68			-43			-46
Department of the Air Force	189		189			80			-43
Defense Agencies	-3		-3			-81	-140		-140
Offsetting Governmental Receipts:									
Department of the Army					. 3	-3		(**)	(**)
Defense Agencies					. 500	-500			
TotalDepartment of DefenseMilitary Programs	48,614		48,705			627,497	602,868		601,144
Department of Education:			.0,.00	0_0,011			002,000		
Office of Elementary and Secondary Education:									
Accelerating Achievement and Ensuring Equity	942)	942	14,952)	14,952	15,242		15,242
Impact Aid	1(10			1,465	1,419		1,419
Education Improvement Programs	290		290			4,330	4,317		1.04-
Other	1,569		1,569			10,358	300		300
TotalOffice of Elementary and Secondary Education	2,811		2,811	31,105		31,105	21,279		21,279
Office of Innovation and Improvement	75		75			005	923		923
Office of English Language Acquisition	34		34			642	703		703
Office of Special Education and Rehabilitative Services:	· ·		0.	0.2		0.2			
Special Education	893	3	893	11,936		11,936	12,293		12,293
Rehabilitation Services and Disability Research	218		218			0.000	2,947		2,947
Special Institutions for Persons with Disabilities	25		25			223	214		214
Office of Vocational and Adult Education	156	3	156	1,577		1,577	1,635		1,635
Office of Postsecondary Education:					·				
Higher Education	190)	190	2,122		2,122	2,235		2,235
Other	38		38				279		
TotalOffice of Postsecondary Education	227		227				2,514		
Office of Federal Student Aid:							· · · · · · · · · · · · · · · · · · ·		
Student Financial Assistance	3,064	1	3,064	24,499		24,499	25,411		25,411
Student Aid Administration	195		195			1,613	1,569		1,569
Federal Student Loan Reserve Fund									-110
Federal Direct Student Loans	2,46		2,461			72,349	33,789		33,789
Federal Family Education Loans	-12		-12			12,972	3,475		0.470
Other		3 (**)	3						
TotalOffice of Federal Student Aid	5,71		5,711	111,404					
Institute of Education Sciences	39		39			522			603
Departmental Management	52		52			527	553		553
Other	16		40			057	348		348
Proprietary Receipts from the Public		054	-251		40.500				-9,907
Intrabudgetary Transactions	-3		-3			8			-68
TotalDepartment of Education	10,254					151,739	108,109		
	10,232	. 232	10,002	107,273	12,340	131,739	100,109	3,310	30,132
Department of Energy:									
National Nuclear Security Administration:	40	7	107	1 250		1 252	1 2 4 2		1 24
Naval Reactors Weapons Activities	127 93 ²		00.4			40.000	1,342 9,555		
Defense Nuclear Nonproliferation	185	-	185			4.050	1,641		9,555 1,641
·			00			200			373
Other	29	9	29	389		389	373		37

Table 5. Outlays of the U.S. Government, August 2020 and Other Periods - Continued [\$ millions]

		[\$ millio	ns]						
		This Month		Current	Fiscal Year	to Date	Prior	Fiscal Year to	o Date
Classification	Gross Outlays	Applicable Receipts	Outlays	Gross Outlays	Applicable Receipts	Outlays	Gross Outlays	Applicable Receipts	Outlays
Department of Energy: - Continued									
Environmental and Other Defense Activities:									
Defense Environmental Cleanup	532	2	532	5,481		5,481	5,249	9	5,249
Other Defense Activities	83		83			846			663
Defense Nuclear Waste Disposal	(**)	(**)	1		1	2	2	2
Energy Programs:	-								
Science	460)	460	5,533		5,533	5,218	3	5,218
Energy Supply	172		172	1,721			1,525		
Energy Efficiency and Renewable Energy	162						1,749		
Fossil Energy Research and Development Uranium Enrichment Decontamination and Decommissioning	54		F.4			70.4			
Fund Advanced Technology Vehicles Manufacturing Lean Program	51			784 4		784 4		•	739 3
Advanced Technology Vehicles Manufacturing Loan Program Title 17 Innovative Technology Loan Guarantee Program	2		2			400			40
Other	33		32	758					
TotalEnergy Programs	935		934	11,402					
Power Marketing Administration	97		-289	3,560		-46			
Departmental Administration	14		4.4				,		
Proprietary Receipts from the Public		115	115		. 1,216	-1,216		. 1,982	-1,982
Intrabudgetary Transactions	-209)	-209	-1,490		-1,490	-1,410		-1,410
TotalDepartment of Energy	2,727	7 273	2,454	33,926	4,926	29,000	31,566	5,645	25,921
Department of Health and Human Services: Food and Drug Administration	322	2 1	321	3,463	8	3,455	3,298	3 9	3,289
Health Resources and Services Administration	919		0.10	10,781			10,559		
Indian Health Service	209		000	5,819		= 0.40			F 400
Centers for Disease Control and Prevention	632	2	632	7,602	·	7,602	7,099	····.	7,099
National Institutes of Health	2,495	····.	2,495	32,876		32,876	32,429		32,429
Substance Abuse and Mental Health Services Administration	402								
Agency for Healthcare Research and Quality	17	······	17	303		303	295	5	295
Centers for Medicare and Medicaid Services:									
Grants to States for Medicaid	38,991		38,991	417,240		417,240			
Payments to Health Care Trust Funds	31,846								
Children's Health Insurance Fund State Grants and Demonstrations	1,566			15,345 301		004	16,152 329	,	000
	23	3	23	301		301	328	·····	329
Federal Hospital Insurance Trust Fund:	46.006	,	46.006	270 560	•	270 560	205.000	n	205.002
Benefit Payments Administrative Expenses	16,236 177	7	16,236 177	370,560 2,958		0.050		1	0.400
TotalFederal Hospital Insurance Trust Fund	16,412		16,412			373,517			309,450
Health Care Fraud and Abuse Control	227		227	1,753		1,753			1,739
Federal Supplementary Medical Insurance Trust Fund:				1,700		1,700	1,700		1,700
Benefit Payments	16,567	7	16,567	378,759)	378,759	343,667	7	343,667
Administrative Expenses	247		0.47	3,630		0.000			0.000
Medicare Prescription Drugs:				,		,	,		,
Benefit Payments	89		89	81,814		81,814	84,998	3	84,998
TotalFederal Supplementary Medical Insurance Trust									
Fund	16,904	ļ	16,904	464,202	·····	464,202	431,928	3	431,928
Other	213	3	213	4,200		4,200	5,485	5	5,485
TotalCenters for Medicare and Medicaid Services	106,181		106,181	1,632,219		1,632,219	1,465,300)	1,465,300
Administration for Children and Families:									
Temporary Assistance for Needy Families	1,481		1,481	15,320		15,320	14,494	4	14,494
Contingency Fund	34	1	34	596		596	548	3	548
Payments to States for Child Support Enforcement and Family Support Programs	225	5	225	3,182	!	3,182	3,330)	3,330
Low Income Home Energy Assistance	213								
Refugee and Entrant Assistance	187			1,770					
Child Care Entitlement to States	253	3	253	2,704		2,704	2,935	5	2,935
Payments to States for the Child Care and Development	0.10	,	040	0.400		0.400	0.544	_	0.540
Block Grant	812		812			6,499			
Social Services Block Grant Children and Families Services Programs	114 886		000	1,520 11,136		44.400			40.000
Payments to States for Foster Care and Adoption	000		000	11,130		11,130	10,008	9	10,009
									7.074
Assistance	841	l	841	8,111		8.111	7.97	1	7.971
	841 81		841 81	8,111 506		8,111 506			7,971 468

Table 5. Outlays of the U.S. Government, August 2020 and Other Periods - Continued [\$ millions]

		[\$ millio	ns]						
		This Month		Current	Fiscal Year	to Date	Prior I	Fiscal Year to	Date
Classification	Gross Outlays	Applicable Receipts	Outlays	Gross Outlays	Applicable Receipts	Outlays	Gross Outlays	Applicable Receipts	Outlays
Department of Health and Human Services: - Continued									
Administration for Community Living	209		209	2,231		2,231	1,940		1,940
Departmental Management	8,262		8,262	107,486		107,486	3,036		3,036
Other	-42		-42	855		855	823		823
Proprietary Receipts from the Public		12,218	-12,218		128,369	-128,369		118,552	-118,552
Intrabudgetary Transactions: Payments for Health Insurance for the Aged:	24.242		24.242	004.444			000.400		222.424
Federal Supplementary Medical Insurance Trust Fund Payments for Tax and Other Credits:	-31,840		-31,840	-331,411		-331,411	-306,188		-306,188
Federal Hospital Insurance Trust Fund Other	-1 49		-1 49	-24,261 -485		-24,261 -485	-21,045 -781		-21,045 -78
TotalDepartment of Health and Human Services	92,943		80,724	1,507,163		1,378,786			1,138,450
Department of Homeland Security:									
Departmental Management and Operations	130		130	1,566		1,566	1,328		1,328
Citizenship and Immigration Services	359		359	4,051		4,051	3,776		3,776
United States Secret Service	224		224	2,337		2,337	2,124		2,124
Transportation Security Administration	599		599	6,628		6,628	4,988		4,988
Immigration and Customs Enforcement	631		631	7,350		7,350	7,053		7,053
U.S. Customs and Border Protection	1,301	1	1,300	15,258	22	15,236	14,182	29	14,153
United States Coast Guard	815		815	10,593		10,593	10,632		10,632
National Protection and Programs Directorate	173		173	1,784		1,784	1,712		1,712
Federal Emergency Management Agency: State and Local Programs	1		1	159		159	564		564
Firefighter Assistance Grants	4		4	106		106			282
Disaster Relief	3,393		3,393	18,086		18,086	13,884		13,884
National Flood Insurance Fund	71		-124	1,686		-219	2,134		593
Other	96		96	1,178		1,178	1,192		1,192
TotalFederal Emergency Management Agency	3,565		3,370	21,216		19,312			16,516
Science and Technology	70		70	742		742			815
Domestic Nuclear Detection Office	32		32	271		271	246		246
Other	35		35	446		446			421
Proprietary Receipts from the Public		444	-111		4 005	-1,025			-1,005
Intrabudgetary Transactions	-25		-25	40		40	-13		-13
Offsetting Governmental Receipts		648	-648		9,384	-9,384		10,548	-10,548
TotalDepartment of Homeland Security	7,910	955	6,955	72,282	12,336	59,946	65,320	13,124	52,197
Department of Housing and Urban Development:									
Public and Indian Housing Programs:	0.474		0.474	00 000		00.000	00.044		00.044
Tenant Based Rental Assistance	2,471 4		2,471	22,308 110		22,308 110	20,311 135		20,311 135
Housing Certificate Fund Public Housing Capital Fund									
Public Housing Operating Fund	151 446		151 446	2,031 4,188		2,031 4,188	1,995 4,071		1,995 4,07 <i>′</i>
Revitalization of Severely Distressed Public Housing (Hope VI)				4,100		4,100			4,07
Native American Housing Block Grant	53		53	571			616		616
Other	21		21	180		180			186
TotalPublic and Indian Housing Programs	3,146		3,146	29,389		29,389	27,326		27,326
Community Planning and Development:	_								
Housing Opportunities for Persons with AIDS	25		25	292		292	317		317
Community Development Fund	439		439	4,771		4,771	4,819		4,819
Home Investment Partnership Program	65		65	752		752	864		864
Neighborhood Stabilization Program	(**)		(**)	17		17	17		17
Homeless Assistance Grants	188		188	2,012		2,012	1,989		1,989
Other	13		13	200		200	116		116
TotalCommunity Planning and Development	731		731	8,045		8,045	8,122		8,122
Housing Programs:									
Credit Accounts:									
FHA-Mutual Mortgage Insurance Fund, Program Account	8		8	1,322		1,322			1,369
FHA-Mutual Mortgage Insurance Capital Reserve Account	-649		-649	-18,427		-18,427	-24,319		-24,319
FHA-Mutual Mortgage and Cooperative Housing Insurance			(4.2)	, .			00-	.=-	
Fund, Liquidating Account	1		(**)	12		=			
FHA-General and Special Risk Fund, Program Account				792					
FHA-General and Special Risk Fund, Liquidating Account Housing for the Elderly or Handicapped Fund,	5	18	-13	120	203	-83	138	229	-92
Liquidating Account	(**)	15	-15	-89	78	-167	-120	42	-162

Table 5. Outlays of the U.S. Government, August 2020 and Other Periods - Continued

		[\$ million	,	C	Figor Vec-	to Dota	Dela- !	Fiscal Year to	- Doto
Classification		This Month			Fiscal Year	to Date		Date	
Classification	Gross Outlays	Applicable Receipts	Outlays	Gross Outlays	Applicable Receipts	Outlays	Gross Outlays	Applicable Receipts	Outlays
Department of Housing and Urban Development: - Continued									
HUD Project-Based Rental Assistance	1,108		1,108	11,790		11,790	11,157		11,15
Housing for the Elderly	62		62	688		688	669		66
Housing for Persons with Disabilities	17		17	182		182			17
Other Assisted Housing Programs	5		5	59					7
Other	8		7	57					
TotalHousing Programs	566	35	531	-3,495	325	-3,820	-9,262	569	-9,83
Government National Mortgage Association:									
Guarantees of Mortgage-Backed Securities	-1	` '	-1	356		355			
Management and Administration	146		146	1,656		1,656			1,53
Other Proprietary Receipts from the Rublic:	52		52	195		195	196		19
Proprietary Receipts from the Public: FHA-General and Special Risk Fund		82	-82		4,324	-4,324		2,121	-2,12
Other		1	-02		4,324			356	
Intrabudgetary Transactions	-1		-1	-5		_			
Offsetting Governmental Receipts	- 1	1	-1		14				
- · · ·									
TotalDepartment of Housing and Urban Development	4,639	120	4,519	36,141	5,065	31,076	27,650	3,063	24,50
Department of the Interior:									
Land and Minerals Management:									
Bureau of Land Management:	66		66	1,031		1 021	957		0.6
Management of Lands and Resources Other	66 21		66 18	336		1,031 282			95 26
Bureau of Ocean Energy Management	11		11	111					
Office of Surface Mining Reclamation and Enforcement	33		33	1,944		1,944			63
TotalLand and Minerals Management	131		128	3,422					
Water and Science:			.20	0, .22		0,000	2,000		-,,,,
Bureau of Reclamation:									
Water and Related Resources	105		105	1,004		1,004	953		95
Other	54		32	593		382			
Central Utah Project	1		1	31		0.4			-
United States Geological Survey	85		85	1,052		4.050			4.04
TotalWater and Science	245		223	2,681	211	2,470			
Fish and Wildlife and Parks:									
United States Fish and Wildlife Service	207		207	2,679		2,679	2,657		2,65
National Park Service	296		296	3,126		0.400			
TotalFish and Wildlife and Parks	503		503	5,805		F 00F			F 00
Indian Affairs:									
Bureau of Indian Affairs and Bureau of Indian Education	67	(**)	67	2,863	(**)	2,863	2,895	(**)	2,89
TotalIndian Affairs	67		67	2,863		2,863			2,89
Departmental Offices:	-								
Mineral Leasing and Associated Payments	65		65	1,317		1,317	2,016		2,01
Other	12		12	561		504			40
Insular Affairs	16		16	302		000			0.0
Office of the Special Trustee for American Indians	8		8	97		07			4.4
Department-Wide Programs	178		178	1,671		4.074	1,756		
TotalDepartmental Offices	278		278	3,949		3,949	4,587		4,58
Other	135		135	1,384		1,384	577		57
Proprietary Receipts from the Public		000	-292		4.050			0.100	
Intrabudgetary Transactions	-41		-41	-220			696		
TotalDepartment of the Interior	1,317		1,000	19,884	5,125	14,759	19,070	6,520	12,54
Department of Justice:	.,	0.0	1,000	.0,00.		,. ••	.0,0.0	0,020	,
General Administration	83		83	800		800	650		65
Legal Activities and U.S. Marshals:				000		- 000	030		- 00
General Legal Activities	220		220	2,163		2,163	2,937		2,93
United States Attorneys	181		181	2,030		0.000			
United States Marshals Service	117		117	1,307		4.007			4.00
Assets Forfeiture Fund	252		252	2,251		0.054			
Other	192		192	2,244		0.044			0.00
	876		876	9,041		0.011			
Federal Bureau of Investigation	070			,					0.41
Federal Bureau of Investigation Drug Enforcement Administration	221		221	2,559		2,559	2.458		2,45
Federal Bureau of Investigation Drug Enforcement Administration Bureau of Alcohol, Tobacco, Firearms, and Explosives			221 109	2,559 1,241		1.011			

Table 5. Outlays of the U.S. Government, August 2020 and Other Periods - Continued [\$ millions]

	[\$ millions]						L BALLELLIN S		
Oleranii arta		This Month			Fiscal Year	to Date	Prior	Fiscal Year to	Date
Classification	Gross Outlays	Applicable Receipts	Outlays	Gross Outlays	Applicable Receipts	Outlays	Gross Outlays	Applicable Receipts	Outlays
Department of Justice: - Continued					'				
State and Local Law Enforcement Assistance	112		112	1,664		1,664	1,141		1,141
Community Oriented Policing Services	9		9	144		144	167		167
Crime Victims Fund	267		267	2,426		2,426			2,167
Other	85		85	779		779	726		726
Other	51		51	704		704	620		620
Proprietary Receipts from the Public		636	-636			-1,162			-1,639
Intrabudgetary Transactions	1,074		1,074	208	=	208			-550
Offsetting Governmental Receipts TotalDepartment of Justice	4,512	70 734	-70	36,951		-700 34,793	34,571		-692 31,917
•	4,512	734	3,779	30,931	2,130	34,793	34,371	2,034	31,917
Department of Labor:									
Employment and Training Administration: Training and Employment Services	285		285	3,014		3,014	3,120		3,120
Office of Job Corps	129		129	1,456		1,456			1,393
Community Service Employment for Older Americans	34		34	358		358			358
Federal Unemployment Benefits and Allowances	23		23	268		268	308		308
Federal Additional Unemployment Compensation	20	******		200		200	000		000
Program-Recovery Act	22,473		22,473	267,357	,	267,357	-3		-3
State Unemployment Insurance and Employment Service Operations	-152		-152	214		214	-186		-186
Payments to the Unemployment Trust Fund	12,700		12,700	95,283		95,283	-100		-100
Program Administration	12,700		12,700			101	99		99
Unemployment Trust Fund:			12	101		101			
Federal-State Unemployment Insurance:									
State Unemployment Benefits	31,178		31,178	169,689		169,689			25,368
State Administrative Expenses	586		586	3,459		3,459			3,329
Federal Administrative Expenses	13		13	440		440	432		432
Other	(**)		(**)	2		2			5
TotalUnemployment Trust Fund	31,777		31,777	173,590		173,590	29,133		29,133
Other	116		116	-231		-231	18		18
TotalEmployment and Training Administration	67,396		67,396	541,410		541,410	34,244		34,244
Pension Benefit Guaranty Corporation	557	1,140	-583	5,991	12,783	-6,791	5,937	10,165	-4,228
Office of Workers' Compensation Programs:									
Special Benefits	233		233	9		9	14		14
Energy Employees Occupational Illness Compensation Fund	103		103	1,456		1,456	1,326		1,326
Special Benefits for Disabled Coal Miners	5		5	58		58			65
Black Lung Disability Trust Fund	15		15	190		190			197
Other	35		35	324		324			329
Wage and Hour Division	18		18	252		252			261
Occupational Safety and Health Administration	54		54	529		529			514
Mine Safety and Health Administration	35		35	338		338			337
Bureau of Labor Statistics	48		48	500		500			496
Departmental Management Other	31 34		31 34	491 309		491 309	480 295		480 295
Proprietary Receipts from the Public			-1		_	-7			
Intrabudgetary Transactions	-12,902		-12,902	-95,732		-95,732			-369
TotalDepartment of Labor	55,663	-	54,522	456,125		443,336		:	33,955
·	33,003	1,141	34,322	430,123	12,709	443,330	44,127	10,171	33,333
Department of State:									
Administration of Foreign Affairs: Diplomatic and Consular Programs	E62		562	7 001		7 001	0 5 4 7		0 5 4 7
Educational and Cultural Exchange Programs	563 29		563 29	7,821 564		7,821 564	8,547 593		8,547 593
Embassy Security, Construction, and Maintenance	282		282	1,489		1,489			1,208
Payment to Foreign Service Retirement and Disability	202	•••••	202	1,403		1,400	1,200		1,200
Fund				425		425	159		159
Foreign Service Retirement and Disability Fund	83		83	921		921	901		901
Other	494		494	3,549		3,549			2,545
TotalAdministration of Foreign Affairs	1,451		1,451	14,769		14,769			13,953
International Organizations and Conferences	204		204	3,437		3,437	2,229		2,229
Global Health and Child Survival	625		625	8,318		8,318			7,869
Migration and Refugee Assistance	194		194	3,251		3,251	2,844		0.01
International Narcotics Control and Law Enforcement	130		130	954		954			1,009
Andean Counterdrug Programs				(**)		(**)	(**)		/**
Other	42		42			495			488
Proprietary Receipts from the Public		89	-89		4.050	-1,952		0.054	-3,251
Intrabudgetary Transactions	-14		-14	-471		-471	-368		-368
TotalDepartment of State	2,632		2,543	30,751		28,799	28,025		24,774
	2,032		_,040	55,751	1,332	20,100	25,025	3,201	~,- / -

Table 5. Outlays of the U.S. Government, August 2020 and Other Periods - Continued [\$ millions]

		[\$ millio	ns]						
		This Month		Current	Fiscal Year	to Date	Prior I	Fiscal Year to	o Date
Classification	Gross Outlays	Applicable Receipts	Outlays	Gross Outlays	Applicable Receipts	Outlays	Gross Outlays	Applicable Receipts	Outlays
Department of Transportation:									
Office of the Secretary	180)	180	1,000)	1,000	726		726
Federal Aviation Administration:									
Operations	86	·	86	252	2	252	1,024		1,024
Airport and Airway Trust Fund:									
Grants-In-Aid for Airports	1,012	2	1,012	5,118	3	5,118	2,555		2,555
Facilities and Equipment	228		228	2,527		0.507	2,490		2,490
Research, Engineering, and Development	13		4.0	136		400	138		138
Trust Fund Share of FAA Operations	704		704	9,361		9,361	8,350		8,350
TotalAirport and Airway Trust Fund	1,957	·	1,957	17,143	3	17,143	13,532		13,532
Other	15	j 2	13	10,423	3 25	10,398	531	36	495
TotalFederal Aviation Administration	2,057			27,819			15,087		
	2,007		2,000	27,010		21,700	10,007		10,00
Federal Highway Administration: Highway Trust Fund:									
Federal-Aid Highways	5,172	·····	5,172	40,664	ļ	40,664	39,027		39,027
Other	1		1	40,004		,			70,021
Other Programs	171		171	1,806		4 000	1,287		4.00
TotalFederal Highway Administration	5,344		5.044	42,473		10.170	40,320		40.000
Federal Motor Carrier Safety Administration	43		43				531		531
National Highway Traffic Safety Administration	82		82			000	922		922
Federal Railroad Administration:									
Capital and Debt Service Grants to the National Railroad									
Passenger Corporation				1		1	2		2
Other	29		29	3,309			2,288		2,288
TotalFederal Railroad Administration	29		29	3,310			2,289		2,289
Federal Transit Administration:				-,					
Formula Grants	4	ļ	4	8	3	8	9		g
Capital Investment Grants	230		230	1,906		4 000	1,552		1,552
Transit Formula Grants	624		624	8,707		0.707	8,844		8,844
Other	2,031		2,031	11,417		11,417	929		929
TotalFederal Transit Administration	2,890		2,890	22,038			11,335		11,335
Maritime Administration	108		108	594			489		
Other	12	. ,	12				443		
Proprietary Receipts from the Public		2			4 470			000	
Intrabudgetary Transactions:					, -	, -			
Other	-1		-1	-10,001		-10,001	-1		-1
Offsetting Governmental Receipts		. (**)	(**)		. 145	-145		146	-146
TotalDepartment of Transportation	10,743	3 4	10,739	89,121	1,340	87,781	72,141	829	71,312
Department of the Treasury:			•	,			•		•
Departmental Offices:									
Exchange Stabilization Fund	10) 1	9	11,564	214	11,350	51	535	-484
Housing and Economic Recovery Programs	(**)		(44)	1			1		1
Troubled Asset Relief Program	42		40	630			1,335		1,335
ESF - Economic Stabilization Program	1		1	19,181		40.404			
Air Carrier Worker Support	547		- 47	26,771		00 == 1			
Coronavirus Relief Fund				149,466		4.40.400			
Other	113	3	113	1,473	3	1,473	1,491		4 404
Bureau of the Fiscal Service:									
Payment to the Resolution Funding Corporation				2,425	j	2,425	2,628		2,628
Financial Agent Services	86		86			700	755		755
Claims, Judgements, and Relief Acts	2,591		2,591	4,507			1,741		1,741
Other	97	· (**)	97	2,136	5 1	2,135	2,780	(**)	2,780
TotalBureau of the Fiscal Service	2,775		2,774	9,828			7,904		7,903
Federal Financing Bank	-56		-56	-2,071		-2,071	-1,320		-1,320
Alcohol and Tobacco Tax and Trade Bureau:							.,020		.,020
Salaries and Expenses	10)	10	110)	110	105		105
Internal Revenue Collections for Puerto Rico	50			436		400	412		412
Bureau of Engraving and Printing	6		0				-61		-6′
United States Mint	764			3,361			1,408		-392
Internal Revenue Service:									
Taxpayer Services	214		214	2,388	3	2,388	2,366		2,366
Enforcement	357		0.57			1.00.1	4,179		4.470

Table 5. Outlays of the U.S. Government, August 2020 and Other Periods - Continued [\$ millions]

		[\$ millio	ns]						
		This Month		Current	Fiscal Year	to Date	Prior I	Fiscal Year to	o Date
Classification	Gross Outlays	Applicable Receipts	Outlays	Gross Outlays	Applicable Receipts	Outlays	Gross Outlays	Applicable Receipts	Outlays
Department of the Treasury: - Continued									
Operations Support	339	9	339	4,093		4,093	3,926		3,926
Build America Bond Payments, Recovery Act	50		50	1,913		1,913	3,073		3,073
Refundable Premium Tax Credits and Cost Sharing									
Reductions	4,343	3	4,343	45,542		45,542	43,348		43,348
Payment Where Earned Income Credit Exceeds Liability for Tax	70.		704	E7 040		E7.040	E0 007		E0 00:
Payment Where Child Tax Credit Exceeds Liability for Tax	79 ² 376		794 376	57,048 27,533		57,048 27,533	59,027 28,775		59,027 28,775
Payment Where American Opportunity Tax Credit Exceeds	370	o	370	21,000		21,000	20,773		20,77
Liability for Tax	48	B	48	2,750)	2,750	2,866		2,860
Refunding Internal Revenue Collections, Interest	588	В	588	2,702		2,702			1,81
Other	¹ 5,520	6 (**)	5,525	² 289,875	5 (**)	289,875	8,985	9	8,970
TotalInternal Revenue Service	12,634	4 (**)	12,634	438,169	(**)	438,168	158,361	9	158,35
Comptroller of the Currency	76	6 9	67	970	559	411	968	608	360
Interest on the Public Debt:									
Interest on Treasury Debt Securities (Gross):									
Public Issues (Accrual Basis)	34,935			334,470		334,470	364,061		364,06
Special Issues (Cash Basis)	12,232		12,232			149,423			172,87
TotalInterest on Treasury Debt Securities (Gross)	47,167			483,892		483,892	536,938		
TotalInterest on the Public Debt	47,167		47,167	483,892		483,892	536,938		536,938
Other	10						107		
Proprietary Receipts from the Public									
Intrabudgetary Transactions	-327	7	-327	-2,282		-2,282	-2,413		-2,410
TotalDepartment of the Treasury	63,820	0 298	63,523	1,141,655	10,505	1,131,151	705,288	22,484	682,804
Department of Veterans Affairs:									
Joint DOD-VA Medical Facility Demonstration Fund	38	B	38	429		429	402		402
Veterans Health Administration:	44	2	40	4 200		4 000	0.404		0.40
Veterans Choice Fund, Veterans Health Administration Medical Services	46 6,701		0.704	1,300 66,955		1,300 66,955	3,484 58,879		3,48 ⁴ 58,879
Medical Support and Compliance	593		500			6,906			6,31
Medical Facilities	514			5,795					
Other	79								
Benefits Programs:							•		
Public Enterprise Funds:									
Housing Accounts	(**) 1	-1	1	8	-7	1	10	-(
Other	64	4 377	-313	742	1,680	-937	821	1,118	-297
Compensation and Pensions	925		925	100,091		100,091	99,355		99,35
Readjustment Benefits	649		649	11,694		11,694	12,365		12,36
Veterans Housing Benefit Program Fund	1	1	1	99		99	218		218
Insurance Funds: National Service Life	41	1	41	568		568	641		64
Veterans Special Life	13		12				179		108
Other	18		40	113		113			96
TotalBenefits Programs	1,712			113,483		111,734	113,676		
Departmental Administration:									
Construction	91	1	91	972	·····	972	1,492		1,492
Information Technology Systems	401		404	4,530		4,530			4,100
General Operating Expenses	319			3,039		3,038		, ,	
Other	173	3	173	2,016		2,016	1,446		1,446
Proprietary Receipts from the Public:									
National Service Life								7 440	
Other Intrabudgetary Transactions	(**)		(4.4)	16		-6,756 16			-7,442 -9
TotalDepartment of Veterans Affairs	10,665	5 739	9,927	206,567	8,898	197,670	199,632	9,113	190,520
Corps of Engineers: Construction	276	8	270	2.440		2.440	1 240		1 24
Operation and Maintenance	143	_	4.40	2,449 2,455		2,449 2,455	1,340 3,245		1,340 3,24
Flood Control and Coastal Emergencies	50		FO			2,433			562
Harbor Maintenance Trust Fund	198		400	1,215		1,215			
Rivers and Harbors Contributed Funds	34		0.4	493		493			330
Other	91		0.4	1,174		1,174	1,148		1,148
Proprietary Receipts from the Public		72	-72		690	-690			
Intrabudgetary Transactions TotalCorps of Engineers	-6 78 5					7,782	(**) 6,632		(** 5,93

Table 5. Outlays of the U.S. Government, August 2020 and Other Periods - Continued [\$ millions]

		[\$ millio	ns]						
		This Month		Current	Fiscal Year	to Date	Prior F	iscal Year to	Date
Classification	Gross Outlays	Applicable Receipts	Outlays	Gross Outlays	Applicable Receipts	Outlays	Gross Outlays	Applicable Receipts	Outlays
Other Defense Civil Programs:									
Military Retirement:									
Payment to Military Retirement Fund				91,873			87,996		87,996
Military Retirement Fund	525		525	57,090		57,090	60,276		60,276
Retiree Health Care:									
Payment to Department of Defense Medicare-Eligible Retiree Health Care Fund				6,637		6,637	5,720		5,720
Department of Defense Medicare-Eligible Retiree Health									
Care Fund	556	·	556	9,861		9,861	9,757		9,757
Educational Benefits	7	·····	7	174		174	186		186
Other	31			282			279		279
Proprietary Receipts from the Public								21	-21
Intrabudgetary Transactions	-2,166		-2,166	-105,417		-105,417	-104,089		-104,089
TotalOther Defense Civil Programs	-1,047	13	-1,060	60,499	32	60,467	60,125	21	60,104
Environmental Protection Agency:									
Science and Technology	50)	50	656		656	606		606
Environmental Programs and Management	197	·····	197	2,299		2,299	2,301		2,301
State and Tribal Assistance Grants	222	2	222	3,769		3,769	3,539		3,539
Payment to the Hazardous Substance Superfund				1,077		1,077	1,084		1,084
Hazardous Substance Superfund	112		112			1,369	1,207		1,207
Other	38			274			185	44	141
Proprietary Receipts from the Public		. 27	-27			-248		432	-432
Intrabudgetary Transactions	16						-1,043		-1,043
Offsetting Governmental Receipts								21	-21
TotalEnvironmental Protection Agency	634	31	603	8,397	328	8,069	7,879	497	7,382
Executive Office of the President:									
The White House	4	1	4	55		55	48		48
Office of Management and Budget	11	l	11	97		97	94		94
Unanticipated Needs	2	2	2	18		18	44		44
Other	17		17	246		246	200		200
Proprietary Receipts from the Public		. (**)	(**)		(**)	(**)		(**)	(**)
Intrabudgetary Transactions	(**)			-40			(**)		(**)
TotalExecutive Office of the President	33	3 (**)	33	377	(**)	377	386	(**)	385
General Services Administration:									
Real Property Activities	-95	5	-95	-136		-136	-821		-821
Supply and Technology Activities	-60)	-60	-129		-129	39		39
General Activities	21		21	233		233	217		217
Proprietary Receipts from the Public		. 31	-31		. 74	-74		55	-55
Intrabudgetary Transactions	-4	1	-4	-16		-16	-15		-15
TotalGeneral Services Administration	-139	31	-170	-48	74	-122	-581	55	-636
International Assistance Programs:									
Millennium Challenge Corporation	50)	50	547		547	589		589
International Security Assistance:									
Foreign Military Financing Program	89)	89	5,974		5,974	5,416		5,416
Economic Support Fund	242		0.40			4.000			3,852
Other	85		٥٢				1,220		1,206
Proprietary Receipts from the Public					61	-61			
TotalInternational Security Assistance	415						10,488		10,474
Multilateral Assistance:							•		
Contribution to the International Development				4.00=			4 00=		4 00=
Association				1,097			1,097		1,097
Other	220		220			1,477	785		785
TotalMultilateral Assistance	220)	220	2,574		2,574	1,882		1,882
Agency for International Development:									
Development Assistance Program	202	2	202	2,305		2,305	2,282		2,282
Assistance for Europe, Eurasia and Central Asia	49		49	590		590	517		517
International Disaster Assistance	780)	780	4,349		4,349	3,481		3,481
Operating Expenses	64		64	1,215		1,215	1,305		1,305
Other	53	3	53	486	112	374	634	273	361
Proprietary Receipts from the Public		. 2	-2		52	-52		203	-203
Intrabudgetary Transactions	79			-3		-3	-7		-7
TotalAgency for International Development	1,228	3 2	1,226	8,943	164	8,779	8,211	476	7,735
			_						_

Table 5. Outlays of the U.S. Government, August 2020 and Other Periods - Continued [\$ millions]

		[\$ millio	ns]						
		This Month		Current	Fiscal Year	to Date	Prior	iscal Year to	Date
Classification	Gross Outlays	Applicable Receipts	Outlays	Gross Outlays	Applicable Receipts	Outlays	Gross Outlays	Applicable Receipts	Outlays
International Assistance Programs: - Continued									
Overseas Private Investment Corporation:									
Overseas Private Investment Corporation Accounts	2	4 3	1	45	44	1	496	237	259
Proprietary Receipts from the Public								430	-430
TotalOverseas Private Investment Corporation				45			496		-171
Peace Corps	23	3 (**)	23	396	1	396	384	1	383
Military Sales Program:	2 266		2 265	33,742	•	33.742	20 021		20 021
Foreign Military Sales Trust Fund Other	3,365 17		3,365 15			,	30,821 121	2	30,821 118
Proprietary Receipts from the Public		0.050			00.007	-36,667		29,879	-29,879
Other	19			476		-358	94	2	
TotalInternational Assistance Programs	5,340	2,967	2,373	58,183	37,815	20,368	53,087	31,042	22,045
National Aeronautics and Space Administration:									
Science	553	3	553	6,085		6,085	5,720		5,720
Aeronautics	58	3	58			757	642		642
Exploration	400		400	4,733			4,055		4,055
Cross Agency Support	243		243				2,630		2,630
Space Operations	264		264	4,016			3,907		3,907
Other Proprietary Receipts from the Public	123	/**\	123 (**)	1,356	00		1,220	1	1,220 -1
Intrabudgetary Transactions	(**		(**)	(**)		(44)	-1		-1 -1
TotalNational Aeronautics and Space Administration	1,642								18,172
National Science Foundation:									
Research and Related Activities	612	2	612	5,198		5,198	5,256		5,256
Education and Human Resources	89		89	847		847	872		872
Other	43	3	43	537	·	537	469		469
Proprietary Receipts from the Public									-37
TotalNational Science Foundation	744	1 3	741	6,583	27	6,555	6,597	37	6,560
Office of Personnel Management:									
Government Payment for Annuitants, Employees Health and Life Insurance Benefits	1,129		1,129	12,087		12,087	12,068		12,068
Postal Service Retiree Health Benefits Fund	328		328				3,447		3,447
Civil Service Retirement and Disability Fund	7,542		7,542				81,474		81,474
Employees Life Insurance Fund Employees and Retired Employees Health Benefits Fund	285 4,746		-512 -34				3,022 53,938		-1,229 -450
Other	-14		-34 -14	,		100	194		194
Proprietary Receipts from the Public		0			4			4	-4
Intrabudgetary Transactions:									
Postal Service Contributions	-1	1	-1	-1,150		-1,150	-1,227		-1,227
Civil Service Retirement and Disability Fund:									
Other	-3		-3						-36
TotalOffice of Personnel Management	14,013	5,579	8,434	152,831	56,565	96,266	152,881	58,644	94,237
Small Business Administration:								44.13	
Salaries and Expenses	351		351	645	. ,	645	514	. ,	514
Business Loans Program Disaster Loans Program	9,101 2,543		9,101 2,543	531,556 24,410		531,555 24,409	244 320		243 319
Other	2,540						263		242
Proprietary Receipts from the Public					4 4 = 0	,		948	-948
Intrabudgetary Transactions	(**		(**)	1			1		1
TotalSmall Business Administration	11,991			576,632			1,341	970	371
Social Security Administration:									
Payments to Social Security Trust Funds	21	1	21	39,577		39,577	36,111		36,111
Supplemental Security Income Program	447	7	447	55,634		55,634	59,633		59,633
Federal Old-Age and Survivors Insurance Trust Fund (Off-Budget):									
Benefit Payments	79,779)	79,779	860,404		860,404	812,253		812,253
Administrative Expenses	280)	280	3,418		3,418	3,519		3,519
Payment to Railroad Retirement Account				4,844		4,844	4,880		4,880
TotalFederal Old-Age and Survivors Insurance Trust									
Fund (Off-Budget)	80,059	9	80,059	868,665		868,665	820,652		820,652
Federal Disability Insurance Trust Fund (Off-Budget):									
Benefit Payments	11,878		11,878	132,456		132,456			132,985
Administrative Expenses	208		208			444	2,535		2,535
Payment to Railroad Retirement Account				144		144	66		66
TotalFederal Disability Insurance Trust Fund (Off-Budget)	12,086	·····	12,086	134,871		134,871	135,587		135,587
(12,000		12,000	101,071		107,071	100,007		100,001

Table 5. Outlays of the U.S. Government, August 2020 and Other Periods - Continued [\$ millions]

		[\$ millio	ns]						
		This Month		Curren	t Fiscal Year	to Date	Prior	Fiscal Year to	Date
Classification	Gross Outlays	Applicable Receipts	Outlays	Gross Outlays	Applicable Receipts	Outlays	Gross Outlays	Applicable Receipts	Outlays
Social Security Administration: - Continued			6	4.4.5		442	456		450
Other Proprietary Possints from the Public:	6)	6	443	·	443	156		156
Proprietary Receipts from the Public: On-Budget		. 208	-208		. 2,579	-2,579		. 2,731	-2,731
Off-Budget		1	-1		400			400	
Intrabudgetary Transactions:					· · · · · · · · · · · · · · · · · · ·	· · · · · · · · · · · · · · · · · · ·			
Off-Budget ³	-21		-21	-39,576	····	-39,576	-36,109)	-36,109
TotalSocial Security Administration	92,598	3 209	92,389	1,059,614	2,701	1,056,912	1,016,029	2,854	1,013,175
Independent Agencies:									
Broadcasting Board of Governors	95	5 (**)	95	709	(**)	708	729	(**)	729
Bureau of Consumer Financial Protection	35	5	35	454	(**)	454	423	3 (**)	423
Corporation for National and Community Service	74	l (**)	74	867	1	866	903	3	901
Corporation for Public Broadcasting				540)	540	465	j	465
District of Columbia:									
Courts	25		25	290		290		()	281
General and Special Payments	36	. ,	36						543
Equal Employment Opportunity Commission Export-Import Bank of the United States	33		33 8	361 182					
Federal Communications Commission:	11	3	8	182	. 1/6	6	598	302	∠10
Universal Service Fund	723	3	723	7,487		7,487	9,068	3	9.068
Other Other	216								
Federal Deposit Insurance Corporation:				,	<u> </u>	,		-	
Deposit Insurance Fund	-495	5	-495	-3,953	3	-3,953	-6,454		-6,454
FSLIC Resolution Fund	(**		(**)	21					
TotalFederal Deposit Insurance Corporation	-495		-495	-3,931	10	-3,941	-6,453	19	-6,472
Federal Drug Control Programs	54	1	54	355	·	355	312		312
Federal Housing Finance Agency	22		22			000			241
Institute of Museum and Library Services	28	B (**)	28	207	' 2	205	198	3 (**)	198
Intelligence Community Management Account	41		41	500)	500	525	j	525
Legal Services Corporation				490			468	3	
National Archives and Records Administration	35	. ,	35	405					
National Credit Union Administration	22			811				,	
National Endowment for the Arts	15	` '	15	159		158		()	143
National Endowment for the Humanities National Labor Relations Board	13 22	` '	13 22		` '	145 248			127 241
Nuclear Regulatory Commission	72		-123	812		240			111
Postal Service:	72	. 100	120	012	. 001	220	011	701	
Off-Budget:									
Public Enterprise Funds	5,311	5,952	-640	75,796	78,157	-2,361	76,919	77,926	-1,007
Other				267		267			265
Other				57	·	57	55	·	55
Railroad Retirement Board:									
Federal Windfall Subsidy	1		1	13	3	13	16	····	16
Federal Payments to the Railroad Retirement Accounts Railroad Unemployment Insurance Trust Fund:	2	ł	4	696		696	736		736
Benefit Payments	19		19	168	3	168	78	3	78
Transfer To Administrative Funds	1		1	15	····	15	17	······	17
Other	22	2	22	133	3	133			
Rail Industry Pension Fund:									
Benefit Payments	467			5,123					
OASDI Certifications	(**		(**)	-1		-1			
Transfer to Administrative Funds Other	(**)		6 (**)	82 32		82 32			80
National Railroad Retirement Investment Trust:	(,)	()	32	······	32			
Administrative Expenses	2	2	2	56	····	56	52		52
Transfers to the Railroad Retirement Trust Funds from the National Railroad Retirement Investment Trust				2,007		2,007			1,637
Railroad Social Security Equivalent Benefit Account:				_,		_,- 01	.,		.,
Benefit Payments	627	7	627	7,035	j	7,035	6,893	3	6,893
Transfer To Administrative Funds	2		2			07			30
Other	1		1	3		_	-14		-14
Proprietary Receipts from the Public		. 944	-944		. 1,247	-1,247		. 614	-614

Table 5. Outlays of the U.S. Government, August 2020 and Other Periods - Continued [\$ millions]

[\$ millions]											
		This Month		Current	Fiscal Year	to Date	Prior I	iscal Year to	Date		
Classification	Gross Outlays	Applicable Receipts	Outlays	Gross Outlays	Applicable Receipts	Outlays	Gross Outlays	Applicable Receipts	Outlays		
Independent Agencies: - Continued											
Payments from Other Funds to the Railroad Retirement											
Trust Funds				-4,988		-4,988	-4,946		-4,946		
Other	-170		-170	-2,700		-2,700	-2,375		-2,375		
TotalRailroad Retirement Board	983	944	39	7,703	1,247	6,457	7,287	614	6,673		
Securities and Exchange Commission	157	(**)	157	1,174	1	1,172	1,258	2	1,256		
Smithsonian Institution	88	(**)	88	1,107	(**)	1,107	998	(**)	998		
Tennessee Valley Authority	2,938	3,135	-197	50,325	51,128	-803	41,634	42,863	-1,229		
Other	342	23	319	4,161	566	3,595	3,260	613	2,647		
TotalIndependent Agencies	10,896	10,310	586	154,724	134,778	19,946	143,760	124,562	19,198		
Undistributed Offsetting Receipts:											
Other Interest	(**)		(**)	(**)	(**)	-1	-1	(**)	-2		
Employer Share, Employee Retirement: Department of Health and Human Services:											
Federal Hospital Insurance Trust Fund:											
Federal Employer Contributions	-353		-353	-3,706		-3,706	-3,494		-3,494		
Postal Service Employer Contributions	-55		-55	-604		-604	-604		-604		
Department of State:											
Foreign Service Retirement and Disability Fund	-29		-29	-345		-345	-337		-337		
Other Defense Civil Programs:											
Military Retirement Fund	-1,935		-1,935	-28,284		-28,284	-26,693		-26,693		
Department of Defense Medicare-Eligible Retiree Health				0.050		0.050	7 700		7 700		
Care Fund				-8,050		-8,050	-7,763		-7,763		
Office of Personnel Management: Civil Service Retirement and Disability Fund	-2,933		-2,933	-34,330		-34,330	-29,046		-29,046		
Social Security Administration:	-2,933		-2,933	-34,330		-34,330	-29,040		-29,040		
Federal Old-Age and Survivors Insurance Trust Fund:											
Federal Employer Contributions	-1,441		-1,441	-14,916		-14,916	-13,907		-13,907		
Federal Disability Insurance Trust Fund:	,		,	,		,	-,		-,		
Federal Employer Contributions	-245		-245	-2,533		-2,533	-2,591		-2,591		
Other	(**)		(**)	-4		-4	-2		-2		
TotalEmployer Share, Employee Retirement	-6,992		-6,992	-92,772		-92,772	-84,437		-84,437		
Interest Received by Trust Funds:											
Judicial Branch:											
Judicial Survivors Annuity Fund	-6		-6	-20		-20	-13		-13		
<u> </u>									10		
Department of Health and Human Services:			_								
Department of Health and Human Services: Federal Hospital Insurance Trust Fund	-2		-2	-5,298		-5,298	-6,878		-6,878		
Department of Health and Human Services: Federal Hospital Insurance Trust Fund Federal Supplementary Medical Insurance Trust Fund			-2 -2	-5,298 -2,202		-5,298 -2,202	-6,878		-6,878		
Department of Health and Human Services: Federal Hospital Insurance Trust Fund Federal Supplementary Medical Insurance Trust Fund Department of Homeland Security:	-2 -2		-2	-2,202		-2,202	-6,878 -2,713		-6,878 -2,713		
Department of Health and Human Services: Federal Hospital Insurance Trust Fund Federal Supplementary Medical Insurance Trust Fund Department of Homeland Security: Oil Spill Liability Trust Fund	-2 -2 -10		-2 -10	-2,202 -79		-2,202 -79	-6,878 -2,713 -128		-6,878 -2,713 -128		
Department of Health and Human Services: Federal Hospital Insurance Trust Fund Federal Supplementary Medical Insurance Trust Fund Department of Homeland Security: Oil Spill Liability Trust Fund Other	-2 -2		-2	-2,202		-2,202	-6,878 -2,713 -128		-6,878 -2,713 -128		
Department of Health and Human Services: Federal Hospital Insurance Trust Fund Federal Supplementary Medical Insurance Trust Fund Department of Homeland Security: Oil Spill Liability Trust Fund Other Department of Labor:	-2 -2 -10 -3		-2 -10 -3	-2,202 -79 -39		-2,202 -79 -39	-6,878 -2,713 -128 -29		-6,878 -2,713 -128 -29		
Department of Health and Human Services: Federal Hospital Insurance Trust Fund Federal Supplementary Medical Insurance Trust Fund Department of Homeland Security: Oil Spill Liability Trust Fund Other	-2 -2 -10		-2 -10	-2,202 -79		-2,202 -79	-6,878 -2,713 -128 -29		-6,878 -2,713 -128 -29		
Department of Health and Human Services: Federal Hospital Insurance Trust Fund Federal Supplementary Medical Insurance Trust Fund Department of Homeland Security: Oil Spill Liability Trust Fund Other Department of Labor: Unemployment Trust Fund	-2 -2 -10 -3		-2 -10 -3 -16	-2,202 -79 -39		-2,202 -79 -39	-6,878 -2,713 -128 -29		-6,878 -2,713 -128 -29		
Department of Health and Human Services: Federal Hospital Insurance Trust Fund Federal Supplementary Medical Insurance Trust Fund Department of Homeland Security: Oil Spill Liability Trust Fund Other Department of Labor: Unemployment Trust Fund Department of State:	-2 -2 -10 -3		-2 -10 -3	-2,202 -79 -39		-2,202 -79 -39	-6,878 -2,713 -128 -29		-6,878 -2,713 -128 -29		
Department of Health and Human Services: Federal Hospital Insurance Trust Fund Federal Supplementary Medical Insurance Trust Fund Department of Homeland Security: Oil Spill Liability Trust Fund Other Department of Labor: Unemployment Trust Fund Department of State: Foreign Service Retirement and Disability Fund	-2 -2 -10 -3		-2 -10 -3 -16	-2,202 -79 -39 -2,082 -535		-2,202 -79 -39	-6,878 -2,713 -128 -29 -1,740		-6,878 -2,713 -128 -29 -1,740		
Department of Health and Human Services: Federal Hospital Insurance Trust Fund Federal Supplementary Medical Insurance Trust Fund Department of Homeland Security: Oil Spill Liability Trust Fund Other Department of Labor: Unemployment Trust Fund Department of State: Foreign Service Retirement and Disability Fund Department of Transportation: Airport and Airway Trust Fund Department of Veterans Affairs:	-2 -2 -10 -3 -16 (**)		-2 -10 -3 -16 (**)	-2,202 -79 -39 -2,082 -535 -382		-2,202 -79 -39 -2,082 -535 -382	-6,878 -2,713 -128 -29 -1,740 -556		-6,878 -2,713 -128 -29 -1,740 -556		
Department of Health and Human Services: Federal Hospital Insurance Trust Fund Federal Supplementary Medical Insurance Trust Fund Department of Homeland Security: Oil Spill Liability Trust Fund Other Department of Labor: Unemployment Trust Fund Department of State: Foreign Service Retirement and Disability Fund Department of Transportation: Airport and Airway Trust Fund Department of Veterans Affairs: National Service Life Insurance Fund	-2 -2 -10 -3 -16 (**) -2		-2 -10 -3 -16 (**) -2 (**)	-2,202 -79 -39 -2,082 -535 -382		-2,202 -79 -39 -2,082 -535 -382	-6,878 -2,713 -128 -29 -1,740 -556 -340		-6,878 -2,713 -128 -29 -1,740 -556 -340		
Department of Health and Human Services: Federal Hospital Insurance Trust Fund Federal Supplementary Medical Insurance Trust Fund Department of Homeland Security: Oil Spill Liability Trust Fund Other Department of Labor: Unemployment Trust Fund Department of State: Foreign Service Retirement and Disability Fund Department of Transportation: Airport and Airway Trust Fund Department of Veterans Affairs: National Service Life Insurance Fund United States Government Life Insurance Fund	-2 -2 -10 -3 -16 (**) -2 (**) (**)		-2 -10 -3 -16 (**) -2 (**) (**)	-2,202 -79 -39 -2,082 -535 -382 -84 (**)		-2,202 -79 -39 -2,082 -535 -382 -84 (**)	-6,878 -2,713 -128 -29 -1,740 -556 -340 -106 (**)		-6,878 -2,713 -128 -29 -1,740 -556 -340 -106		
Department of Health and Human Services: Federal Hospital Insurance Trust Fund Federal Supplementary Medical Insurance Trust Fund Department of Homeland Security: Oil Spill Liability Trust Fund Other Department of Labor: Unemployment Trust Fund Department of State: Foreign Service Retirement and Disability Fund Department of Transportation: Airport and Airway Trust Fund Department of Veterans Affairs: National Service Life Insurance Fund United States Government Life Insurance Fund Corps of Engineers	-2 -2 -10 -3 -16 (**) -2		-2 -10 -3 -16 (**) -2 (**)	-2,202 -79 -39 -2,082 -535 -382		-2,202 -79 -39 -2,082 -535 -382	-6,878 -2,713 -128 -29 -1,740 -556 -340 -106 (**)		-6,878 -2,713 -128 -29 -1,740 -556 -340 -106		
Department of Health and Human Services: Federal Hospital Insurance Trust Fund Federal Supplementary Medical Insurance Trust Fund Department of Homeland Security: Oil Spill Liability Trust Fund Other Department of Labor: Unemployment Trust Fund Department of State: Foreign Service Retirement and Disability Fund Department of Transportation: Airport and Airway Trust Fund Department of Veterans Affairs: National Service Life Insurance Fund United States Government Life Insurance Fund Corps of Engineers Other Defense Civil Programs:	-2 -2 -10 -3 -16 (**) -2 (**) (**)		-2 -10 -3 -16 (**) -2 (**) (**) -10	-2,202 -79 -39 -2,082 -535 -382 -84 (**) -142		-2,202 -79 -39 -2,082 -535 -382 -84 (**) -142	-6,878 -2,713 -128 -29 -1,740 -556 -340 -106 (**) -205		-6,878 -2,713 -128 -29 -1,740 -556 -340 -106 (**		
Department of Health and Human Services: Federal Hospital Insurance Trust Fund Federal Supplementary Medical Insurance Trust Fund Department of Homeland Security: Oil Spill Liability Trust Fund Other Department of Labor: Unemployment Trust Fund Department of State: Foreign Service Retirement and Disability Fund Department of Transportation: Airport and Airway Trust Fund Department of Veterans Affairs: National Service Life Insurance Fund United States Government Life Insurance Fund Corps of Engineers Other Defense Civil Programs: Military Retirement Fund	-2 -2 -10 -3 -16 (**) -2 (**) (**) -10		-2 -10 -3 -16 (**) -2 (**) -10 -7,649	-2,202 -79 -39 -2,082 -535 -382 -84 (**) -142		-2,202 -79 -39 -2,082 -535 -382 -84 (**) -142	-6,878 -2,713 -128 -29 -1,740 -556 -340 -106 (**) -205		-6,878 -2,713 -128 -29 -1,740 -556 -340 -106 (** -208		
Department of Health and Human Services: Federal Hospital Insurance Trust Fund Federal Supplementary Medical Insurance Trust Fund Department of Homeland Security: Oil Spill Liability Trust Fund Other Department of Labor: Unemployment Trust Fund Department of State: Foreign Service Retirement and Disability Fund Department of Transportation: Airport and Airway Trust Fund Department of Veterans Affairs: National Service Life Insurance Fund United States Government Life Insurance Fund Corps of Engineers Other Defense Civil Programs: Military Retirement Fund Educational Benefits Fund	-2 -10 -3 -16 (**) -2 (**) -10 -7,649		-2 -10 -3 -16 (**) -2 (**) -10 -7,649 -16	-2,202 -79 -39 -2,082 -535 -382 -84 (**) -142 -16,199 -26		-2,202 -79 -39 -2,082 -535 -382 -84 (**) -142 -16,199 -26	-6,878 -2,713 -128 -29 -1,740 -556 -340 -106 (**) -205		-6,878 -2,713 -128 -29 -1,740 -556 -340 -106 (** -205 -26,358		
Department of Health and Human Services: Federal Hospital Insurance Trust Fund Federal Supplementary Medical Insurance Trust Fund Department of Homeland Security: Oil Spill Liability Trust Fund Other Department of Labor: Unemployment Trust Fund Department of State: Foreign Service Retirement and Disability Fund Department of Transportation: Airport and Airway Trust Fund Department of Veterans Affairs: National Service Life Insurance Fund United States Government Life Insurance Fund Corps of Engineers Other Defense Civil Programs: Military Retirement Fund Educational Benefits Fund Armed Forces Retirement Home	-2 -2 -10 -3 -16 (**) -2 (**) -10 -7,649 -16 (**)		-2 -10 -3 -16 (**) -2 (**) -10 -7,649 -16 (**)	-2,202 -79 -39 -2,082 -535 -382 -84 (**) -142 -16,199 -26 -1		-2,202 -79 -39 -2,082 -535 -382 -84 (**) -142 -16,199 -26 -1	-6,878 -2,713 -128 -29 -1,740 -556 -340 -106 (**) -205 -26,358 -28		-6,878 -2,713 -128 -29 -1,740 -556 -340 -106 (** -208 -26,358		
Department of Health and Human Services: Federal Hospital Insurance Trust Fund Federal Supplementary Medical Insurance Trust Fund Department of Homeland Security: Oil Spill Liability Trust Fund Other Department of Labor: Unemployment Trust Fund Department of State: Foreign Service Retirement and Disability Fund Department of Transportation: Airport and Airway Trust Fund Department of Veterans Affairs: National Service Life Insurance Fund United States Government Life Insurance Fund Corps of Engineers Other Defense Civil Programs: Military Retirement Fund Educational Benefits Fund	-2 -10 -3 -16 (**) -2 (**) -10 -7,649		-2 -10 -3 -16 (**) -2 (**) -10 -7,649 -16	-2,202 -79 -39 -2,082 -535 -382 -84 (**) -142 -16,199 -26		-2,202 -79 -39 -2,082 -535 -382 -84 (**) -142 -16,199 -26	-6,878 -2,713 -128 -29 -1,740 -556 -340 -106 (**) -205 -26,358 -28		-6,878 -2,713 -128 -29 -1,740 -556 -340 -106 (** -208 -26,358		
Department of Health and Human Services: Federal Hospital Insurance Trust Fund Federal Supplementary Medical Insurance Trust Fund Department of Homeland Security: Oil Spill Liability Trust Fund Other Department of Labor: Unemployment Trust Fund Department of State: Foreign Service Retirement and Disability Fund Department of Transportation: Airport and Airway Trust Fund Department of Veterans Affairs: National Service Life Insurance Fund United States Government Life Insurance Fund Corps of Engineers Other Defense Civil Programs: Military Retirement Fund Educational Benefits Fund Armed Forces Retirement Home Environmental Protection Agency	-2 -2 -10 -3 -16 (**) -2 (**) -10 -7,649 -16 (**)		-2 -10 -3 -16 (**) -2 (**) -10 -7,649 -16 (**)	-2,202 -79 -39 -2,082 -535 -382 -84 (**) -142 -16,199 -26 -1		-2,202 -79 -39 -2,082 -535 -382 -84 (**) -142 -16,199 -26 -1	-6,878 -2,713 -128 -29 -1,740 -556 -340 -106 (**) -205 -26,358 -28		-6,878 -2,713 -128 -29 -1,740 -556 -340 -106 (** -208 -26,358 -28 -27		
Department of Health and Human Services: Federal Hospital Insurance Trust Fund Federal Supplementary Medical Insurance Trust Fund Department of Homeland Security: Oil Spill Liability Trust Fund Other Department of Labor: Unemployment Trust Fund Department of State: Foreign Service Retirement and Disability Fund Department of Transportation: Airport and Airway Trust Fund Department of Veterans Affairs: National Service Life Insurance Fund United States Government Life Insurance Fund Corps of Engineers Other Defense Civil Programs: Military Retirement Fund Educational Benefits Fund Armed Forces Retirement Home Environmental Protection Agency Office of Personnel Management:	-2 -2 -10 -3 -16 (**) -2 (**) -10 -7,649 -16 (**) 83		-2 -10 -3 -16 (**) -2 (**) -10 -7,649 -16 (**) 83	-2,202 -79 -39 -2,082 -535 -382 -84 (**) -142 -16,199 -26 -1		-2,202 -79 -39 -2,082 -535 -382 -84 (**) -142 -16,199 -26 -1	-6,878 -2,713 -128 -29 -1,740 -556 -340 -106 (**) -205 -26,358 -28 -2 -75		-6,878 -2,713 -128 -29 -1,740 -556 -340 -106 (** -208 -26,358 -28 -27		
Department of Health and Human Services: Federal Hospital Insurance Trust Fund Federal Supplementary Medical Insurance Trust Fund Department of Homeland Security: Oil Spill Liability Trust Fund Other Department of Labor: Unemployment Trust Fund Department of State: Foreign Service Retirement and Disability Fund Department of Transportation: Airport and Airway Trust Fund Department of Veterans Affairs: National Service Life Insurance Fund United States Government Life Insurance Fund Corps of Engineers Other Defense Civil Programs: Military Retirement Fund Educational Benefits Fund Armed Forces Retirement Home Environmental Protection Agency Office of Personnel Management: Civil Service Retirement and Disability Fund	-2 -2 -10 -3 -16 (**) -2 (**) -10 -7,649 -16 (**) 83		-2 -10 -3 -16 (**) -2 (**) -10 -7,649 -16 (**) 83	-2,202 -79 -39 -2,082 -535 -382 -84 (**) -142 -16,199 -26 -1		-2,202 -79 -39 -2,082 -535 -382 -84 (**) -142 -16,199 -26 -1	-6,878 -2,713 -128 -29 -1,740 -556 -340 -106 (**) -205 -26,358 -28 -2 -75		-6,878 -2,713 -128 -29 -1,740 -556 -340 -106 (** -208 -26,358 -28 -27 -78		
Department of Health and Human Services: Federal Hospital Insurance Trust Fund Federal Supplementary Medical Insurance Trust Fund Department of Homeland Security: Oil Spill Liability Trust Fund Other Department of Labor: Unemployment Trust Fund Department of State: Foreign Service Retirement and Disability Fund Department of Transportation: Airport and Airway Trust Fund Department of Veterans Affairs: National Service Life Insurance Fund United States Government Life Insurance Fund Corps of Engineers Other Defense Civil Programs: Military Retirement Fund Educational Benefits Fund Armed Forces Retirement Home Environmental Protection Agency Office of Personnel Management: Civil Service Retirement and Disability Fund Social Security Administration:	-2 -2 -10 -3 -16 (**) -2 (**) -10 -7,649 -16 (**) 83		-2 -10 -3 -16 (**) -2 (**) -10 -7,649 -16 (**) 83	-2,202 -79 -39 -2,082 -535 -382 -84 (**) -142 -16,199 -26 -1 10 -25,081		-2,202 -79 -39 -2,082 -535 -382 -84 (**) -142 -16,199 -26 -1 10 -25,081	-6,878 -2,713 -128 -29 -1,740 -556 -340 -106 (**) -205 -26,358 -28 -2 -75 -25,521		-6,878 -2,713 -128 -29 -1,740 -556 -340 -106 (** -20,358 -28 -2,-78 -25,5279,497		
Department of Health and Human Services: Federal Hospital Insurance Trust Fund Federal Supplementary Medical Insurance Trust Fund Department of Homeland Security: Oil Spill Liability Trust Fund Other Department of Labor: Unemployment Trust Fund Department of State: Foreign Service Retirement and Disability Fund Department of Transportation: Airport and Airway Trust Fund Department of Veterans Affairs: National Service Life Insurance Fund United States Government Life Insurance Fund Corps of Engineers Other Defense Civil Programs: Military Retirement Fund Educational Benefits Fund Armed Forces Retirement Home Environmental Protection Agency Office of Personnel Management: Civil Service Retirement and Disability Fund Social Security Administration: Federal Old-Age and Survivors Insurance Trust Fund Independent Agencies:	-2 -2 -10 -3 -16 (**) -2 (**) -10 -7,649 -16 (**) 83		-2 -10 -3 -16 (**) -2 (**) -7,649 -16 (**) 83 -5 -22 -11	-2,202 -79 -39 -2,082 -535 -382 -84 (**) -142 -16,199 -26 -1 10 -25,081 -75,933 -2,814		-2,202 -79 -39 -2,082 -535 -382 -84 (**) -142 -16,199 -26 -1 10 -25,081 -75,933 -2,814	-6,878 -2,713 -128 -29 -1,740 -556 -340 -106 (**) -205 -26,358 -28 -2 -75 -25,521 -79,497 -2,902		-6,878 -2,713 -128 -29 -1,740 -556 -340 -106 (** -20,358 -28 -27 -7,59 -25,52 -79,497 -2,902		
Department of Health and Human Services: Federal Hospital Insurance Trust Fund Federal Supplementary Medical Insurance Trust Fund Department of Homeland Security: Oil Spill Liability Trust Fund Other Department of Labor: Unemployment Trust Fund Department of State: Foreign Service Retirement and Disability Fund Department of Transportation: Airport and Airway Trust Fund Department of Veterans Affairs: National Service Life Insurance Fund United States Government Life Insurance Fund Corps of Engineers Other Defense Civil Programs: Military Retirement Fund Educational Benefits Fund Armed Forces Retirement Home Environmental Protection Agency Office of Personnel Management: Civil Service Retirement and Disability Fund Social Security Administration: Federal Old-Age and Survivors Insurance Trust Fund Independent Agencies: Railroad Retirement Board	-2 -2 -10 -3 -16 (**) -2 (**) -10 -7,649 -16 (**) 83 -5		-2 -10 -3 -16 (**) -2 (**) -7,649 -16 (**) 83 -5 -22 -11	-2,202 -79 -39 -2,082 -535 -382 -84 (**) -142 -16,199 -26 -1 10 -25,081 -75,933 -2,814 -99		-2,202 -79 -39 -2,082 -535 -382 -84 (**) -142 -16,199 -26 -1 10 -25,081 -75,933 -2,814 -99	-6,878 -2,713 -128 -29 -1,740 -556 -340 -106 (**) -205 -26,358 -28 -2 -75 -25,521 -79,497 -2,902		-6,878 -2,713 -128 -29 -1,740 -556 -340 -106 (**) -205 -26,358 -28 -2 -75 -25,521 -79,497 -2,902		
Department of Health and Human Services: Federal Hospital Insurance Trust Fund Federal Supplementary Medical Insurance Trust Fund Department of Homeland Security: Oil Spill Liability Trust Fund Other Department of Labor: Unemployment Trust Fund Department of State: Foreign Service Retirement and Disability Fund Department of Transportation: Airport and Airway Trust Fund Department of Veterans Affairs: National Service Life Insurance Fund United States Government Life Insurance Fund Corps of Engineers Other Defense Civil Programs: Military Retirement Fund Educational Benefits Fund Armed Forces Retirement Home Environmental Protection Agency Office of Personnel Management: Civil Service Retirement and Disability Fund Social Security Administration: Federal Old-Age and Survivors Insurance Trust Fund Independent Agencies: Railroad Retirement Board Other	-2 -2 -10 -3 -16 -2 -2 -10 -3 -16 -7,649 -16 -7,649 -16 -11 -16 -12		-2 -10 -3 -16 (**) -2 (**) -7,649 -16 (**) 83 -5 -22 -11 -16 -12	-2,202 -79 -39 -2,082 -535 -382 -84 (**) -142 -16,199 -26 -1 10 -25,081 -75,933 -2,814 -99 -32		-2,202 -79 -39 -2,082 -535 -382 -84 (**) -142 -16,199 -26 -1 10 -25,081 -75,933 -2,814 -99 -32	-6,878 -2,713 -128 -29 -1,740 -556 -340 -106 (***) -205 -26,358 -28 -2 -75 -25,521 -79,497 -2,902 -96 -27		-6,878 -2,713 -128 -29 -1,740 -556 -340 -106 (**) -26,358 -28 -2,75 -25,521 -79,497 -2,902 -96 -27		
Department of Health and Human Services: Federal Hospital Insurance Trust Fund Federal Supplementary Medical Insurance Trust Fund Department of Homeland Security: Oil Spill Liability Trust Fund Other Department of Labor: Unemployment Trust Fund Department of State: Foreign Service Retirement and Disability Fund Department of Transportation: Airport and Airway Trust Fund Department of Veterans Affairs: National Service Life Insurance Fund United States Government Life Insurance Fund Corps of Engineers Other Defense Civil Programs: Military Retirement Fund Educational Benefits Fund Armed Forces Retirement Home Environmental Protection Agency Office of Personnel Management: Civil Service Retirement and Disability Fund Social Security Administration: Federal Old-Age and Survivors Insurance Trust Fund Independent Agencies: Railroad Retirement Board Other	-2 -2 -10 -3 -16 (**) -2 (**) -10 -7,649 -16 (**) 83 -5 -22 -11		-2 -10 -3 -16 (**) -2 (**) -7,649 -16 (***) 83 -5 -22 -11 -16 -12 -50	-2,202 -79 -39 -2,082 -535 -382 -84 (**) -142 -16,199 -26 -1 10 -25,081 -75,933 -2,814 -99 -32 -502		-2,202 -79 -39 -2,082 -535 -382 -84 (**) -142 -16,199 -26 -1 10 -25,081 -75,933 -2,814 -99 -32 -502	-6,878 -2,713 -128 -29 -1,740 -556 -340 -106 (**) -205 -26,358 -28 -2 -75 -25,521 -79,497 -2,902 -96 -27 -1,015		-6,878 -2,713 -128 -2,713 -1,740 -556 -340 -106 (** -26,358 -28 -2 -7 -25,521 -79,497 -2,902 -96 -27 -1,018		
Department of Health and Human Services: Federal Hospital Insurance Trust Fund Federal Supplementary Medical Insurance Trust Fund Department of Homeland Security: Oil Spill Liability Trust Fund Other Department of Labor: Unemployment Trust Fund Department of State: Foreign Service Retirement and Disability Fund Department of Transportation: Airport and Airway Trust Fund Department of Veterans Affairs: National Service Life Insurance Fund United States Government Life Insurance Fund Corps of Engineers Other Defense Civil Programs: Military Retirement Fund Educational Benefits Fund Armed Forces Retirement Home Environmental Protection Agency Office of Personnel Management: Civil Service Retirement and Disability Fund Social Security Administration: Federal Old-Age and Survivors Insurance Trust Fund Independent Agencies: Railroad Retirement Board Other	-2 -2 -10 -3 -16 -2 -2 -10 -3 -16 -7,649 -16 -7,649 -16 -11 -16 -12		-2 -10 -3 -16 (**) -2 (**) -7,649 -16 (**) 83 -5 -22 -11 -16 -12	-2,202 -79 -39 -2,082 -535 -382 -84 (**) -142 -16,199 -26 -1 10 -25,081 -75,933 -2,814 -99 -32		-2,202 -79 -39 -2,082 -535 -382 -84 (**) -142 -16,199 -26 -1 10 -25,081 -75,933 -2,814 -99 -32	-6,878 -2,713 -128 -29 -1,740 -556 -340 -106 (**) -205 -26,358 -28 -2 -75 -25,521 -79,497 -2,902 -96 -27 -1,015 -148,228		-6,878 -2,713 -128 -29 -1,740 -556 -340 -106 (***) -26,358 -28 -2 -75 -25,521 -79,497 -2,902 -96 -27 -1,015 -148,228		

Table 5. Outlays of the U.S. Government, August 2020 and Other Periods - Continued [\$ millions]

This Month **Current Fiscal Year to Date Prior Fiscal Year to Date** Classification Applicable Receipts Applicable Receipts Applicable Receipts Gross Outlays Gross Outlays Outlays Outlays Outlays Outlays **Undistributed Offsetting Receipts: - Continued** Spectrum Auction Proceeds -1,155 -1,155 **Total--Undistributed Offsetting Receipts** -14,741 247 -14,988 -224,311 3,506 -227,817 -233,822 5,750 -239,572 37,140 460,456 **Total Outlays** 423,316 6,512,363 6,054,175 4,597,413 442,090 4,155,323 458,188 **Total On-Budget** 364,739 31,187 333,552 5,568,536 379,909 5,188,627 3,698,997 364,041 3,334,956 **Total Off-Budget** 95,717 5,953 943,827 78,279 865,548 78,049 820,368 89,764 898,417 Total Surplus (+) or Deficit (-) -200,095 -3,007,390 -1,067,156 -1,083,395 **Total On-Budget** -184,593 -3,021,364 -15,502 **Total Off-Budget** +13,974 +16,240

MEMORANDUM

Receipts Offset Against Outlays (In Millions)

	Current Fiscal Year to Date	Comparable Period Prior Fiscal Year
Proprietary Receipts	219,153	218,183
Intrabudgetary Transactions	847,079	717,034
Governmental Receipts	10,891	13,279
Total Receipts Offset Against Outlays	1,077,123	948,497

 $^{1 \ \ \}text{Includes \$757 million for Economic Impact Payments to individuals and families}.$

checks.

Note: Details may not add to totals due to rounding.

² Includes \$274 billion for Economic Impact Payments to individuals and families.

³ Includes FICA and SECA tax credits, non-contributory military service credits, special benefits for the aged and credit for the unnegotiated OASI benefit

^{...} No Transactions

^(**) Less than absolute value of \$500,000

Table 6. Means of Financing the Deficit or Disposition of Surplus by the U.S. Government, August 2020 and Other Periods [\$ millions]

Assets and Liabilities Directly Related to	(-) denote	let Transactions es net reduction o ty or asset accou	nts	С	account Balances urrent Fiscal Year		
Budget Off-Budget Activity	This Month	Fiscal Year		Beginn		Close of	
		This Year	Prior Year	This Year	This Month	This Month	
Liability Accounts:							
Borrowing from the Public:							
Treasury Securities, Issued Under General Financing Authorities:							
Debt Held by the Public	187,639	4,012,946	835,661	16,809,091	20,634,399	20,822,038	
Intragovernmental Holdings	16,244	-3,512	108,747	5,910,309	5,890,554	5,906,797	
Total Treasury Securities Outstanding	203,882	4,009,434	944,408	22,719,402	26,524,953	26,728,836	
Plus Premium on Treasury Securities	882	11,635	5,306	32,781	43,534	44,416	
Less Discount on Treasury Securities	-414	4,173	315	105,621	110,209	109,795	
Total Treasury Securities Net of Premium and Discount	205,178	4,016,896	949,399	22,646,560	26,458,278	26,663,456	
Agency Securities, Issued Under Special Financing Authorities (See Schedule B; for Other Agency Borrowing, See Schedule C)	-193	-726	-1,134	21,455	20,922	20,729	
Total Federal Securities	204,985	4,016,170	948,265	22,668,015	26,479,200	26,684,185	
Deduct:							
Federal Securities Held as Investments of Government Accounts							
(See Schedule D)	16,059	-5,063	110,257	5,893,424	5,872,303	5,888,362	
Less Discount on Federal Securities Held as Investments of							
Government Accounts	-174	-2,231	982	28,201	26,144	25,969	
Net Federal Securities Held as Investments of Government	40.000		400.000		= 0.40.4=0		
Accounts	16,233	-2,831	109,276	5,865,224	5,846,159	5,862,392	
Total Borrowing from the Public	188,752	4,019,001	838,990	16,802,792	20,633,041	20,821,793	
Accrued Interest Payable to the Public	-27,799	-16,408	-5,894	73,285	84,677	56,878	
Allocations of Special Drawing Rights	206	1,964	-950	48,146	49,904	50,110	
Uninvested Balances, Deposit Funds	-1,289	7,874	8,010	26,129	35,292	34,003	
Miscellaneous Liability Accounts (Includes Checks Outstanding Etc.)	-1,529	18,821	1,564	8,483	28,834	27,305	
Total Liability Accounts	158,340	4,031,253	841,720	16,958,835	20,831,747	20,990,088	
Asset Accounts (Deduct)							
Cash and Monetary Assets:							
U.S. Treasury Operating Cash:	57.400	4 000 400	054 004	000 400	4 700 000	4 705 000	
Federal Reserve Account ¹	-57,108	1,323,499	-251,621	382,483	1,763,090	1,705,982	
Balance	-57,108	1,323,499	-251,621	382,483	1,763,090	1,705,982	
Special Drawing Rights:	222	0.470	7.7	40.070	54.000	50.450	
Total Holdings SDR Certificates Issued to Federal Reserve Banks	220	2,173	-757	49,976 -5,200	51,930 -5,200	52,150 -5,200	
Balance	220	2,173	-757	44,776	46,730	46,950	
Reserve Position on the U.S. Quota in the IMF:	220	2,170	101	77,770	40,700	70,000	
U.S. Subscription to International Monetary Fund:							
Direct Quota Payments				111,629	111.629	111,629	
Maintenance of Value Adjustments	485	4,615	-2,234	1,517	5,647	6,132	
Letter of Credit Issued to IMF	-155	8,820	12,055	-91,228	-82,253	-82,408	
Dollar Deposits with the IMF	-4	16	3	-304	-284	-288	
Receivable/Payable (-) for Interim Maintenance of Value							
Adjustments	-355	-4,727	-2,000	1,341	-3,031	-3,386	
Balance	-29	8,724	7,825	22,955	31,708	31,679	
Loans to International Monetary Fund	-51	-826	-2,075	2,759	1,984	1,934	
Other Cash and Monetary Assets	220	59	543	26,541	26,380	26,601	
Total Cash and Monetary Assets	-56,747	1,333,630	-246,086	479,515	1,869,892	1,813,146	
Non-Federal Securities of the National Railroad Retirement Investment Trust	1,019	-392	-958	24,058	22,646	23,666	
Net Activity, Guaranteed Loan Financing (See Schedule E)	-7,309	-494,217	26,377	32,488	-454,420	-461,729	
Net Activity, Direct Loan Financing (See Schedule E)	21,204	184,699	-4,782	1,414,936	1,578,431	1,599,635	
Miscellaneous Asset Accounts	204	1,225	-572	-961	60	263	
Total Asset Accounts	-41,629	1,024,944	-226,021	1,950,036	3,016,610	2,974,981	
Excess of Liabilities (+) or Assets (-)	199,969	3,006,309	1,067,741	15,008,798	17,815,138	18,015,107	
Transactions Not Applied to Current Year's Surplus or Deficit (See	100,000	5,000,003	1,007,741	10,000,130	,010,100	10,010,107	
Schedule A for Details)	126	1,081	-585		955	1,081	
Total Budget and Off-Budget Federal Entities (Financing of Deficit (+) or Disposition of Surplus (-))	200,095	3,007,390	1,067,156	15,008,798	17,816,093	18,016,188	

¹ Major sources of information used to determine Treasury's operating cash balance include Federal Reserve Banks, Treasury Regional Finance Centers, Internal Revenue Service Centers, various electronic systems, and information on the Public Debt. Information is presented on a modified cash basis. Deposits are

reflected as received and withdrawals are reflected as processed.

Note: Details may not add to totals due to rounding.

^{...} No Transactions

Table 6. Schedule A-Analysis of Change in Excess of Liabilities of the U.S. Government, August 2020 and Other Periods [\$ millions]

	i i		
Classification	This Month	Fiscal Yea	r to Date
Olassinication	THIS WOULD	This Year	Prior Year
Excess of Liabilities Beginning of Period:			
Based on Composition of Unified Budget in Preceding Period	17,815,138	15,008,728	14,164,924
Adjustments During Current Fiscal Year for Changes in Composition of Unified Budget:			
Revisions by Federal Agencies to the Prior Budget Results			-140,646
Excess of Liabilities Beginning of Period (Current Basis)	17,815,138	15,008,798	14,024,278
Budget Surplus (-) or Deficit:			
Based on Composition of Unified Budget in Prior Fiscal Year	200,095	3,007,390	1,067,156
Total Surplus (-) or Deficit (Table 2)	200,095	3,007,390	1,067,156
Total-On-Budget (Table 2)	184,593	3,021,364	1,083,395
Total-Off-Budget (Table 2)	15,502	-13,974	-16,240
Transactions Not Applied to Current Year's Surplus or Deficit:			
Premium/Discount on Buyback of U.S. Treasury Securities	(**)	(**)	-2
Other	-126	-1,081	587
Total-Transactions Not Applied to Current Year's Surplus or Deficit	-126	-1,081	585
Excess of Liabilities Close of Period	18,015,107	18,015,107	15,092,018

Note: Details may not add to totals due to rounding.

(**) Less than absolute value of \$500,000

Table 6. Schedule B-Securities Issued by Federal Agencies Under Special Financing Authorities, August 2020 and Other Periods [\$ millions]

Classification	(-) de	Net Transactions enotes net reducti liability accounts	on of		Account Balances Current Fiscal Yea	
Ciassification	This Month	Fiscal Ye	ar to Date	Begin	ning of	Close of
	i ilis iviolitii	This Year	Prior Year	This Year	This Month	This Month

Agency Securities, Issued Under Special Financing Authorities:

Obligations Guaranteed by the United States, Issued By:						
Department of Housing and Urban Development:						
Federal Housing Administration				19	19	19
Obligations Not Guaranteed by the United States, Issued By:						
Legislative Branch:						
Architect of the Capitol	-8	-12	-11	69	65	57
Independent Agencies:						
Federal Communications Commission				(**)	(**)	(**
National Archives and Records Administration			-27	(**)	(**)	(**)
Tennessee Valley Authority	-185	-714	-1,095	21,367	20,838	20,653
Total Agency Securities	-193	-726	-1,134	21,455	20,922	20,729

Note: Details may not add to totals due to rounding.

(**) Less than absolute value of \$500,000

^{...} No Transactions

^{...} No Transactions

Table 6. Schedule C (Memorandum)-Federal Agency Borrowing Financed Through the Issue of Treasury Securities, August 2020 and Other Periods

	[\$ millio		Г		annumt Delever	
Classification		Transactions		С	ccount Balances urrent Fiscal Year	,
Classification	This Month	Fiscal Yea This Year	r to Date Prior Year	Beginn This Year	ing of This Month	Close of This Month
Borrowing from the US Treasury:						
Department of Agriculture:						
Farm Service Agency:						
Commodity Credit Corporation	1,853	-11,102	12,522	24,862	11,907	13,760
Agricultural Credit Insurance Fund	795	1,634	272	13,084	13,923	14,718
Farm Storage Facility Loans	63	135	16	1,067	1,139	1,202
Apple Loans Fund				(**)	(**)	(**
Emergency Boll Weevil Loan Fund		-1	-1	4	3	3
Rural Housing Service:						
Rural Housing Insurance	95	-291	890	18,783	18,396	18,492
Rural Community Facility Loans Fund	336	528	1,627	10,368	10,559	10,895
Multifamily Housing Revitalization Loan Account	66	95	40	454	483	549
Rural Business - Cooperative Service:						
Rural Business and Industry Loans	16	-42	15	88	30	46
Rural Development Loan Fund	10	-5	18	304	290	299
Rural Economic Development Loan Fund	12	-4	25	221	205	217
Renewable Energy Guaranteed Loan Account	1	(**)	(**)	1	(**)	1
Rural Microenterprise Investment Loans	1	1	5	44	43	44
Biorefinery Assistance Loan Account	5	3	-13	2		5
Rural Utilities Service:	110		0.40	10.070	10.100	10.00
Rural Water and Waste Disposal Fund	412	633	649	13,270	13,492	13,904
Rural Electrification and Telecommunications Fund	145	-214	957	6,865	6,506	6,651
Rural Telephone Bank	(**)	-29	(**)	118	90	90
Distance Learning and Telemedicine Program	25	-162	2	788	601	626
Foreign Agricultural Service	-68	-68	-22	432	432	363
Department of Commerce:						
National Oceanic and Atmospheric Administration:	4	36	29	395	428	420
Fisheries Finance Department of Defence Military Programs:	4	30	29	395	420	432
Department of DefenseMilitary Programs:	25	-28	50	1,714	1,661	1,686
Family Housing Improvement Loans Department of Education:	25	-20	50	1,7 14	1,001	1,000
College Housing and Academic Facilities Loans		(**)	(**)	16	17	17
Historically Black College and University Capital Financing		()	()	10	17	17
Fund		48			48	48
Federal Direct Student Loans		36,763	85,346	1,211,865	1.248.628	1,248,628
Teach Grant Loans		72	60	651	723	723
Temporary Student Loan Purchase Authority		-3,567	-2,646	39,713	36.146	36,146
Federal Family Education Loans	-14	6,673	-392	35,265	41,953	41,938
Department of Energy:		5,5:5			,	,
Bonneville Power Administration Fund	45	607	-80	5,280	5,842	5,887
Western Area Power Administration - Recovery Act			-21	76	76	76
Advanced Technology Vehicles Manufacturing Loans		71			71	71
Title 17 Innovative Technology Loans		26	163	748	775	775
Department of Health and Human Services:						
Consumer Operated and Oriented Plan				149	149	149
Consumer Operated and Oriented Plan Program Contingency Fund				58	58	58
Department of Homeland Security:						
National Flood Insurance Fund				20,525	20,525	20,525
Disaster Assistance Loan Fund	(**)	5	65	71	76	76
Department of Housing and Urban Development:						
Public and Indian Housing Programs:						
Low-Rent Public Housing - Loans and Other Expenses			-104	12	12	12
Native Hawaiian Housing Loans	-1	(**)	(**)	2	3	1
Housing Programs:						
Emergency Homeowners' Relief Fund			(**)			
Federal Housing Administration		14,336	8,625	30,386	44,722	44,722
Home Ownership Preservation Equity Fund		6			6	6
Green Retrofit Program for Multifamily Housing-Recovery Act			-1	10	10	10
Department of the Interior:						
Bureau of Indian Affairs and Bureau of Indian Education	-3	-3	-14	5	5	2
Bureau of Reclamation Loan Fund				29	29	29

Table 6. Schedule C (Memorandum)-Federal Agency Borrowing Financed Through the Issue of Treasury Securities, August 2020 and Other Periods - Continued

	[\$ millio	onsj				
		Transactions			ccount Balances urrent Fiscal Year	
Classification	Th:- 88	Fiscal Yea	r to Date	Beginni		Close of
	This Month	This Year	Prior Year	This Year	This Month	This Month
Borrowing from the US Treasury: - Continued						
Assistance to American Samoa Loan Fund		(**)	(**)	8	8	8
Department of Labor:		()	()			
Black Lung Disability Trust Fund		110		4,419	4,529	4,529
Department of State:						
Repatriation Loans		3	2	3	7	
Department of Transportation:						
Federal Highway Administration:						
Transportation Infrastructure Finance and Innovation Fund	113	2,346	1,870	19,445	21,678	21,79
Federal Railroad Administration:						
Railroad Rehabilitation and Improvement Loan Fund Other		288	724	1,187	1,474	1,47 (*'
Minority Business Resource Center Fund		(**)			(**)	(**
Maritime Administration:						
Maritime Guaranteed Loan (Title XI) Fund	-1	-2	3	125	123	12
Department of the Treasury:						
Departmental Offices:						
Community Development Financial Institutions Fund	-4	3	6	96	104	9:
Temporary Credit and Liquidity Program	-1,325	-1,352	-320	3,709	3,682	2,35
Troubled Asset Relief Program	-10	-12	-25	35	32	2
Small Business Lending Financing Fund	-2	-106	-49	153	49	4
ESF - Economic Stabilization Program		84,730	2.115	60.754	84,730	84,73
Federal Financing Bank Revolving Fund	-130	8,428	2,115	63,751	72,308	72,17
Department of Veterans Affairs:		50	104	492	542	EA
Veterans Housing Benefit Program Fund Native American Veteran Housing Fund	5	8	5	73	76	54.
Vocational Rehabilitation Loan Fund		2	2	1	2	0
Corps of Engineers:		2	2		2	
Washington Aqueduct		(**)	(**)	(**)	(**)	(**
Environmental Protection Agency:		()	()	()	()	(
Water Infrastructure Finance and Innovation Loan Program	2	220	(**)	(**)	217	22
International Assistance Programs:			, ,	. ,		
International Security Assistance:						
Foreign Military Loan Program	-1,310	-1,310		3,066	3,066	1,75
Military Debt Reduction		-48		48		
Agency for International Development:						
International Debt Reduction			-36			
Development Credit Authority Loan Fund		-8	6	8		
Overseas Private Investment Corporation		-3,829	172	3,829		
United States International Development Finance Corporation	-705	4,561			5,266	4,56
Small Business Administration:						
Business Loan Fund	34	221	73	2,220	2,407	2,44
Disaster Loan Fund		206,118	1,353	9,590	215,708	215,70
Independent Agencies:	-1,558	-1,558	-3,266	16,946	16,946	15,38
Export-Import Bank of the United States						
Presidio Trust Railroad Retirement Board:				38	38	3
Social Security Equivalent Benefit Account	413	-31	-192	3,934	3,490	3,90
Smithsonian Institution:	413	-51	-132	3,334	3,430	3,30
John F. Kennedy Center Parking Facilities				20	20	2
Other:				20	2.5	
Borrowing from the US Treasury - Other		(**)			(**)	(**
Total Borrowing from the US Treasury	-656	344,987	110,629	1,570,919	1,916,562	1,915,90
Borrowing from the Federal Financing Bank:			,	. , .		, , , , , ,
Department of Agriculture:						
Rural Utilities Service:						
Rural Electrification and Telecommunications Fund	-598	1,260	7	46,289	48,147	47,54
Department of Education:		1,230	,	.0,200	.0,117	-17,54
Historically Black College and University Capital Financing						
Fund	5	25	28	1,479	1,499	1,50
Department of Energy:				.,	.,	
Advanced Technology Vehicles Manufacturing Loans		-443	-443	1,618	1,175	1,17

Table 6. Schedule C (Memorandum)-Federal Agency Borrowing Financed Through the Issue of Treasury Securities, August 2020 and Other Periods - Continued

		Transactions			ccount Balances urrent Fiscal Yea	
Classification		Fiscal Yea	r to Date	Beginn	ing of	Close of
	This Month	This Year	Prior Year	This Year	This Month	This Month
Borrowing from the Federal Financing Bank: - Continued						
Title 17 Innovative Technology Loans	-50	1,621	1,740	12,804	14,475	14,425
Department of Health and Human Services:		,	,			,
Health Maintenance Organization Loan and Loan Guarantee Fund				(**)	(**)	(**)
Department of Housing and Urban Development:						
Housing Programs:						
Federal Housing Administration	18	368	306	1,969	2,319	2,337
Department of Transportation:						
Maritime Administration:						
Maritime Guaranteed Loan (Title XI) FFB Financing Account		326			326	326
Department of the Treasury:						
Departmental Offices:						
Community Development Financial Institutions Fund	60	145	327	1,017	1,102	1,162
Department of Veterans Affairs:						
Guaranteed Transitional Housing Loans for Homeless Veterans		(**)	(**)	4	4	4
Independent Agencies:						
Postal Service		3,400	-2,200	11,000	14,400	14,400
Total Borrowing from the Federal Financing Bank	-566	6,701	-235	76,180	83,448	82,881

Note: Details may not add to totals due to rounding.

Note: This table includes lending by the Federal Financing Bank accomplished by the purchase of agency financial assets, by the acquisition of agency debt securities, and by direct loans on behalf of an agency. The Federal Financing Bank borrows from Treasury and issues its own securities and in turn may loan

these funds to agencies in lieu of agencies borrowing directly through Treasury or issuing their own securities.

^{...} No Transactions

^(**) Less than absolute value of \$500,000

Table 6. Schedule D-Investments of Federal Government Accounts in Federal Securities, August 2020 and Other Periods [\$ millions]

	[\$ milli	ionsj				
Classification	s (-)		ies Held as Invest urrent Fiscal Year			
Gadomoanon	This Month	Fiscal Ye This Year	ar to Date Prior Year	Beginn This Year	ing of This Month	Close of This Month
Federal Funds:		Till3 Teui	THOI Teal	Tins Tear	THIS MICHAEL	THIS MOTHER
Department of Agriculture	-16	(**)	5	226	242	226
Department of Commerce		2	2		2	220
Department of DefenseMilitary Programs:	******			******		-
Defense Cooperation Account		(**)	(**)	8	8	3
Department of Energy	166	452	-140	55,848	56,134	56,300
Department of Health and Human Services		11,006	10,236		11,006	11,006
Department of Homeland Security	3	217	555	1,525	1,739	1,743
Department of Housing and Urban Development:						
Housing Programs:						
Federal Housing Administration Fund	428	16,712	22,872	50,601	66,885	67,313
Government National Mortgage Association:						
Guarantees of Mortgage-Backed Securities	1	-7,760	-104	15,784	8,023	8,024
Department of the Interior	253	416	161	9,921	10,085	10,338
Department of Justice	(**)	149	-123	1,040	1,188	1,189
Department of Labor	501	6,824	4,104	37,020	43,343	43,844
Department of State:						
Foreign Service Retirement and Disability Fund	1	9	7	23	31	32
Other		-3	(**)	15	12	12
Department of Transportation	-93	-92	41	2,343	2,344	2,251
Department of the Treasury	-30	-11,462	674	23,842	12,409	12,379
Department of Veterans Affairs:						
Veterans Reopened Insurance Fund	-1	-16	-16	84	69	68
Servicemen'S Group Life Insurance Fund	300	910	300	301	911	1,211
Other Defense Civil Programs:						
Uniformed Services Retiree Health Care Fund	1,342	14,137	14,305	254,176	266,972	268,314
Office of Personnel Management:		2 115			40 =00	10.10
Postal Service Contributions	-328	-2,415	-2,220	44,611	42,523	42,196
Independent Agencies:						
Federal Deposit Insurance Corporation:	477	0.707	0.044	404.045	407.005	407.740
Deposit Insurance Fund	477	3,727	6,614	104,015	107,265	107,742
FSLIC Resolution Fund	(**) -19	9 47	18 31	872 71	881 137	881 118
Federal Housing Finance Agency National Credit Union Administration	-19		415			
Postal Service	552	1,934		15,736	17,643	17,670
		5,737	-1,501 (**)	9,341	14,526	15,078
Tennessee Valley Authority Other		-23	()	23		
Treasury Securities	-35	5,666	-2,485	11,501	17,202	17,168
Other	-35	-4,570	-653	8,581	4,046	4,011
Total Treasury Securities	3,494	41,612	53,099	647,510	685,629	689,123
•						
Total Federal Funds	3,494	41,612	53,099	647,510	685,629	689,123
Trust Funds:						
Legislative Branch:	440					
Library of Congress	(**)	1	4	23		25
United States Tax Court	(**)	(**)	(**)	13		13
Other	(**)	2	-1	29	31	31
Judicial Branch:	/**\	1.10	00	4.004	4 450	4 450
Judicial Retirement Funds	(**)	149	98	1,304	1,453	1,453
Department of Agriculture			(**)	6		7.05
Department of Commerce	1,795	93	1,301	7,561	5,859	7,654
Department of DefenseMilitary Programs:	1	4	0	90	00	0.0
Voluntary Separation Incentive Fund	-4 -9	-4	-9	1 725	90	1 603
Other Department of Health and Human Services:	-9	-52	378	1,735	1,692	1,683
Federal Supplementary Medical Insurance Trust Fund	23,860	-11,581	-10,971	104,716	69,275	93,135
Other	6,883	-65,341	-17,264	202,509		137,168
Department of Homeland Security	108	456	338	8,853	9,202	9,309
Department of Homerand Security Department of the Interior	5	71	-11	36		107
Department of the interior			-11	30	103	107
Unemployment Trust Fund	-6,893	-31,719	13,564	84,361	59,535	52,642
Other	20	-8	-10	64	36	52,042
Department of State:	20		.0	31	30	
Foreign Service Retirement and Disability Fund	-51	420	185	19,318	19,789	19,738
· · · · · · · · · · · · · · · · · · ·				-,	-,	-,

Table 6. Schedule D-Investments of Federal Government Accounts in Federal Securities, August 2020 and Other Periods - Continued [\$ millions]

		es Held as Invest urrent Fiscal Yea				
Classification		Fiscal Yea	ar to Date	Beginn		
	This Month	This Year	Prior Year	This Year	This Month	Close of This Month
Trust Funds: - Continued	1		'	·	'	
Other	(**)	(**)	-2	46	47	47
Department of Transportation:						
Airport and Airway Trust Fund	-873	-5,747	1,256	15,018	10,144	9,271
Highway Trust Fund	-919	-14,550	-10,043	28,192	14,562	13,643
Department of the Treasury	-114	-272	-78	3,578	3,420	3,307
Department of Veterans Affairs:						
General Post Fund, National Homes	8	3	29	119	114	122
National Service Life Insurance	-42	-457	-503	2,456	2,041	1,999
United States Government Life Insurance Fund	(**)	(**)	(**)	2	2	2
Veterans Special Life Insurance Fund	-12	-113	-109	1,357	1,257	1,244
Corps of Engineers	-101	71	1,830	9,454	9,626	9,526
Other Defense Civil Programs:						
Military Retirement Fund	9,408	88,611	81,294	827,414	906,617	916,025
Other	5	-50	32	1,158	1,103	1,108
Environmental Protection Agency	-204	-91	525	6,024	6,137	5,933
National Aeronautics and Space Administration	1	-1	-1	16	15	15
Office of Personnel Management:						
Civil Service Retirement and Disability Fund						
Treasury Securities	-4,192	-19,470	-22,528	939,703	924,425	920,233
Employees Life Insurance Fund	512	928	1,526	48,199	48,614	49,126
Employees and Retired Employees Health Benefits Fund	34	972	633	27,802	28,740	28,774
Social Security Administration:						
Federal Old-Age and Survivors Insurance Trust Fund	-14,979	12,205	11,414	2,804,396	2,831,581	2,816,601
Federal Disability Insurance Trust Fund	-1,044	-35	4,110	96,520	97,529	96,485
Independent Agencies:						
Harry S Truman Scholarship Foundation	-3	-17	-1	51	37	34
Japan-United States Friendship Commission	-3	-3	-1	35	35	33
Railroad Retirement Board						
Treasury Securities	-387	-876	104	2,606	2,117	1,729
Agency Securities		1			1	1
Other						
Treasury Securities	-242	-274	70	1,149	1,117	875
Total Treasury Securities	12,565	-46,676	57,159	5,245,914	5,186,673	5,199,238
Total Agency Securities		1			1	1
Total Trust Funds	12,565	-46,675	57,159	5,245,914	5,186,674	5,199,239
Grand Total	16,059	-5,063	110,257	5,893,424	5,872,303	5,888,362
		2,230	,	-,, .2-	-,,	-,000,001

Note: Details may not add to totals due to rounding.

Note: Investments are in Treasury securities unless otherwise noted.

^{...} No Transactions

^(**) Less than absolute value of \$500,000

Table 6. Schedule E-Net Activity, Guaranteed and Direct Loan Financing, August 2020 and Other Periods
[\$ millions]

Classification

Net Transactions (-) denotes net reduction of

asset accounts

Account Balances Current Fiscal Year

Classification						
	This Month	Fiscal Yea		Beginn		Close of This Month
		This Year	Prior Year	This Year	This Month	This Month
Guaranteed Loan Financing Activity:						
Department of Agriculture: Farm Service Agency:						
Commodity Credit Corporation Export Fund	2	-34	-25	183	147	149
Agricultural Credit Insurance Fund	13	-54	-23	-207	-217	-203
Natural Resources Conservation Service:	13	4	-2	-207	-217	-200
Agricultural Resource Conservation Demonstration Program				(**)	(**)	(**
Rural Housing Service:				()	()	
Rural Community Facility Loans	(**)	1	1	-42	-41	-41
Rural Housing Insurance Fund	-36	-77	53	851	810	
Rural Business - Cooperative Service:	00		00	00.	0.0	
Rural Business and Industry Loans	(**)	15	16	-157	-141	-142
Renewable Energy Guaranteed Loan Account	(**)	-4	-10	-50	-54	
Biorefinery Assistance Loan Account		-1	-4	-47	-49	
Rural Utilities Service:						
Rural Water and Waste Disposal Fund	(**)	(**)	(**)	-25	-25	-25
Department of Commerce:	()	()	()			
General Administration:						
Emergency Oil, Gas, and Steel Account				5	5	5
Department of DefenseMilitary Programs	9	9	11	-60	-60	-51
Department of Education:						
Office of Student Financial Assistance:						
Federal Family Education Loans	-319	-2,765	594	23,825	21,379	21,060
Department of Energy:						
Title 17 Innovative Technology Loans		-53	16	-126	-179	-179
Department of Health and Human Services:						
Health Resources and Services Administration:						
Health Center Loans		(**)		-1	-1	-1
Health Education Assitance Loans				-70	-70	-70
Department of Housing and Urban Development:						
Public and Indian Housing Programs:						
Indian Housing Loans	-3	17	58	-135	-115	-118
Native Hawaiian Housing Loans	(**)	-2	-5	-1	-3	-3
Community Planning and Development:						
Community Development Loans	(**)	9	-1	-14	-5	-5
Housing Programs:						
FHA-Mutual Mortgage Insurance Loans	-23	11,729	22,258	19,700	31,451	31,428
FHA-General and Special Risk Fund	104	4,527	2,083	-2,389	2,034	2,138
Home Ownership Preservation Entity Fund	(**)	18	(**)	-17	1	1
Government National Mortgage Association:						
Guarantees of Mortgage-Backed Securities	-153	-2,073	-1,636	6,253	4,332	4,180
Department of the Interior:						
Bureau of Indian Affairs and Bureau of Indian Education	-34	-40	-24	-46	-52	-86
Department of Transportation:						
Office of the Secretary:						
Minority Business Resource Center Fund		(**)		(**)	(**)	(**)
Federal Highway Administration:						
Transportation Infrastructure Finance and Innovation Fund				(**)	(**)	(**
Maritime Administration:						
Maritime Guaranteed Loan (Title XI) Fund	(**)	-20	-48	-51	-70	-70
Department of the Treasury:						
Departmental Offices:				44.43		44.41
Air Transportation Stabilization Fund				(**)	(**)	(**)
Troubled Assets Insurance Financing Fund				(**)	(**)	(**
Troubled Asset Relief Program		1	1	-2	-1	-1
Department of Veterans Affairs:						
Veterans Benefits Administration:						
Veterans Housing Benefit Program Fund International Assistance Programs:	-151	1,398	2,163	-9,169	-7,620	-7,771

Table 6. Schedule E-Net Activity, Guaranteed and Direct Loan Financing, August 2020 and Other Periods - Continued [\$ millions]

Classification		Net Transactions notes net reductio asset accounts	n of		Account Balances urrent Fiscal Year	
		Fiscal Yea	r to Date	Begini	ning of	Close of
	This Month	This Year	Prior Year	This Year	This Month	This Month
Guaranteed Loan Financing Activity: - Continued				1.000	4.000	4.000
Ukraine Export Credit Insurance Fund				-1,098	-1,098	-1,098
Loan Guarantees to Israel				-1,178	-1,178	-1,178
Urban and Environmental Credit Guaranteed Loans Microenterprise and Small Enterprise Development		2	3	-39 (**)	-38 (**)	-38 (**)
Development Credit Authority Loan Fund			-8	-101	-99	-99
Tunisia Loan Fund	(**)		-0	-1,325	-1,325	-1,325
Overseas Private Investment Corporation		23	-3	255	278	
United States International Development Finance Corporation	-21	4			24	
Microenterprise and Small Enterprise Development	(**)	(**)				(**)
Urban and Environmental Credit	5	7			2	
Small Business Administration:	•	•	••••		_	
Business Loan Fund	-6,707	-507,185	593	-1,662	-502,140	-508,847
Independent Agencies:	-, -	,		,	, .	,-
Export-Import Bank of the United States	3	184	296	-568	-387	-384
Net Activity, Guaranteed Loan Financing	-7,313	-494,305	26,377	32,488	-454,504	-461,817
Direct Loan Financing Activity:			· ·			· ·
Department of Agriculture:						
Farm Service Agency:						
Agricultural Credit Insurance Fund	153	1,011	481	11,550	12,408	12,561
Farm Storage Facility Loans	(**)	21	16	819	841	841
Apple Loans Fund				(**)	(**)	(**)
Emergency Boll Weevil Loan Fund		-2	-1	3	2	
Rural Housing Service:						
Rural Community Facility Loans Fund	119	334	884	9,512	9,728	9,846
Rural Housing Insurance Fund	-36	-472	-503	15,735	15,298	15,262
Multifamily Housing Revitalization Loan Account	1	34	21	416	449	450
Rural Business - Cooperative Service:						
Rural Business and Industry Loan Fund	(**)	(**)	-7	(**)	-1	-1
Rural Development Loan Fund	-2	-18	-14	280	265	263
Rural Economic Development Loan Fund	-1	-9	7	185	177	176
Rural Microenterprise Investment Loans	(**)	1	(**)	40	40	41
Rural Utilities Service:						
Rural Water and Waste Disposal Loans	-1	-272	-57	11,857	11,586	11,585
Rural Electrification and Telecommunications Fund	-762	1,462	-1,009	48,284	50,508	49,745
Rural Telephone Bank	-2	-16	-20	92	78	76
Distance Learning and Telemedicine Program	-5	-64	-82	560	501	496
Rural Development Insurance Fund				1,065	1,065	1,065
Foreign Agricultural Service:						
P.L. 480 Direct Loan Fund	-3	-88	-45	407	322	319
International Debt Reduction		-4	-7	-62	-66	-66
Department of Commerce:						
National Oceanic and Atmospheric Administration:						
Fisheries Finance	-10	-18	-25	395	387	377
Department of DefenseMilitary Programs	18	-110	-29	1,714	1,586	1,604
Department of Education:						
Office of Postsecondary Education:						
College Housing and Academic Facilities Loans	(**)	(**)	(**)	3	3	3
Historically Black College and University Capital Financing						
Fund	-33	28	22	1,320	1,381	1,348
Office of Student Financial Assistance:						
Federal Direct Student Loans	8,905	-31,105	4,639	1,177,207	1,137,197	1,146,102
Teach Grant Loans	3	52	5	616	665	668
Temporary Student Loan Purchase Authority	-188	-9,263	-9,837	58,858	49,784	49,596
Department of Energy:						
Advanced Technology Vehicles Manufacturing Loans		-335	-421	1,548	1,213	
Title 17 Innovative Technology Loans	-50	1,662	1,999	12,737	14,449	14,398
Department of Health and Human Services:						
Consumer Operated and Oriented Plan	(**)	-9	-8	126	117	117
Consumer Operated and Oriented Plan Program Contingency Fund Department of Homeland Security:	(**)	(**)	-1	55	55	55

Table 6. Schedule E-Net Activity, Guaranteed and Direct Loan Financing, August 2020 and Other Periods - Continued [\$ millions]

Classification		Net Transactions enotes net reduction asset accounts	on of		ccount Balances urrent Fiscal Yea	
		Fiscal Yea	ar to Date	Beginn	ing of	Close of
	This Month	This Year	Prior Year	This Year	This Month	This Month
Direct Loan Financing Activity: - Continued Disaster Assistance Loan Fund	-1	-4	59	34	30	3
Department of Housing and Urban Development:						
Housing Programs:						
Emergency Homeowners' Relief Fund	(**)	-1	-1	-1	-1	-
FHA-Mutual Mortgage Insurance Loans				(**)	(**)	(**
FHA-General and Special Risk Fund Green Retrofit Program for Multifamily Housing Fund	19 (**)	286	301 -2	2,077	2,343 8	2,36
Department of the Interior:	()	1	-2	0	0	
Bureau of Reclamation		-3	-3	30	27	2
Bureau of Indian Affairs and Bureau of Indian Education	-1	-1	-1	2	2	
Assistance to American Samoa Loan Fund		-1	-1	8	7	
Department of State:		•	•	-		
Administration of Foreign Affairs:						
Repatriation Loans	1	(**)	(**)	1	1	
Department of Transportation:		. ,				
Federal Highway Administration:						
Transportation Infrastructure Finance and Innovation Fund	-2,769	-6,031	1,171	19,332	16,070	13,30
Tiger Tifia Loan Fund	-3	-2	7	58	59	5
Federal Railroad Administration:						
Railroad Rehabilitation and Improvement Loan Fund	(**)	201	627	1,070	1,272	1,27
Maritime Administration:						
Maritime Guaranteed Loan (Title XI) FFB Financing Account		312			312	31
Department of the Treasury:						
Departmental Offices:	00	450	222	4.440	4 400	4.00
Community Development Financial Institutions Fund	60	150	333	1,110	1,199	1,26
GSE Mortgage-Backed Securities Purchase Program Temporary Credit and Liquidity Program	-238	-1,458	-450	4,613 3,644	4,613 2,424	4,61 2,18
Troubled Asset Relief Program	-230	-1,436	-430	-43	2,424	2,10
Small Business Lending Program	-5	-9	-39	53	44	4
ESF - Economic Stabilization Program	(**)	84,730			84,730	84,73
Bureau of the Fiscal Service				(**)	(**)	(**
Department of Veterans Affairs:				()	()	(
Veterans Benefits Administration:						
Veterans Housing Benefit Program Fund	-3	9	-2	389	400	39
Native American Veteran Housing Fund	(**)	-1	(**)	68	67	6
Transitional Housing Loans	(**)	(**)	(**)	(**)	(**)	(*:
Vocational Rehabilitation Loan Fund	(**)	(**)	(**)	(**)	(**)	(*
Environmental Protection Agency:						
Water Infrastructure Finance and Innovation Loan Program	2	219	(**)	(**)	217	21
International Assistance Programs:						
International Security Assistance:		= 40		0.100		
Foreign Military Loan Program	96	-748	233	2,432	1,588	1,68
Military Debt Reduction		-36		36	(**)	(**
Agency for International Development: International Debt Reduction		-26	-55	-146	-172	17
	•••••	42				-17 2,90
Overseas Private Investment Corporation International Monetary Programs			214	2,860 -278	2,902 -278	2,90 -27
United States International Development Finance Corporation	5	642		-270	637	64
International Debt Reduction		(**)			(**)	(*)
Small Business Administration:		()			()	(
Business Loan Fund	8	18	-1	172	183	19
Disaster Loan Fund	14,848	145,247	274	8,252	138,652	153,50
Independent Agencies:						
Export-Import Bank of the United States	-29	-2,822	-3,411	13,831	11,038	11,00
Federal Communications Commission:						
Spectrum Auction Loan Fund			(**)	(**)	(**)	(*
Net Activity, Direct Loan Financing	20,099	183,594	-4,782	1,414,936	1,578,431	1,598,53

Note: Federal credit programs provide benefits to the public in the form of direct loans and loan guarantees. This table reflects cash transactions and balances of the nonbudgetary financing fund accounts that result from the disbursement of loans, collection of fees, repayment of principal, sale of collateral, interest, and subsidy received from the credit program accounts at

net present value in accordance with the Credit Reform Act of 1990. Unreimbursed costs such as administrative expenses and subsidy payments are reported on a cash basis and included within each program's budgetary totals in Table 5.

^{...} No Transactions

^(**) Less than absolute value of \$500,000

Table 7. Receipts and Outlays of the U.S. Government by Month, Fiscal Year 2020

				[\$	millions]									
Classification	Oct.	Nov.	Dec.	Jan.	Feb.	March	April	May	June	July	Aug.	Sept.	Fiscal Year to Date	Com- parable Period Prior F.Y.
Receipts:														
Individual Income Taxes	126,389	105,764	152,706	216,660	69,626	98,316	75,257	47,760	92,116	373,106	89,485		1,447,184	1,534,88
Corporation Income Taxes	6,571	532	58,311	10,492	-2,041	10,390	3,940	-1,795	5,707	67,991	2,088		162,185	169,92
Social Insurance and Retirement Receipts:														
Employment and General Retirement	86,671			117,604		107,165		,	124,009	94,360	96,438		1,149,050	
Unemployment Insurance	2,757	2,596	248	3,019	2,279		9,063	11,720	1,780	3,740	3,524		41,023	,
Other Retirement Excise Taxes	389	486	449	422	400		402	505	471	436	414		4,778	4,37
Estate and Gift Taxes	6,037 1,691	7,513 1,239	7,017 1,698	6,308 2,361	6,685 1,584		353 13	2,701 736	3,678 630	6,226 2,871	7,652 1,436		60,584 15,475	86,92 15,47
Customs Duties	7,757	6,940	6,449	6,918	6,286		4,114	3,833	4,480	5,013	,		62,501	63,95
Miscellaneous Receipts	7,757	6,461	6,529	8,506	5,892		18,739	8,871	7,958	9,752			104,006	77,54
TotalReceipts This Year		225,185											3,046,786	77,0
(On-Budget)		155,648	-		•	•				491,021	•		2,167,263	
· ·														
(Off-Budget)	64,426		76,135		75,815			77,433			, -		879,522	
TotalReceipts Prior Year	252,692	205,961	312,584	339,980	167,265	228,811	535,545	232,064	333,952	251,348	227,965			3,088,16
(On-Budget)	190,915	139,336	242,999	253,837	95,390	149,414	439,736	158,229	241,695	182,519	157,490			2,251,56
(Off-Budget)	61,777	66,625	69,585	86,143	71,875	79,397	95,809	73,835	92,257	68,829	70,475			836,60
Outlays:	-		 :			<u></u>		:						
Legislative Branch	504	303	586	460	385	455	384	443	521	451	387		4,881	4,50
Judicial Branch	713	776	677	689	631	701	668	776	685	682	603		7,601	7,30
Department of Agriculture:														
Commodity Credit Corporation	5,774	6,662	3,145	845	3,172	-75	-667	-290	-371	-630	-499		17,066	18,08
Foreign Agricultural Service	297	147	154	170	221	125	111	269	124	63	324		2,006	1,59
Other	13,022	,	11,763	,	10,079		10,860	12,532	,	17,765			148,201	117,55
Department of Commerce	963	2,359	1,291	1,012	993	1,200	1,478	1,202	1,310	1,108	1,467		14,383	10,60
Department of DefenseMilitary Programs:														
Military Personnel	28,921	14,024	12,271	11,838	12,061	7,429	11,872	11,961	12,164		8,301		148,217	148,05
Operation and Maintenance	21,805	21,315	23,294	23,443	21,683	25,018	23,262	23,204	23,543	22,790	22,470		251,826	246,70
International Reconstruction and Other														
Assistance					2		-3				(**)		(**)	
Procurement	8,404	,	13,029	8,838	10,928		11,077	13,079	10,212				125,538	
Research, Development, Test, and Evaluation	7,690		9,703	5,952	6,659		7,957	8,659	8,772		7,188		90,366	
Military Construction Family Housing	862 84		668 97	521 79	611 97		876 119	601 151	877 107	816 120	1,010 140		8,288 1,148	7,05 1,05
Revolving and Management Funds	258		981	-92	551	-317	394	921	-857	334			3,187	4,73
Other	209	556	-1,000	-224	30		-273	-122	184	-482	251		-1,074	-1,32
Total Department of DefenseMilitary Programs	68,233		59.042		52,622		55,280	58,453			48,705		627,497	601,14
Department of Education	8,094	4,772	4,785	9,839	9,295		5,806	8,862		5,880			151,739	98,19
Department of Education Department of Energy	3,109		2,226	2,830	2,348		2,662	2,690	2,555	2,613			29,000	25,92
Department of Health and Human Services:	0,100	2,000	2,220	2,000	2,010	2,070	2,002	2,000	2,000	2,010	2,101		20,000	20,02
National Institutes of Health	3,179	3,110	3,002	2,932	3,059	3,240	2,886	2,845	3,208	2,919	2,495		32,876	32,42
Centers for Medicare and Medicaid Services:														
Grants to States for Medicaid	34,777	33,243	32,932	34,760	37,235	34,664	45,304	39,862	42,202	43,271	38,991		417,240	373,01
Federal Hospital Insurance Trust Fund	27,210	35,953	18,135	39,218	27,307	19,671	118,020	-2,190	32,137	41,642	16,412		373,517	309,45
Federal Supplementary Medical Insurance														
Trust Fund	38,895		19,585	,					42,405	,			464,202	
Other	34,196		30,051	38,169	31,681		,	31,904					377,260	
Administration for Children and Families	4,848		4,594	4,908	4,637		5,297	4,688	4,753	5,292			54,925	
Other		-33,291	-36,428		-37,500					-38,135			-341,234	
Department of Homeland Security	4,884		5,450	4,563	4,299		5,487	6,031	6,599	5,849			59,946	
Department of Housing and Urban Development	3,836		4,056	3,667	3,753		4,093	4,797	-9,864	3,969	4,519		31,076	
Department of Inchica	1,251	900	1,467	1,255	856		2,120	1,162		1,388			14,759	
Department of Labor:	3,135	2,778	3,024	3,671	364	3,534	5,645	2,817	3,714	2,332	3,779		34,793	31,91
Department of Labor: Unemployment Trust Fund	2,285	2,079	2,941	3,407	3,090	4,659	21,550	29,561	35,443	36,452	31,777		173,244	29,13
Other	-5,653		2,941		3,090			29,561					270,092	
Department of State	2,251	3,377	2,733		2,213		2,858	1,658	2,708	3,286			28,799	
Department of State Department of Transportation:	۱ دع,ح	5,517	2,133	∠,→11	د,۷۱۵	2,700	۷,000	1,000	2,100	5,200	2,543		20,139	∠→,11
Highway Trust Fund	4,742	3,683	3,153	2,528	2,998	3,345	2,900	3,759	3,955	4,431	5,173		40,667	39,03
Other	2,728		3,380		4,007		4,581	6,080	5,660				47,114	
Department of the Treasury:	,. =0	,,,,	.,,,,,,	,,,,	,,,,,,,	,,=1	,,,,,,	,,,,,,,			,,,,,,,		,	
Interest on Treasury Debt Securities (Gross)	30,319	35,643	94,225	33,903	34,891	40,471	41,004	26,503	68,463	31,303	47,167		483,892	536,93

Table 7. Receipts and Outlays of the U.S. Government by Month, Fiscal Year 2020 - Continued [\$ millions]

Cutsys					[\$	millions]									
Chemical Configuration of Versions Affairs: Compensation and Persions B,004 16,025 18,005 19,007 19,109 24,026 18,005 19,007 19,000 19,007 19,000 19,007 19,000 19,007 19,000 19,007 19,000 19,007 19,000 19,007 19,000 19,007 19,000 19,007	Classification	Oct.	Nov.	Dec.	Jan.	Feb.	March	April	May	June	July	Aug.	Sept.	Year to	Com- parable Period Prior F.Y.
Chemical Configuration of Versions Affairs: Compensation and Persions B,004 16,025 18,005 19,007 19,109 24,026 18,005 19,007 19,000 19,007 19,000 19,007 19,000 19,007 19,000 19,007 19,000 19,007 19,000 19,007 19,000 19,007 19,000 19,007	Outlavs: - Continued	•	•	•	•		•	•	•	•	•				
Department of Visionaria Affairiants	•	8 903	6 937	9 272	6.375	60.060	22 626	392 098	71 967	28 139	24 526	16 355		647 258	145 860
Compensation and Persionne		0,000	0,007	0,272	0,070	00,000	LL,0L0	002,000	7 1,007	20,100	21,020	10,000		011,200	1 10,000
National Service Life		8.604	16.622	8.841	8.955	9.627	1.006	9.287	9.497	9.117	17.610	925		100.091	99,35
Charle C	•														60:
Cheb Defense Civil Programms	Other	8,937	10,481	8,136	8,964			9,276	9,943	8,474	9,504	8,962		97,035	90,55
Environmental Protection Agency	Corps of Engineers	710	684	785	731	663	795	1,089	326	472	814	714		7,782	5,93
Executive Office of the President 33 33 33 32 32 33 31 34 34 34 34 34 35 35 37 32 32 32 33 33 33 33	Other Defense Civil Programs	5,354	10,121	5,360	6,191	5,026	515	5,014	5,875	7,189	10,882	-1,060		60,467	60,10
Semental Administration Semental Adminis	Environmental Protection Agency	831	829	777	826	707	690	638	753	749	665	603		8,069	7,38
International Assistance Programs International Security Assistance S13 2,093 1,100 3,526 426 505 493 509 6.77 1,075 1,95 1,000 2,000 2,000 1,000	Executive Office of the President	33	33	33	32	32	33	31	44	34	39	33		377	38
International Security Assistance	General Services Administration	46	-54	-17	-27	400	-3	-128	-226	57	-1	-170		-122	-63
Multipartial Assistance (") 1 235 46 3 149 242 279 157 153 220 2,574 1,78 1,78 2,000 2,000 1,76 2,000															
Agency for International Development 1,065 816 626 627 1,540 287 288 2,649 1,065 457 4506 457 4506 457 4506 457 4506 457 4506 457 4506 457 4506 457 4506 457 4506 457 4506 457 4506 457 4506 457 4506 457 4506 457 4506	•		,	,											10,47
Chelle 1-76 5-64 2-67 1,540 285 2-64 1,054 679 520 1,952 511 2.298 1,954															1,88
National Asproale Space Administration 1,715 1,739 2,346 1,315 1,489 1,864 1,625 1,862 1,862 1,862 1,645 1,6									,			,			7,73
National Science Foundation															1,95
Ministry Ministry	•	,	,	,		,		,	,	,	,	,			18,17
Small Businesse Administration															6,56
Secial Secial Administration	-		,	,		,		,	,	,		,			
Federal Old-Age and Survivors Insurance Trust Fund (Off-Budger)		81	81	104	85	102	-1,056	15,367	10,844	511,355	26,137	12,351		575,452	37
Federal Disability Insurance Trust Fund (Off- Budget)	Federal Old-Age and Survivors Insurance Trust	76.709	76.640	76.503	78.344	78.476	79.020	79.245	79.282	84.610	79.777	80.059		868.665	820,65
Combination	` ,	,	,	,	,	,	,	,	,	- 1,0 10	,	00,000		333,333	
Chemic Hosping Chem		12,285	12,259	11,774	12,402	12,262	12,540	12,520	12,512	12,118	12,112	12,086		134,871	135,58
Deposit Insurance Fund 367 124 989 266 631 -1,312 528 -160 -1,460 -1,480 -496 -3,953 -6,44 -5,851 -2,851 -1,012 -2,851		4,688	9,303	4,896	4,820	4,896	309	4,816	5,336	4,736	9,332	244		53,376	56,93
Postal Services	Independent Agencies:														
Post Configuration Confi	Deposit Insurance Fund	367	124	-989	266	-631	-1,312	528	-160	-1,460	-189	-495		-3,953	-6,45
Public Enterprise Funds	FSLIC Resolution Fund	-2	-1	-2	-1	-1	(**)	(**)	(**)	(**)	19	(**)		11	-18
Public Enterprise Funds															
Other Othe	Off-Budget:														
Other Charles Charle	·					-91	-459	-887	897	-336	-790	-640			-1,00
Tennessee Valley Authority		38	20	1											26
Other 2,399 2,532 2,658 2,105 3,428 4,115 5,600 1,525 -2,269 2,715 1,919 26,728 27,50 Undistributed Offsetting Receipts: Employee Retirement -22,480 -7,025 -7,112 -6,895 -6,741 -6,760 -6,810 -7,449 -7,927 -6,582 -6,992 -92,772 -94,42 Interest Received by Trust Funds 3,223 -2,183 -59,103 -1,716 -3,729 -2,767 -6,312 535 -50,151 -1,586 -7,49 -131,539 -148,22 Rents and Royalties on the Outer Continental Shelf Lands -441 -295 -672 -480 -115 -631 -188 48 -221 -264 -247 -3,506 -5,78 Other ("") """) """ """ """ """ """ -2,506 -5,78 Other 300,962 345,901 302,065 326,440 334,290 266,41 90,847 481,642 1,049,2 547,234 </td <td></td> <td>5</td>															5
Consider that Consider tha															
Employer Share, Employee Retirement -22,480 -7,025 -7,112 -6,895 -6,741 -6,760 -6,810 -7,449 -7,927 -6,582 -6,992 -92,772 -84,42 Interest Received by Trust Funds 3,223 -2,183 -59,103 -1,716 -3,729 -2,767 -6,312 535 -50,151 -1,586 -7,749 -131,539 -148,22 Shelf Endors -441 -295 -672 -480 -115 -631 -188 48 -221 -264 -247 -3,506 -5,78 -7,115		2,399	2,532	2,658	2,105	3,428	4,115	5,600	1,525	-2,269	2,715	1,919		26,728	27,58
Nerest Received by Trust Funds 3,223		22.400	7.025	7 110	6 905	6 7/1	6.760	6 910	7 440	7 027	6 500	6 002		02 772	04.42
Rents and Royalties on the Outer Continental Shelf Lands -441 -295 -672 -480 -115 -631 -188 48 -221 -264 -247 -3,506 -5,775 Other (**) (**) (**) (**) (**) (**) (**) (**												,			
Shelf Lands	•	3,223	-2,103	-59,105	-1,710	-3,729	-2,767	-0,312	555	-50,151	-1,500	-1,149		-131,339	-140,22
Other (**) (**) (**) (**) (**) (**) (**) (**	-	-441	-295	-672	-480	-115	-631	-188	48	-221	-264	-247		-3 506	-5 75
Total S This Year: Total Outlays 379,988 434,024 349,091 404,883 423,229 355,754 979,885 572,614 1,104,9 626,487 423,316 03															
Total Outlays 379,988 434,024 349,091 404,883 423,229 355,754 979,885 572,614 1,104,9 626,487 423,316 03			()	()	()	()	()	()	()	()	()	()			1,10
(Off-Budget) 79,026 88,122 47,026 78,443 88,939 89,344 79,038 90,972 55,619 79,253 89,764 865,548 Total-Surplus (+) or Deficit (-) -134,467 -208,838 -13,286 -32,595 -235,278 -118,988 -738,022 -398,754 -864,074 -62,992 -200,095 -3,007,390 (On-Budget) -119,867 -190,253 -42,394 -44,894 -222,155 -113,342 -758,795 -385,215 -903,644 -56,214 -184,593 -3,021,364 (Off-Budget) -14,600 -18,585 29,108 12,299 -13,124 -5,646 20,773 -13,539 39,569 -6,778 -15,502 13,974 Total Borrowing from the Public 159,836 125,462 65,767 41,898 200,119 267,964 1,386,5 759,988 716,272 106,415 188,752 28 Total-Outlays Prior Year 353,183 410,864 326,123 331,299 401,243 375,756 375,240 439,833 342,430 371,043 428,309 4,155,33 (On-Budget) 279,122 328,697 284,536 256,096 316,103 290,478 299,230 352,744 292,171 293,461 342,318 (Off-Budget) 74,061 82,166 41,588 75,203 85,140 85,278 76,011 87,089 50,259 77,582 85,991 820,36		379,988	434,024	349,091	404,883	423,229	355,754	979,885	572,614		626,487	423,316		6,054,175	
Total-Surplus (+) or Deficit (-) -134,467 -208,838 -13,286 -32,595 -235,278 -118,988 -738,022 -398,754 -864,074 -62,992 -200,095 (On-Budget) -119,867 -190,253 -42,394 -44,894 -222,155 -113,342 -758,795 -385,215 -903,644 -56,214 -184,593 (Off-Budget) -14,600 -18,585 29,108 12,299 -13,124 -5,646 20,773 -13,539 39,569 -6,778 -15,502 Total Borrowing from the Public 159,836 125,462 65,767 41,898 200,119 267,964 1,386,5 759,988 716,272 106,415 188,752 28 Total-Outlays Prior Year 353,183 410,864 326,123 331,299 401,243 375,756 375,240 439,833 342,430 371,043 428,309 (On-Budget) (Off-Budget) 74,061 82,166 41,588 75,203 85,140 85,278 76,011 87,089 50,259 77,582 85,991 3,334,991 3	(On-Budget)	300,962	345,901	302,065	326,440	334,290	266,410	900,847	481,642		547,234	333,552		5,188,627	
Total-Surplus (+) or Deficit (-) -134,467 -208,838 -13,286 -32,595 -235,278 -118,988 -738,022 -398,754 -864,074 -62,992 -200,095 (On-Budget) -119,867 -190,253 -42,394 -44,894 -222,155 -113,342 -758,795 -385,215 -903,644 -56,214 -184,593 (Off-Budget) -14,600 -18,585 29,108 12,299 -13,124 -5,646 20,773 -13,539 39,569 -6,778 -15,502 Total Borrowing from the Public 159,836 125,462 65,767 41,898 200,119 267,964 1,386,5 759,988 716,272 106,415 188,752 28 Total-Outlays Prior Year 353,183 410,864 326,123 331,299 401,243 375,756 375,240 439,833 342,430 371,043 428,309 (On-Budget) (Off-Budget) 74,061 82,166 41,588 75,203 85,140 85,278 76,011 87,089 50,259 77,582 85,991 3,334,991 3	(Off-Budget)	79,026	88,122	47,026	78,443	88,939	89,344	79,038	90,972	55,619	79,253	89,764		865,548	
(On-Budget)						•	•			-	•				
(Off-Budget) -14,600 -18,585 29,108 12,299 -13,124 -5,646 20,773 -13,539 39,569 -6,778 -15,502 13,974	. , , , , , , , , , , , , , , , , , , ,										-	· ·			
Total Borrowing from the Public 159,836 125,462 65,767 41,898 200,119 267,964 1,386,5 759,988 716,272 106,415 188,752 28 Total-Outlays Prior Year 353,183 410,864 326,123 331,299 401,243 375,756 375,240 439,833 342,430 371,043 428,309 (On-Budget) 279,122 328,697 284,536 256,096 316,103 290,478 299,230 352,744 292,171 293,461 342,318 (3,334,93 (Off-Budget)) 74,061 82,166 41,588 75,203 85,140 85,278 76,011 87,089 50,259 77,582 85,991 820,300	, ,														
Total-Outlays Prior Year 353,183 410,864 326,123 331,299 401,243 375,756 375,240 439,833 342,430 371,043 428,309 4,155,32 (On-Budget) 279,122 328,697 284,536 256,096 316,103 290,478 299,230 352,744 292,171 293,461 342,318 3,334,93 (Off-Budget) 74,061 82,166 41,588 75,203 85,140 85,278 76,011 87,089 50,259 77,582 85,991 820,36	· • • ·							1,386,5							838,99
(On-Budget) 279,122 328,697 284,536 256,096 316,103 290,478 299,230 352,744 292,171 293,461 342,318 3,334,93 (Off-Budget) 74,061 82,166 41,588 75,203 85,140 85,278 76,011 87,089 50,259 77,582 85,991 820,30 Total-Surplus (+) or Deficit (-) Prior Year -100,491-204,903 -13,539 8,681-233,977-146,945 160,304-207,768 -8,477-119,695-200,344 (1,067,18) 1,067,18 (On-Budget) -88,207-189,361 -41,537 -2,259-220,713-141,064 140,506-194,514 -50,476-110,942-184,828 (1,083,38) 1,083,38	Total Outlans Prior Voor	252 402	110 961	226 122	221 200	401 242	275 756		420 022	2/12 /120	271 042	129 200			1 1EE 22
(Off-Budget) 74,061 82,166 41,588 75,203 85,140 85,278 76,011 87,089 50,259 77,582 85,991 820,30 Total-Surplus (+) or Deficit (-) Prior Year -100,491-204,903 -13,539 8,681-233,977-146,945 160,304-207,768 -8,477-119,695-200,344 1,067,13 (On-Budget) -88,207-189,361 -41,537 -2,259-220,713-141,064 140,506-194,514 -50,476-110,942-184,828 1,083,33	·														
Total-Surplus (+) or Deficit (-) Prior Year		279,122													
(On-Budget) -88,207-189,361 -41,537 -2,259-220,713-141,064 140,506-194,514 -50,476-110,942-184,8281,083,38	(Off-Budget)	74,061	82,166	41,588	75,203	85,140	85,278	76,011	87,089	50,259	77,582	85,991			820,36
	Total-Surplus (+) or Deficit (-) Prior Year	-100,491	-204,903	-13,539	8,681	-233,977	-146,945	160,304	-207,768	-8,477	-119,695	-200,344			-1,067,15
	(On-Budget)	-88,207	-189,361	-41,537	-2,259	-220,713	-141,064	140,506	-194,514	-50,476	-110,942	-184,828			-1,083,39
	(Off-Budget)											· ·			16,24

(**) Less than absolute value of \$500,000

^{...} No Transactions

Table 8. Trust Fund Impact on Budget Results and Investment Holdings as of August 31, 2020 [\$ millions]

Classification	This Month Fiscal Year to Date Securities Held a Current Fis						s Held as Inv rent Fiscal \		
	B	0.41		B	0.41		Beginn	ning of	Close of
	Receipts	Outlays	Excess	Receipts	Outlays	Excess	This Year	This Month	This Month
Trust Receipts, Outlays, and Investments Held:									
Airport and Airway	13	1,977	-1,965	19,913	17,710	2,203	15,018	10,144	9,271
Black Lung Disability	38	15	23	227	190	36			
Federal Disability Insurance	11,038	12,086	-1,048	134,769	134,871	-102	96,520	97,529	96,485
Federal Employees Life and Health		-547	547		-1,970	1,970	76,001	77,354	77,901
Federal Employees Retirement	3,396	7,626	-4,230	65,808	84,708	-18,900	960,338	945,680	941,437
Federal Hospital Insurance	24,075	16,639	7,436	310,269	375,270	-65,002			
Federal Old-Age and Survivors Insurance	64,965	80,059	-15,095	880,647	868,665	11,982	2,804,396	2,831,581	2,816,601
Federal Supplementary Medical Insurance	42,576	16,904	25,672	451,636	464,202	-12,565	104,716	69,275	93,135
Hazardous Substance Superfund	-56	112	-168	1,283	1,369	-86	5,251	5,271	5,051
Highways	4,700	5,900	-1,200	34,521	50,644	-16,123	28,192	14,562	13,643
Military Advances	2,852	3,365	-512	36,667	33,742	2,925			
Military Retirement	9,585	525	9,060	136,356	57,090	79,267	827,414	906,617	916,025
Railroad Retirement	1,335	1,102	232	13,135	14,351	-1,216	2,606	2,118	1,730
Unemployment	16,441	31,797	-15,356	138,831	173,427	-34,596	84,361	59,535	52,642
Veterans Life Insurance	3	53	-51	109	682	-573	3,815	3,299	3,245
All Other Trust	860	810	50	6,936	6,198	738	237,286	163,709	172,072
Total Trust Fund Receipts and Outlays and Investments									
Held from Table 6-D	181,822	178,424	3,397	2,231,108	2,281,151	-50,043	5,245,914	5,186,674	5,199,239
Less: Interfund Transactions	75,857	75,857		988,099	988,099				
Trust Fund Receipts and Outlays on the Basis of									
Tables 4 & 5	105,965	102,568	3,397	1,243,009	1,293,053	-50,043			
Total Federal Fund Receipts and Outlays	117,317	320,810	-203,492	1,804,570	4,761,916	-2,957,346			
Less: Interfund Transactions	61	61		793	793				
Federal Fund Receipts and Outlays on the Basis of									
Table 4 & 5	117,256	320,749	-203,492	1,803,776	4,761,123	-2,957,346			
Net Budget Receipts & Outlays	223,221	423,316	-200,095	3,046,786	6,054,175	-3,007,390			

Note: Interfund receipts and outlays are transactions between Federal funds and trust funds such as Federal payments and contributions, and interest and profits on investments in Federal securities. They have no net effect on overall budget

receipts and outlays since the receipt side of such transactions is offset against budget outlays. In this table, Interfund receipts are shown as an adjustment to arrive at total receipts and outlays of trust funds respectively.

Table 9. Summary of Receipts by Source, and Outlays by Function of the U.S. Government, August 2020 and Other Periods [\$ millions]

Individual Income Taxes 89,485 1,447,184 1,534,886 Corporation Income Taxes 2,088 162,185 169,927 Social Insurance and Retirement Receipts: **** **** Employment and General Retirement 96,438 1,149,050 1,094,348 Unemployment Insurance 3,524 41,023 40,737 Other Retirement 41,4 4,778 4,372 Excise Taxes 7,652 60,684 86,929 Estate and Gif Taxes 1,36 15,475 15,470 Customs Duties 5,896 62,501 63,950 Miscellaneous Receipts 16,289 104,006 77,549 Total 23,221 30,46,766 3,088,167 VEX. 1,154,100 7,549 1,000 77,549 National Defense 51,753 60,092 61,818 1,47,72 General Science, Space, and Technology 2,785 30,807 29,315 Energy 9,47 6,814 4,674 Natural Resources and Environment 3,48		[\$ millions]		
Individual Income Taxes 89,485 1,447,184 1,534,886 Corporation Income Taxes 2,088 162,185 169,927 Social Insurance and Retirement Receipts: **** **** Employment and General Retirement 96,438 1,149,050 1,094,348 Unemployment Insurance 3,524 41,023 40,737 Other Retirement 41,4 4,778 4,372 Excise Taxes 7,652 60,684 86,929 Estate and Gif Taxes 1,36 15,475 15,470 Customs Duties 5,896 62,501 63,950 Miscellaneous Receipts 16,289 104,006 77,549 Total 23,221 30,46,766 3,088,167 VEX. 1,154,100 7,549 1,000 77,549 National Defense 51,753 60,092 61,818 1,47,72 General Science, Space, and Technology 2,785 30,807 29,315 Energy 9,47 6,814 4,674 Natural Resources and Environment 3,48	Classification	This Month		
Corporation Income Taxes 2,088 162,185 169,927 Social Insurance and Retirement Receipts: Employment and General Retirement 96,438 1,149,050 1,094,348 Limployment Insurance 3,524 41,023 40,737 Other Retirement 414 4,778 4,372 Excise Taxes 7,652 60,584 86,929 Estate and Gift Taxes 1,436 15,475 15,470 Customs Dutles 5,896 62,501 63,950 Miscellaneous Receipts 16,289 104,006 77,549 Total 223,221 3,046,786 30,881,67 Net Outlags 51,753 660,092 631,832 International Affairs 51,753 660,092 631,832 International Affairs 51,753 660,092 631,832 International Affairs 51,96 62,186 47,972 General Science, Space, and Technology 2,785 30,807 29,315 Energy 4,7 6,814 4,674 Agriculture 4,588 <td>Receipts</td> <td></td> <td></td> <td></td>	Receipts			
Social Insurance and Retirement Receipts: 96,438 1,149,050 1,094,348 Employment and General Retirement 96,438 1,149,050 1,094,348 Demployment Insurance 3,524 41,023 40,737 Other Retirement 414 4,778 4,372 Excise Taxes 7,652 60,584 86,929 Estate and Gilf Taxes 1,436 15,475 15,470 Customs Duties 5,896 62,501 63,950 Miscellaneous Receipts 16,289 104,006 77,549 Total 223,221 3,046,786 3,086,767 Not Untlys 51,753 660,092 631,832 International Affairs 5,196 62,186 47,972 General Science, Space, and Technology 2,785 30,807 29,315 Energy 947 6,814 4,674 Natural Resources and Environment 3,436 37,814 32,605 Agriculture 4,588 45,705 34,944 Commerce and Housing Credit 11,461 1573,034 <td>Individual Income Taxes</td> <td>89,485</td> <td>1,447,184</td> <td>1,534,886</td>	Individual Income Taxes	89,485	1,447,184	1,534,886
Employment and General Retirement 96,438 1,149,050 1,094,348 Unemployment Insurance 3,524 41,023 40,737 Other Retirement 414 4,778 4,372 Excise Taxes 7,652 60,584 86,929 Estate and Gift Taxes 1,436 15,475 15,470 Customs Duties 5,896 62,501 63,950 Miscellaneous Receipts 16,289 104,006 77,549 Total 223,221 3,046,786 3,088,167 Net Outlays 8 86,092 631,832 International Affairs 51,753 660,092 631,832 General Science, Space, and Technology 2,785 30,807 29,315 Energy 947 6,814 4,674 Natural Resources and Environment 3,436 37,814 32,605 Agriculture 4,588 45,705 34,944 Commerce and Housing Credit 11,411 573,034 23,865 Transportation 12,687 130,705 85,772 <td>Corporation Income Taxes</td> <td>2,088</td> <td>162,185</td> <td>169,927</td>	Corporation Income Taxes	2,088	162,185	169,927
Unemployment Insurance 3,524 41,023 40,737 Other Retirement 414 4,778 4,372 Exisies Taxes 7,652 60,584 86,929 Estate and Gift Taxes 1,436 15,475 15,470 Customs Duties 5,896 62,501 63,950 Miscellaneous Receipts 16,289 104,006 77,549 Total 223,221 3,046,786 3,088,167 Net Outlays 8 80,002 631,832 International Affairs 5,196 62,186 47,972 General Science, Space, and Technology 2,785 30,807 29,315 Energy 947 6,814 4,674 Natural Resources and Environment 3,436 37,814 32,605 Agriculture 4,588 45,705 34,944 Commerce and Housing Credit 14,141 573,034 23,865 Transportation 12,687 130,705 85,772 Community and Regional Development 6,692 53,683 26,886 <	Social Insurance and Retirement Receipts:			
Other Retirement 414 4,778 4,372 Excise Taxes 7,652 60,584 86,929 Estate and Gift Taxes 1,436 15,475 15,470 Customs Duties 5,896 62,501 63,950 Miscellaneous Receipts 16,299 104,006 77,549 Total 23,221 3,046,786 3,081 Net Outlays National Defense 51,753 660,092 631,832 International Affairs 5,196 62,186 47,972 General Science, Space, and Technology 2,785 30,807 29,315 Energy 947 6,814 4,674 Natural Resources and Environment 3,436 37,814 32,605 Agriculture 4,588 45,705 34,944 Commerce and Housing Credit 11,411 573,034 23,865 Transportation 12,687 130,705 85,772 Community and Regional Development 6,692 53,883 26,886 Education, Training, Employment, and Social Servi	Employment and General Retirement	96,438	1,149,050	1,094,348
Exise Taxes 7,652 60,584 86,929 Estate and Gift Taxes 1,436 15,475 15,470 Customs Duties 5,896 62,501 63,950 Miscellaneous Receipts 16,289 104,006 77,549 Total 23,221 3,046,786 3,088,167 Net Outlays 8 8 8 1,000 1,00	Unemployment Insurance	3,524	41,023	40,737
Estate and Gift Taxes 1,436 15,475 15,470 Customs Duties 5,896 62,501 63,950 Miscellaneous Receipts 16,289 104,006 77,549 Total 223,221 3,046,786 3,088,167 Net Outlays """>""""""""""""""""""""""""""""""	Other Retirement	414	4,778	4,372
Customs Duties 5,896 62,501 63,950 Miscellaneous Receipts 16,289 104,006 77,549 Atol 223,221 3,046,786 3,084,78 Net Outlays Test Outland Affairs 51,753 660,092 631,832 International Affairs 5,196 62,186 47,972 General Science, Space, and Technology 2,785 30,807 29,315 Energy 947 6,814 4,674 Natural Resources and Environment 3,436 37,814 32,605 Agriculture 4,588 45,705 34,944 Commerce and Housing Credit 11,411 573,034 23,865 Transportation 12,687 130,705 85,772 Commerce and Flousing Credit 12,687 130,705 85,772 Commerce and Housing Credit 6,692 53,683 26,886 Education, Training, Employment, and Social Services 12,163 181,648 126,818 Health 60,664 684,392 531,528 Medicar	Excise Taxes	7,652	60,584	86,929
Miscellaneous Receipts 16,289 104,006 77,549 Total 233,221 3,046,786 3,088,167 Net Outlays Second	Estate and Gift Taxes	1,436	15,475	15,470
Total 223,221 3,046,786 3,088,167 Net Outlays National Defense 51,753 660,092 631,832 International Affairs 5,196 62,186 47,972 General Science, Space, and Technology 2,785 30,807 29,315 Energy 947 6,814 4,674 Natural Resources and Environment 3,436 37,814 32,605 Agriculture 4,588 45,705 34,944 Commerce and Housing Credit 14,141 573,034 -23,865 Transportation 12,687 130,705 85,772 Community and Regional Development 6,692 53,683 26,886 Education, Training, Employment, and Social Services 12,163 181,648 126,518 Health 60,664 684,392 531,528 Medicare 21,379 711,480 625,230 Income Security 92,146 1,003,709 96,6119 Veterans Benefits and Services 9,955 197,949 190,961 Administration of Justice	Customs Duties	5,896	62,501	63,950
Net Outlays Stational Defense 51,753 660,092 631,832 International Affairs 5,196 62,186 47,972 General Science, Space, and Technology 2,785 30,807 29,315 Energy 947 6,814 4,674 Natural Resources and Environment 3,436 37,814 32,605 Agriculture 4,588 45,705 34,944 Commerce and Housing Credit 14,141 573,034 -23,865 Transportation 12,687 130,705 85,772 Community and Regional Development 6,692 53,683 26,886 Education, Training, Employment, and Social Services 12,163 181,648 126,518 Health 60,664 684,392 531,528 Medicare 21,379 711,480 625,230 Income Security 92,146 1,003,709 956,119 Veterans Benefits and Services 9,955 197,949 190,961 Administration of Justice 5,707 64,937 60,036 General Governmen	Miscellaneous Receipts	16,289	104,006	77,549
National Defense 51,753 660,092 631,832 International Affairs 5,196 62,186 47,972 General Science, Space, and Technology 2,785 30,807 29,315 Energy 947 6,814 4,674 Natural Resources and Environment 3,436 37,814 32,605 Agriculture 4,588 45,705 34,944 Commerce and Housing Credit 14,141 573,034 -23,865 Transportation 12,687 130,705 85,772 Community and Regional Development 6,692 53,683 26,886 Education, Training, Employment, and Social Services 12,163 181,648 126,518 Health 60,664 684,392 531,528 Medicare 21,379 711,480 625,230 Income Security 84,807 1,190,466 490,776 Social Security 92,146 1,003,709 956,119 Veterans Benefits and Services 9,955 197,949 190,961 Administration of Justice 5,707 <td>Total</td> <td>223,221</td> <td>3,046,786</td> <td>3,088,167</td>	Total	223,221	3,046,786	3,088,167
International Affairs 5,196 62,186 47,972 General Science, Space, and Technology 2,785 30,807 29,315 Energy 947 6,814 4,674 Natural Resources and Environment 3,436 37,814 32,605 Agriculture 4,588 45,705 34,944 Commerce and Housing Credit 14,141 573,034 -23,865 Transportation 12,687 130,705 85,772 Community and Regional Development 6,892 53,883 26,886 Education, Training, Employment, and Social Services 12,163 181,648 126,518 Health 60,664 684,392 531,528 Medicare 21,379 711,480 625,230 Income Security 84,807 1,190,466 490,776 Social Security 92,146 1,003,709 956,119 Veterans Benefits and Services 9,955 197,949 190,961 Administration of Justice 5,707 64,937 60,036 General Government 4,961	Net Outlays			
General Science, Space, and Technology 2,785 30,807 29,315 Energy 947 6,814 4,674 Natural Resources and Environment 3,436 37,814 32,605 Agriculture 4,588 45,705 34,944 Commerce and Housing Credit 14,141 573,034 -23,865 Transportation 12,687 130,705 85,772 Community and Regional Development 6,692 53,683 26,886 Education, Training, Employment, and Social Services 12,163 181,648 126,518 Health 60,664 684,392 531,528 Medicare 21,379 711,480 625,230 Income Security 84,807 1,190,466 490,776 Social Security 92,146 1,003,709 956,119 Veterans Benefits and Services 9,955 197,949 190,961 Administration of Justice 5,707 64,937 60,036 General Government 4,961 189,067 16,238 Net Interest 36,548	National Defense	51,753	660,092	631,832
Energy 947 6,814 4,674 Natural Resources and Environment 3,436 37,814 32,605 Agriculture 4,588 45,705 34,944 Commerce and Housing Credit 14,141 573,034 -23,865 Transportation 12,687 130,705 85,772 Community and Regional Development 6,692 53,683 26,886 Education, Training, Employment, and Social Services 12,163 181,648 126,518 Health 60,664 684,392 531,528 Medicare 21,379 711,480 625,230 Income Security 84,807 1,190,466 490,776 Social Security 92,146 1,003,709 956,119 Veterans Benefits and Services 9,955 197,949 190,961 Administration of Justice 5,707 64,937 60,036 General Government 4,961 169,067 16,238 Net Interest 36,548 345,963 379,124 Undistributed Offsetting Receipts -7,239	International Affairs	5,196	62,186	47,972
Natural Resources and Environment 3,436 37,814 32,605 Agriculture 4,588 45,705 34,944 Commerce and Housing Credit 14,141 573,034 -23,865 Transportation 12,687 130,705 85,772 Community and Regional Development 6,692 53,683 26,886 Education, Training, Employment, and Social Services 12,163 181,648 126,518 Health 60,664 684,392 531,528 Medicare 21,379 711,480 625,230 Income Security 84,807 1,190,466 490,776 Social Security 92,146 1,003,709 956,119 Veterans Benefits and Services 9,955 197,949 190,961 Administration of Justice 5,707 64,937 60,036 General Government 4,961 169,067 16,238 Net Interest 36,548 345,963 379,124 Undistributed Offsetting Receipts -7,239 -96,277 -91,341	General Science, Space, and Technology	2,785	30,807	29,315
Agriculture 4,588 45,705 34,944 Commerce and Housing Credit 14,141 573,034 -23,865 Transportation 12,687 130,705 85,772 Community and Regional Development 6,692 53,683 26,886 Education, Training, Employment, and Social Services 12,163 181,648 126,518 Health 60,664 684,392 531,528 Medicare 21,379 711,480 625,230 Income Security 84,807 1,190,466 490,776 Social Security 92,146 1,003,709 956,119 Veterans Benefits and Services 9,955 197,949 190,961 Administration of Justice 5,707 64,937 60,036 General Government 4,961 169,067 16,238 Net Interest 36,548 345,963 379,124 Undistributed Offsetting Receipts -7,239 -96,277 -91,341	Energy	947	6,814	4,674
Commerce and Housing Credit 14,141 573,034 -23,865 Transportation 12,687 130,705 85,772 Community and Regional Development 6,692 53,683 26,886 Education, Training, Employment, and Social Services 12,163 181,648 126,518 Health 60,664 684,392 531,528 Medicare 21,379 711,480 625,230 Income Security 84,807 1,190,466 490,776 Social Security 92,146 1,003,709 956,119 Veterans Benefits and Services 9,955 197,949 190,961 Administration of Justice 5,707 64,937 60,036 General Government 4,961 169,067 16,238 Net Interest 36,548 345,963 379,124 Undistributed Offsetting Receipts -7,239 -96,277 -91,341	Natural Resources and Environment	3,436	37,814	32,605
Transportation 12,687 130,705 85,772 Community and Regional Development 6,692 53,683 26,886 Education, Training, Employment, and Social Services 12,163 181,648 126,518 Health 60,664 684,392 531,528 Medicare 21,379 711,480 625,230 Income Security 84,807 1,190,466 490,776 Social Security 92,146 1,003,709 956,119 Veterans Benefits and Services 9,955 197,949 190,961 Administration of Justice 5,707 64,937 60,036 General Government 4,961 169,067 16,238 Net Interest 36,548 345,963 379,124 Undistributed Offsetting Receipts -7,239 -96,277 -91,341	Agriculture	4,588	45,705	34,944
Community and Regional Development 6,692 53,683 26,886 Education, Training, Employment, and Social Services 12,163 181,648 126,518 Health 60,664 684,392 531,528 Medicare 21,379 711,480 625,230 Income Security 84,807 1,190,466 490,776 Social Security 92,146 1,003,709 956,119 Veterans Benefits and Services 9,955 197,949 190,961 Administration of Justice 5,707 64,937 60,036 General Government 4,961 169,067 16,238 Net Interest 36,548 345,963 379,124 Undistributed Offsetting Receipts -7,239 -96,277 -91,341	Commerce and Housing Credit	14,141	573,034	-23,865
Education, Training, Employment, and Social Services 12,163 181,648 126,518 Health 60,664 684,392 531,528 Medicare 21,379 711,480 625,230 Income Security 84,807 1,190,466 490,776 Social Security 92,146 1,003,709 956,119 Veterans Benefits and Services 9,955 197,949 190,961 Administration of Justice 5,707 64,937 60,036 General Government 4,961 169,067 16,238 Net Interest 36,548 345,963 379,124 Undistributed Offsetting Receipts -7,239 -96,277 -91,341	Transportation	12,687	130,705	85,772
Health 60,664 684,392 531,528 Medicare 21,379 711,480 625,230 Income Security 84,807 1,190,466 490,776 Social Security 92,146 1,003,709 956,119 Veterans Benefits and Services 9,955 197,949 190,961 Administration of Justice 5,707 64,937 60,036 General Government 4,961 169,067 16,238 Net Interest 36,548 345,963 379,124 Undistributed Offsetting Receipts -7,239 -96,277 -91,341	Community and Regional Development	6,692	53,683	26,886
Medicare 21,379 711,480 625,230 Income Security 84,807 1,190,466 490,776 Social Security 92,146 1,003,709 956,119 Veterans Benefits and Services 9,955 197,949 190,961 Administration of Justice 5,707 64,937 60,036 General Government 4,961 169,067 16,238 Net Interest 36,548 345,963 379,124 Undistributed Offsetting Receipts -7,239 -96,277 -91,341	Education, Training, Employment, and Social Services	12,163	181,648	126,518
Income Security 84,807 1,190,466 490,776 Social Security 92,146 1,003,709 956,119 Veterans Benefits and Services 9,955 197,949 190,961 Administration of Justice 5,707 64,937 60,036 General Government 4,961 169,067 16,238 Net Interest 36,548 345,963 379,124 Undistributed Offsetting Receipts -7,239 -96,277 -91,341	Health	60,664	684,392	531,528
Social Security 92,146 1,003,709 956,119 Veterans Benefits and Services 9,955 197,949 190,961 Administration of Justice 5,707 64,937 60,036 General Government 4,961 169,067 16,238 Net Interest 36,548 345,963 379,124 Undistributed Offsetting Receipts -7,239 -96,277 -91,341	Medicare	21,379	711,480	625,230
Veterans Benefits and Services 9,955 197,949 190,961 Administration of Justice 5,707 64,937 60,036 General Government 4,961 169,067 16,238 Net Interest 36,548 345,963 379,124 Undistributed Offsetting Receipts -7,239 -96,277 -91,341	Income Security	84,807	1,190,466	490,776
Administration of Justice 5,707 64,937 60,036 General Government 4,961 169,067 16,238 Net Interest 36,548 345,963 379,124 Undistributed Offsetting Receipts -7,239 -96,277 -91,341	Social Security	92,146	1,003,709	956,119
General Government 4,961 169,067 16,238 Net Interest 36,548 345,963 379,124 Undistributed Offsetting Receipts -7,239 -96,277 -91,341	Veterans Benefits and Services	9,955	197,949	190,961
Net Interest 36,548 345,963 379,124 Undistributed Offsetting Receipts -7,239 -96,277 -91,341	Administration of Justice	5,707	64,937	60,036
Undistributed Offsetting Receipts -7,239 -96,277 -91,341	General Government	4,961	169,067	16,238
	Net Interest	36,548	345,963	379,124
	Undistributed Offsetting Receipts	-7,239	-96,277	-91,341
Total 423,316 6,054,175 4,155,323	Total	423,316	6,054,175	4,155,323

Explanatory Notes

1. Flow of Data into Monthly Treasury Statement

The Monthly Treasury Statement (MTS) is assembled from data in the central accounting system. The major sources of data include monthly accounting reports by Federal entities and disbursing officers, and daily reports from the Federal Reserve banks. These reports detail accounting transactions affecting receipts and outlays of the Federal Government and off-budget Federal entities, and their related effect on the assets and liabilities of the U.S. Government. Information is presented in the MTS on a modified cash basis.

2. Notes on Receipts

Receipts included in the report are classified into the following major categories: (1) budget receipts and (2) offsetting collections (also called applicable receipts). Budget receipts are collections from the public that result from the exercise of the Government's sovereign or governmental powers, excluding receipts offset against outlays. These collections, also called governmental receipts, consist mainly of tax receipts (including social insurance taxes), receipts from court fines, certain licenses, and deposits of earnings by the Federal Reserve System. Refunds of receipts are treated as deductions from gross receipts.

Offsetting collections are from other Government accounts or the public that are of a business-type or market-oriented nature. They are classified into two major categories: (1) offsetting collections credited to appropriations or fund accounts, and (2) offsetting receipts (i.e., amounts deposited in receipt accounts). Collections credited to appropriation or fund accounts normally can be used without appropriation action by Congress. These occur in two instances: (1) when authorized by law, amounts collected for materials or services are treated as reimbursements to appropriations and (2) in the three types of revolving funds (public enterprise, intra governmental, and trust); collections are netted against spending, and outlays are reported as the net amount.

Offsetting receipts in receipt accounts cannot be used without being appropriated. They are subdivided into two categories: (1) proprietary receipts - these collections are from the public and they are offset against outlays by agency and by function, and (2) intra governmental funds - these are payments into receipt accounts from Governmental appropriation or fund accounts. The transactions may be intrabudgetary when the payment and receipt both occur within the budget or from receipts from off-budget Federal entities in those cases where payment is made by a Federal entity whose budget authority and outlays are excluded from the budget totals.

Intrabudgetary transactions are subdivided into three categories: (1) interfund transactions, where the payments are from one fund group (either Federal funds or trust funds) to a receipt account in the other fund group; (2) Federal intrafund transactions, where the payments and receipts both occur within the Federal fund group; and (3) trust intrafund transactions, where the payments and receipts both occur within the trust fund group.

Offsetting receipts are generally deducted from budget authority and outlays by function, by subfunction, or by agency. There are four types of receipts, however, that are deducted from budget totals as undistributed offsetting receipts. They are: (1) agencies' payments (including payments by off-budget Federal entities) as employers into employees retirement funds, (2) interest received by trust funds, (3) rents and royalties on the Outer Continental Shelf lands, and (4) other interest (i.e., interest collected on Outer Continental Shelf money in deposit funds when such money is transferred into the budget).

3. Notes on Outlays

Outlays are generally accounted for on the basis of checks issued, electronic funds transferred, or cash payments made. Certain outlays do not require issuance of cash or checks. An example is charges made against appropriations for that part of employees' salaries withheld for taxes or savings bond allotments - these are counted as payments to the employee and credits for whatever purpose the money was withheld. Outlays are stated net of offsetting collections (including receipts of revolving and management funds) and of refunds. Interest on the public debt (public issues) is recognized on the accrual basis. Federal credit programs subject to the Federal Credit Reform Act of 1990 use the cash

basis of accounting and are divided into two components. The portion of the credit activities that involve a cost to the Government (mainly subsidies) is included within the budget program accounts. The remaining portion of the credit activities are in non-budget financing accounts. Outlays of off-budget Federal entities are excluded by law from budget totals. However, they are shown separately and combined with the on-budget outlays to display total Federal outlays.

4. Processing

The data on payments and collections are reported by account symbol into the central accounting system. In turn, the data are extracted from this system for use in the preparation of the MTS.

There are two major checks which are conducted to assure consistency of the data reported:

- 1. Verification of payment data. The monthly payment activity reported by Federal entities on the Statements of Transactions is compared to the payment activity of Federal entities as reported by disbursing officers.
- 2. Verification of collection data. Reported collections appearing on Statements of Transactions are compared to deposits as reported by Federal Reserve Banks.

5. Other Sources of Information About Federal Government Financial Activities

- A Glossary of Terms Used in the Federal Budget Process, 2005 (Available from the U.S. Government Accountability Office, at calling 202-512-6000. This glossary provides a basic reference document of standardized definitions of terms used by the Federal Government in the budget making process).
- Daily Treasury Statement (Available on the internet at http://www.fms.treas.gov/dts/). The Daily Treasury Statement is published each working day of the Federal Government and provides data on the cash and debt operations of the Treasury.
- Monthly Statement of the Public Debt of the United States (Available
 on the internet at http://www.treasurydirect.gov/govt/reports/pd/
 mspd/mspd.htm). This publication provides detailed information
 concerning the public debt.
- Treasury Bulletin (Available from GPO, Washington, D.C. 20401 on a subscription or single copy and on the internet at http://www.fiscal.treasury.gov/fsreports/rpt/treasBulletin/treasBulle tin_home.htm). Quarterly, contains a mix of narrative, tables, and charts on Treasury issues, Federal financial operations, international statistics, and special reports.
- Budget of the United States Government, Fiscal Year 20_ (Available from GPO, Washington, D.C. 20401 on a subscription basis only and on the internet at http://www.access.gpo.gov/usbudget). This publication is a single volume which provides budget information and contains:
 - Appendix, The Budget of the United States Government, FY 20__
 - The United States Budget in Brief, FY 20 ___
 - Analytical Perspectives
 - Historical Tables
- Combined Statement of Receipts, Outlays, and Balances of the United States Government (Available from Bureau of the Fiscal Service, U.S. Department of Treasury, Washington, D.C. 20227 and on the internet at http://www.fiscal.treasury.gov/fsreports/rpt/ combStmt/combStmt_home.htm). This report includes budgetary results at the summary level and presents individual receipt and appropriation accounts at the detail level.

