

Monthly Treasury Statement


of Receipts and Outlays of the United States Government

For Fiscal Year 2016 Through December 31, 2015, and Other Periods

Highlight

Outlays for Military active duty and retirement, Veterans' benefits, and Supplemental Security Income, were accelerated into December, because January 1, 2016, the normal payment date, was a holiday. Outlays for Social Security benefits were accelerated into December, because January 3, 2016, the normal payment date was a Sunday.

This issue includes the semi-annual interest payment to trust funds investing in government securities.



Cumulative Receipts, Outlays, and Surplus/Deficit through Fiscal Year 2016

Outlays by Function:

Receipts by Source:



Compiled and Published by

Department of the Treasury Bureau of the Fiscal Service

	Со	nţ	tents		
Summary	Page	2	Receipts/Outlays by Month	Page	31
Receipts	Page	6	Federal Trust Funds/Securities	Page	33
Outlays	Page	7	Receipts by Source/Outlays by Function	Page	34
Means of Financing	Page 2	1	Explanatory Notes	Page	35

Introduction

The Monthly Treasury Statement of Receipts and Outlays of the United States Government (MTS) is prepared by the Bureau of the Fiscal Service, Department of the Treasury and, after approval by the Fiscal Assistant Secretary of the Treasury, is normally released on the 8th workday of the month following the reporting month. The publication is based on data provided by Federal entities, disbursing officers, and Federal Reserve banks.

AUDIENCE

The *MTS* is published to meet the needs of those responsible for or interested in the cash position of the Treasury, those who are responsible or interested in the Government's budget results; and individuals and businesses whose operations depend upon or are related to the Government's financial operations.

DISCLOSURE STATEMENT

This statement summarizes the financial activities of the Federal Government and off-budget Federal entities conducted in accordance with the Budget of the U.S. Government, i.e., receipts and outlays of funds, the surplus or deficit, and the means of financing the deficit or disposing of the surplus. Information is presented on a modified cash basis; receipts are accounted for on the basis of collections; refunds of receipts are treated as deductions from gross receipts; revolving and management fund receipts, reimbursements and refunds of monies previously expended are treated as deductions from gross outlays; and interest on the public debt (public issues) is recognized on the accrual basis. Major information sources include accounting data reported by Federal entities, disbursing officers, and Federal Reserve banks.

TRIAD OF PUBLICATIONS

The *MTS* is part of a triad of Treasury financial reports. The *Daily Treasury Statement* is published each working day of the Federal Government. It provides data on the cash and debt operations of the Treasury based upon reporting of the Treasury account balances by Federal Reserve banks. The *MTS* is a report of Government receipts and outlays, based on agency reporting. The *Combined Statement of Receipts, Outlays, and Balances of the United States Government* is the official publication of the detailed receipts and outlays of the Government. It is published annually in accordance with legislative mandates given to the Secretary of the Treasury.

DATA SOURCES AND INFORMATION

The Explanatory Notes section of this publication provides information concerning the flow of data into the *MTS* and sources of information relevant to the *MTS*.

Table 1. Summary of Receipts, Outlays, and the Deficit/Surplus of the U.S. Government, Fiscal Years 2015 and 2016, by Month

Period	Receipts	Outlays	Deficit/Surplus (-)
Y 2015			
October	212,719	334,432	121,713
November	191,436	248,254	56,818
December	335,327	333,463	-1,864
January	306,742	324,289	17,546
February	139,388	331,738	192,350
March	234,187	287,105	52,918
April	471,801	315,092	-156,709
Иау	212,386	296,454	84,068
lune	342,933	292,447	-50,487
July	225,493	374,680	149,187
August	210,837	275,257	64,420
September	365,450	274,386	-91,064
/ear-to-Date	3,248,701	3,687,596	438,896
Y 2016			
October	211,046	347,596	136,549
November	204,968	¹ 269,520	64,552
December	349,631	364,075	14,444
Year-to-Date	765,645	981,190	215,546

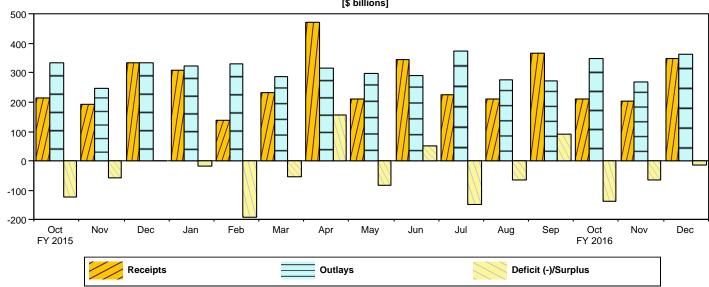
1 Outlays were increased by \$1 million due to additional reporting by the Architect of the Capitol. Note: Details may not add to totals due to rounding.

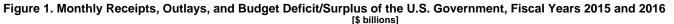
Table 2. Summary of Budget and Off-Budget Results and Financing of the U.S. Government, December 2015 and Other Periods

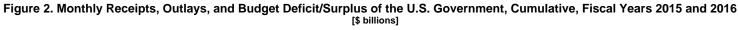
Classification	This Month	Current Fiscal Year to Date	Budget Estimates Full Fiscal Year ¹	Comparable Prior Period Year to Date (2015)	Budget Estimates Next Fiscal Year (2017) ¹
Total On-Budget and Off-Budget Results:					
Total Receipts	349,631	765,645	3,248,469	739,482	3,557,448
On-Budget Receipts	292,239	593,613	2,477,146	575,926	2,749,302
Off-Budget Receipts	57,392	172,032	771,323	163,556	808,146
Total Outlays	364,075	981,190	3,702,980	916,148	3,986,800
On-Budget Outlays	309,049	786,662	2,959,432	761,618	3,201,423
Off-Budget Outlays	55,026	194,528	743,548	154,530	785,377
Total Surplus (+) or Deficit (-)	-14,444	-215,546	-454,511	-176,667	-429,352
On-Budget Surplus (+) or Deficit (-)	-16,810	-193,049	-482,286	-185,692	-452,121
Off-Budget Surplus (+) or Deficit (-)	+2,366	-22,496	+27,775	+9,025	+22,769
Total On-Budget and Off-Budget Financing	14,444	215,546	454,511	176,667	429,352
Means of Financing:					
Borrowing from the Public	83,393	552,199	631,019	240,494	563,205
Reduction of Operating Cash, Increase (-)	-80,174	-134,731	-41,698	-65,151	
By Other Means	11,224	-201,923	-134,810	1,323	-133,853

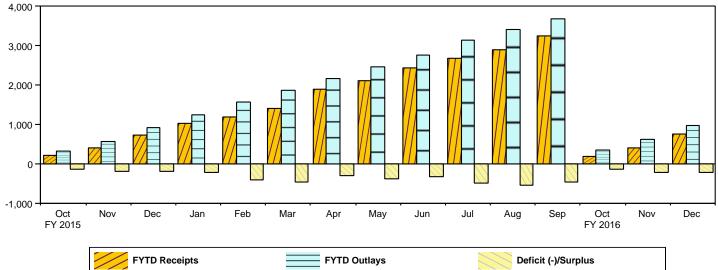
1 These estimates are based on the FY 2016 Mid-Session Review, released by the Office of Management and Budget on July 14, 2015.

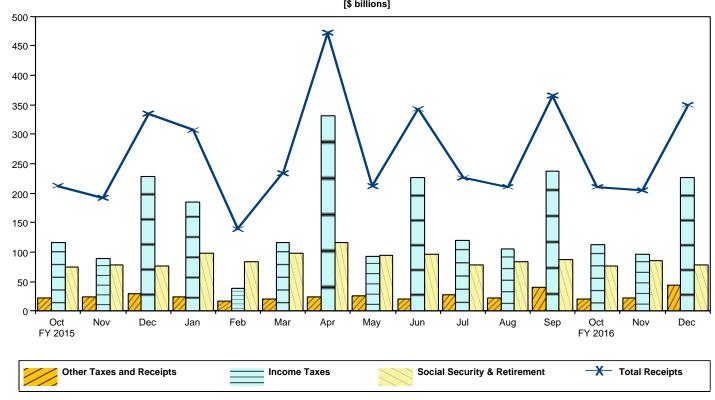
Note: Details may not add to totals due to rounding. ... No Transactions

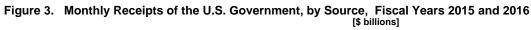


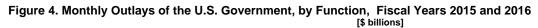












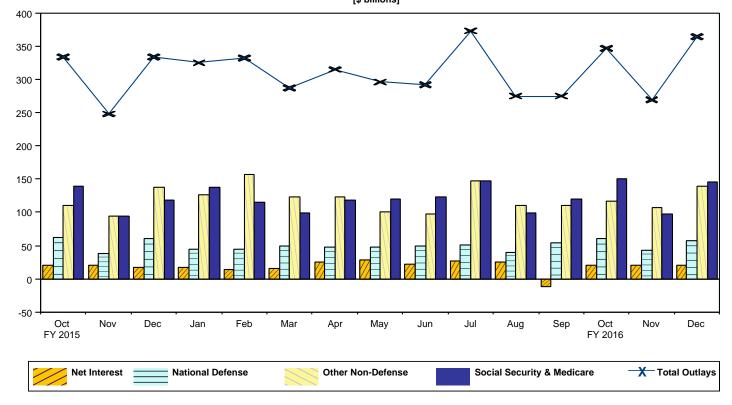


Table 3. Summary of Receipts and Outlays of the U.S. Government, December 2015 and Other Periods

[\$ millions]

	[\$ millions]			
Classification	This Month	Current Fiscal Year to Date	Comparable Prior Period Year to Date	Budget Estimates Full Fiscal Year ¹
Budget Receipts				
Individual Income Taxes	148,727	351,562	337,648	1,540,274
Corporation Income Taxes	76,971	84,899	97,042	346,895
Social Insurance and Retirement Receipts:				
Employment and General Retirement (Off-Budget)	57,392	172,032	163,556	771,323
Employment and General Retirement (On-Budget)	20,480	60,664	57,329	240,458
Unemployment Insurance	343	7,329	7,171	54,980
Other Retirement	370	977	858	3,660
Excise Taxes	6,723	19,869	19,752	96,146
Estate and Gift Taxes	2,188	6,033	4,916	19,660
Customs Duties	2,891	9,213	9,240	36,332
Miscellaneous Receipts	33,546	53,067	41,970	138,741
Total Receipts	349,631	765,645	739,482	3,248,469
(On-Budget)	292,239	593,613	575,926	2,477,146
(Off-Budget)	57,392	172,032	163,556	771,323
udget Outlays				
Legislative Branch	372	² 1,106	1,090	4,899
Judicial Branch	702	1,897	1,701	7,567
Department of Agriculture	14,332	47,707	44,293	144,654
Department of Commerce	781	2,174	2,039	9,855
Department of DefenseMilitary Programs	54,075	153,206	153,955	566,426
Department of Education	5,063	14,032	15,525	92,295
Department of Energy	2,399	6,331	6,581	25,892
Department of Health and Human Services	87,915	265,769	251,377	1,029,859
Department of Homeland Security	4,083	11,053	11,754	41,164
Department of Housing and Urban Development	3,554	10,175	8,805	36,378
Department of the Interior	939	2,634	2,514	13,189
Department of Justice	1,684	6,232	5,189	30,647
Department of Labor	5,032	5,704	8,536	46,548
Department of State	2,165	6,968	6,944	29,310
Department of Transportation	6,966	18,622	18,327	77,099
Department of the Treasury:				
Interest on Treasury Debt Securities (Gross)	85,679	123,860	118,589	396,407
Other	3,321	14,259	4,700	77,376
Department of Veterans Affairs	21,131	48,465	43,555	157,921
Corps of Engineers	596	1,347	1,733	6,782
Other Defense Civil Programs	9,818	20,592	22,031	64,742
Environmental Protection Agency	801	2,477	2,516	7,097
Executive Office of the President	39	100	89	400
General Services Administration	178	-44	-233	-1,556
International Assistance Programs	2,041	4,407	6,595	19,942
National Aeronautics and Space Administration	2,265	5,143	5,074	18,097
National Science Foundation	510	1,589	1,454	7,082
Office of Personnel Management	7,090	22,558	22,627	96,508
Small Business Administration	74	208	193	-571
Social Security Administration	110,719	269,566	234,122	946,402
Independent Agencies	666	6,474	4,131	17,388
Allowances				500
Undistributed Offsetting Receipts:				
Interest	-64,689	-62,124	-58,684	-137,811
Other Total Outlaws	-6,225	-31,299	-30,977	-129,508 3,702,980
Total Outlays	364,075 309,049	981,190	916,148	
(On-Budget)		786,662	761,618	2,959,432
(Off-Budget)	55,026	194,528	154,530	743,548
Surplus (+) or Deficit (-)	-14,444	-215,546	-176,667	-454,511
(On-Budget)	-16,810	-193,049	-185,692	-482,286
(Off-Budget)	+2,366	-22,496	+9,025	+27,775

1 These estimates are based on the FY 2016 Mid-Session Review, released by the Office of Management and Budget on July 14, 2015. 2 Outlays were increased by \$1 million due to additional reporting by the

Architect of the Capitol for November 2015.

Note: Details may not add to totals due to rounding. ... No Transactions

Table 4. Receipts of the U.S. Government, December 2015 and Other Periods

	ļ	This Month		Current	Fiscal Year	to Date	Prior Fiscal Year to Date		
Classification	Gross Receipts	Refunds (Deduct)	Receipts	Gross Receipts	Refunds (Deduct)	Receipts	Gross Receipts	Refunds (Deduct)	Receipts
Individual Income Taxes									
Withheld	¹ 131,673	i		320,496			314,969		
Presidential Election Campaign Fund	(**)			2			2		
Other	¹ 19,461			50,678			42,032		
Total Individual Income Taxes	151,134	2,408	148,727	371,176	19,614	351,562	357,003	19,355	337,64
Corporation Income Taxes	79,733	2,762	76,971	96,492	11,592	84,899	107,810	10,768	97,04
Social Insurance and Retirement Receipts:									
Employment and General Retirement:									
Federal Old-Age and Survivors Insurance Trust Fund:									
Federal Insurance Contributions Act Taxes	¹ 54,049		54,049	151,662		151,662	143,352		143,35
Self-Employment Contributions Act Taxes	¹ 482		400			868			84
Adjustments Attributable to Prior Years	¹ -5,470		-5,470			-5,470	-4,376		-4,37
Total Federal Old-Age and Survivors Insurance Trust Fund	49,061		49,061	147,060		147,060	139,816		139,81
Federal Disability Insurance Trust Fund:						111,000			100,0
Federal Insurance Contributions Act Taxes	¹ 9,179		0 170	25 754		25 754	24 242		24.24
	¹ 82		9,179			25,754	24,343		24,34
Self-Employment Contributions Act Taxes			82			148			14
Adjustments Attributable to Prior Years	¹ -930		-930			-930	-746		-74
Total Federal Disability Insurance Trust Fund	8,331		8,331	24,972		24,972	23,740		23,74
Federal Hospital Insurance Trust Fund:									
Federal Insurance Contributions Act Taxes	¹ 21,854		21,854			60,954			57,04
Self-Employment Contributions Act Taxes	¹ 234					406			4(
Adjustments Attributable to Prior Years	¹ -2,054		-2,054			-2,054	-1,512		-1,51
Total Federal Hospital Insurance Trust Fund	20,034		20,034	59,306		59,306	55,938		55,93
Railroad Retirement:									
Rail Pension and Supplemental Annuity	189	(**)	188	630	(**)	630	653	(**)	65
Social Security Equivalent Account	258	(**)	258	728	(**)	728	739	(**)	73
Total Employment and General Retirement	77,872	(**)	77,872	232,696	(**)	232,696	220,885	(**)	220,88
Unemployment Insurance:						- ,	- /		- /
Deposits by States	298		298	6,598		6,598	6,489		6,48
Federal Unemployment Taxes	46		46						
Railroad Unemployment Taxes	(**)		(**)			29			01
Total Unemployment Insurance	343		343		8	7,329	7,180		7,17
		()	040	7,000	0	1,020	7,100		7,17
Other Retirement:	000		200	074		074	050		0/
Federal Employees' RetirementEmployee Share	368		368			971	852		85
Non-Federal Employees Retirement	2		2			6			
Total Other Retirement	370		370			977	858		85
Total Social Insurance and Retirement Receipts	78,585	(**)	78,585	241,010	8	241,002	228,923	9	228,91
Excise Taxes:	· · · · · · · · · · · · · · · · · · ·						······································		
Miscellaneous Excise Taxes	2,383	163	2,220	9,313	484	8,829	9,296	260	9,03
Airport and Airway Trust Fund	1,117		1,117	2,732		2,732	2,623		2,62
Highway Trust Fund	3,337		3,337	8,188		8,188	7,977		7,97
Black Lung Disability Trust Fund	49		49	120		120	116		11
Total Excise Taxes	6,887	163	6,723	20,353	484	19,869	20,012	260	19,75
Estate and Gift Taxes	2,265	77	2,188	6,242	209	6,033	5,160	244	4,91
Customs Duties	3,021	130			382				
						0,210			0,2
Miscellaneous Receipts:	00.074		00.074	40.400		40.400	05 447		0E 44
Deposit of Earnings, Federal Reserve System	29,271					43,428			25,41
Universal Service Fund	815					2,406			2,34
All Other	3,462				4	,			
Total Miscellaneous Receipts	33,548				4				
Total Receipts	355,173	5,543	349,631	797,939	32,294	765,645	770,502	31,020	739,48
Total On-Budget	297,782	5,543	292,239	625,907	32,294	593,613	606,946	31,020	575,92

1 In accordance with the Social Security Act as amended: Individual Income Taxes, Withheld have been increased and Federal Insurance Contribution Act Taxes decreased by \$3.755 million to correct estimates for the quarter ended December 2014. Individual Income Taxes, Other have been increased and Self-Employment Contribution Act Taxes decreased by \$4.700 million to correct estimates for calendar year 2013 and prior.

Note: Details may not add to totals due to rounding.

... No Transactions

		This Month			Fiscal Year	to Date	FIIUI	Fiscal Year to	Dale
Classification	Gross Outlays	Applicable Receipts	Outlays	Gross Outlays	Applicable Receipts	Outlays	Gross Outlays	Applicable Receipts	Outlays
egislative Branch:									
Senate	76	S (**)	76	234	. 1	234	213	(**)	2
House of Representatives	120) (**)	120	337	· (**)	336	326	(**)	3
Joint Items	1	I	1	4	·	4	4	·	
Capitol Police	24		24	79		79	81		
Congressional Budget Office	3		3	10		10	11		
Architect of the Capitol	47	()	47	¹ 134		133	134		
Library of Congress	45	· · ·	44	146			153		
Government Printing Office	7		7	24		24	26		
Government Accountability Office	42		42	121		121	123		
United States Tax Court	2		4	13		13	12		
Other Legislative Branch Agencies	10	•	10 -3	20	-	20	20		
Proprietary Receipts from the Public Intrabudgetary Transactions			-3	-6		-5 -6	-6		
TotalLegislative Branch	375		372	1,116			1,099		1,0
-		, ,	512	1,110	10	1,100	1,033		
udicial Branch:	-	7	7	04		01	20	•	
Supreme Court of the United States	7	·	7	21		21	20		
Courts of Appeals, District Courts, and Other Judicial Services	706	;	706	1,854		1,854	1,668		1
Other	139		139	231		231	1,000		1,0
Proprietary Receipts from the Public		-	-5	231	36			05	
Intrabudgetary Transactions	-145		-145	-173		-173	-63		
TotalJudicial Branch	708			1,933			1,737		
Department of Agriculture:				-,		.,	.,		-,-
Agricultural Research Service	79)	79	261		261	263		
National Institute of Food and Agriculture:		,	10	201		201	200		
Research and Education Activities	54	1	54	176		176	169		
Extension Activities	37		37	110		110	112		
Other	9		9	23		23	20		
Animal and Plant Health Inspection Service	146		146	414		414	246		2
Food Safety and Inspection Service	83		83	233		233	222		2
Agricultural Marketing Service	117		117	319		319	307		;
Risk Management Agency:									
Administrative and Operating Expenses	7	·	7	22		22	14	·	
Federal Crop Insurance Corporation Fund	964	4 1	964	4,641	221	4,420	4,356	4	4,3
Farm Service Agency:									
Salaries and Expenses	122	2	122	342		342	341		
USDA Supplemental Assistance	(**))	(**)	(**)		(**)	(**)		
Agricultural Disaster Relief Fund	(**))	(**)	(**)		(**)	-1		
Commodity Credit Corporation	2,369	306	2,063	11,873	704	11,168	8,758	1,299	7,4
Tobacco Trust Fund							39		
Agricultural Credit Insurance Fund	5	5 15	-10	14	26	-12	15	35	
Other	3	3	3	7	·	7	14	·	
TotalFarm Service Agency	2,498	3 320	2,178	12,235	730	11,505	9,166	1,335	7,8
Natural Resources Conservation Service:									
Conservation Operations	49)	49	163		163	179		
Farm Security and Rural Investment Programs	506	з	506	1,013		1,013	977	·	9
Other	7	·	7	40	(**)	40	36		
Rural Development	41	I	41	50		50	22		
Rural Housing Service:									
Rural Housing Insurance Fund	24		-12	124			149		
Rental Assistance Program	105		105	318		318	299		
Other	12		12	30		30	33		
Rural Utilities Service:									
Rural Electrification and Telecommunications Fund	14		79	17			68		
Other	60	-	46	159			269		
Foreign Agricultural Service	67		67	251		251	358		:
Food and Nutrition Service:									
Supplemental Nutrition Assistance Program	6,388		6,388	18,922		18,922	19,430		19,4
Child Nutrition Programs	2,425	5	2,425	6,410		6,410	6,111		6,
Special Supplemental Nutrition Program for Women,									
Infants, and Children (WIC)	530		530	1,443		1,443	1,651		1,
Other	35		35	100		100	105		
TotalFood and Nutrition Service	9,378	3	9,378	26,874	·	26,874	27,296		27,

		This Month		Current	Fiscal Year	to Date	Prior Fiscal Year to Date		
Classification	Gross Outlays	Applicable Receipts	Outlays	Gross Outlays	Applicable Receipts	Outlays	Gross Outlays	Applicable Receipts	Outlays
Department of Agriculture: - Continued									
Forest Service:							070		-
National Forest System	116		116	363		363	379		
Capital Improvement and Maintenance	23 136		23	81		81	95 511		5
Wildland Fire Management Forest Service Permanent Appropriations	8		136 8	683 35		683 35	40		
Other	95		95	230		230	231		0
TotalForest Service	378		378	1,392		1,392	1,256		1.0
Other	118		113	344		329	275		
Proprietary Receipts from the Public		400	-136			-281			
Intrabudgetary Transactions	25		-130	41		-201	108		
	14,778		14,332	49,249		47,707	46,199		
TotalDepartment of Agriculture	14,776	440	14,332	49,249	1,342	47,707	40,199	1,900	44,2
Department of Commerce:				70	(++)	70			
Economic Development Administration	20	•	20	76	• • •	76	63		
Bureau of the Census International Trade Administration	156		156	348		348	263		2
National Oceanic and Atmospheric Administration	42 464		42 463	104 1,322		104 1,290	101 1,311		
National Institute of Standards and Technology	464		463	230		230	211		,
National Telecommunications and Information Administration	23		23	230 48		230 48	69		2
Other	14		(**)	127		40 85	87		
Proprietary Receipts from the Public		4	-4		0	-6			
Intrabudgetary Transactions	(**)		(**)	1		1	7		
Offsetting Governmental Receipts		(**)	(**)		4	-1		(**)	(
TotalDepartment of Commerce	801		781	2,255		2,174	2,112		
Department of DefenseMilitary Programs:		*							
Military Personnel:									
Department of the Army	6,578		6,578	17,913		17,913	19,271		19,2
Department of the Navy	4,903		4,903	14,232		14,232	14,705		
Department of the Air Force	3,495		3,495	10,397	·	10,397	10,780		10,7
Defense Agencies				6,870		6,870	6,197	·	6,1
TotalMilitary Personnel	14,976		14,976	49,412		49,412	50,954		50,9
Operation and Maintenance:									
Department of the Army	5,350		5,350	15,137	·	15,137	16,823		16,8
Department of the Navy	4,734		4,734	13,169		13,169	12,910		12,9
Department of the Air Force	4,902		4,902	12,775		12,775	13,039		13,0
Defense Agencies	6,095		6,095	16,234	·	16,234	15,505		15,5
TotalOperation and Maintenance	21,082		21,082	57,315		57,315	58,278		58,2
International Reconstruction and Other Assistance:									
Department of the Army	·····			(**)		(**)	(**)		(
Procurement:									
Department of the Army	1,524		1,524	4,304		4,304	5,138		5,1
Department of the Navy	4,353		4,353	10,681		10,681	10,559		
Department of the Air Force	3,870		3,870	11,046		11,046	10,143		10,1
Defense Agencies	635	i	635	1,569		1,569	2,080		2,0
TotalProcurement	10,382		10,382	27,600		27,600	27,921		27,9
Research, Development, Test, and Evaluation:									
Department of the Army	655	i	655	1,976		1,976	1,726		1,7
Department of the Navy	1,407		1,407	3,658		3,658	3,841		
Department of the Air Force	2,939		2,939	5,612		5,612	5,657	·	5,6
Defense Agencies	1,689		1,689	3,990		3,990	3,680		3,6
TotalResearch, Development, Test, and Evaluation	6,690		6,690	15,236		15,236	14,904	·	14,9
Military Construction:									
Department of the Army	242		242	856		856	704	·	7
Department of the Navy	131		131	391		391	530		
Department of the Air Force	87		87	259		259	220		-
Defense Agencies	240)	240	666		666	849		8
TotalMilitary Construction	700		700	2,173		2,173	2,303		2,3
Family Housing:									
Department of the Army	22		22	80		80	117		1
Department of the Navy	25		25	75		75	76		
Department of the Air Force	22		22	68		68	69		
Defense Agencies	4		4	119		119	20		
Revolving and Management Funds:		. /							

Classification		This Month			t Fiscal Year	to Date	-	o Date	
Classification	Gross Outlays	Applicable Receipts	Outlays	Gross Outlays	Applicable Receipts	Outlays	Gross Outlays	Applicable Receipts	Outlays
epartment of DefenseMilitary Programs: - Continued									
Department of the Navy	4		4	97	,	97	174		1
Defense Agencies:			-	51		57	17-1		
Working Capital Fund	962	,	962	871		871	-287		-2
Other	33		33	70		70	-207		-2
Allowances	-4		-4	4		4	(**)		(
Trust Funds:	-4	•	-4	4	• •••••	4	()		(
Department of the Army	(**)	1	(**)	3		3	1		
Department of the Navy	2		2	6		6	6		
Department of the Air Force	(**)		(**)	g		9	11		
Defense Agencies	16	•	16	59		59	49	. ,	
Proprietary Receipts from the Public:			10	00		55			
Department of the Army		. 526	-526		11	11		582	-5
Department of the Navy			-520		<u></u>	68		40	-J -
		0	-14		10	18		-119	1
Department of the Air Force	•••••	110				-182			
Defense Agencies		. 113	-113		. 182	-162		195	-1
Intrabudgetary Transactions:				404		404	-		
Department of the Army	-38		-38	121		121	3		
Department of the Navy	-35		-35	-34		-34	-59		-
Department of the Air Force	-43		-43	72		72			
Defense Agencies	-64	• •••••	-64	-64	• •••••	-64	38		
Offsetting Governmental Receipts:									
Department of the Army					(**)	(**)		(**)	(
TotalDepartment of DefenseMilitary Programs	54,735	661	54,075	153,292	86	153,206	154,635	679	153,9
epartment of Education:					:				
Office of Elementary and Secondary Education:									
Accelerating Achievement and Ensuring Equity	1,710		1,710	4,112		4,112	3,749		3,7
Impact Aid	43		43	281		281	323		3
Education Improvement Programs	410		410	1,131		1,131	1,009		1,0
State Fiscal Stabilization Fund, Recovery Act							253		2
Other	37	,	 37	92		 92	79		2
TotalOffice of Elementary and Secondary Education	2,200		2,200	5,617		5,617	5,412		5,4
· ·			· · · · · · · · · · · · · · · · · · ·						
Office of Innovation and Improvement	129		129	373		373	369		3
Office of English Language Acquisition Office of Special Education and Rehabilitative Services:	84		84	208		208	149		1
Special Education	935		935	2,750		2,750	2,812		2,8
Rehabilitation Services and Disability Research	304		304	798		798	927		9
Special Institutions for Persons with Disabilities	ç		9	49		49	43		
Office of Vocational and Adult Education	132		132	382		382	395		3
Office of Postsecondary Education:					·				
Higher Education	183		183	538		538	539		5
Other	(**)	(**)	-1	42	2 3	38	45	4	
TotalOffice of Postsecondary Education	183		183	580	3	576	584	4	5
Office of Federal Student Aid:									
Student Financial Assistance	1,072	,	1,072	5,504		5,504	5,846		5,8
Student Aid Administration	107		1072	351		3,504	303		3,0
Federal Family Education Loans	-31		-31	-96 2		-96	-66 2		-
Other	(**)		(**)			(**)			
TotalOffice of Federal Student Aid	1,148		1,148	5,761		5,759	6,084		,
Institute of Education Sciences	48		48	119		119	141		1
Departmental Management	46	;	46	132	!	132	130		1
Other							(**)		
Proprietary Receipts from the Public		. 186	-186		2,761	-2,761		1,509	-1,5
ntrabudgetary Transactions	33		33	32		32	-7		
TotalDepartment of Education	5,250	187	5,063	16,799	2,767	14,032	17,040	1,515	15,5
epartment of Energy:			.,	,,		,	,	,	
National Nuclear Security Administration:	~			070		070	00.4		
Naval Reactors	94		94	270		270	234		2
Weapons Activities	711		711	2,018		2,018	1,895		1,8
Defense Nuclear Nonproliferation	137		137	431		431	425		4
Other	26		26	93		93	81		
Environmental and Other Defense Activities:									
Defense Environmental Cleanup	507		507	1,342		1,342	1,288		1,2

01		This Month			t Fiscal Year	to Date	-	Fiscal Year to	Date
Classification	Gross Outlays	Applicable Receipts	Outlays	Gross Outlays	Applicable Receipts	Outlays	Gross Outlays	Applicable Receipts	Outlays
epartment of Energy: - Continued									
Other Defense Activities	78	3	78			221	203		2
Defense Nuclear Waste Disposal	1		1	2		2	2		
Energy Programs:									
Science	409		409			1,302			1,2
Energy Supply	120		120			343			4
Energy Efficiency and Renewable Energy	156		156			436			4
Fossil Energy Research and Development	44		44	140)	140	237		2
Uranium Enrichment Decontamination and Decommissioning	40	, ,	40	104		104	1.40	`	
Fund Advanced Technology Vehicles Manufacturing Loan Program	42 (**)		42 (**)	181 1		181 1	140		
Title 17 Innovative Technology Loan Guarantee Program	4		4			7			
Other	92		89			245			:
TotalEnergy Programs	868					2,656			2,7
Power Marketing Administration	424		151	1,024		120	1,093		
Departmental Administration	424		18			00			2
Proprietary Receipts from the Public			-89		=	-528		0.47	-2
Intrabudgetary Transactions	-101		-101	-377		-377	-363		-3
TotalDepartment of Energy	2,764		2,399			6,331	7,699		6,5
epartment of Health and Human Services:			2,000	.,	*,+++	3,001	7,033	.,	0,0
Food and Drug Administration	221	1	221	535	j 2	533	499) 2	4
Health Resources and Services Administration	894		894			2,503	2,304		2,3
Indian Health Service	262		262			915			2,0
Centers for Disease Control and Prevention	516		516			1,693	1,683		1,6
National Institutes of Health	2,380		2,380			6,935			7,1
Substance Abuse and Mental Health Services Administration	307		307	812		812			7
Agency for Healthcare Research and Quality	7		7	32	2	32	35	5	
Centers for Medicare and Medicaid Services:		:						:	
Grants to States for Medicaid	32,335	;	32,335	91,388	3	91,388	84,228	3	84,2
Payments to Health Care Trust Funds	25,948	3	25,948	75,464	·	75,464	66,706	i	66,7
Children's Health Insurance Fund	1,090)	1,090	3,052	2	3,052	2,192	2	2,1
State Grants and Demonstrations	61		61	167	·	167	134	l	1
Federal Hospital Insurance Trust Fund:									
Benefit Payments	23,529)	23,529	67,758	3	67,758	65,421		65,4
Administrative Expenses	265	5	265	1,015		1,015	1,703	3	1,7
TotalFederal Hospital Insurance Trust Fund	23,795	;	23,795	68,773	3	68,773	67,124	·	67,1
Health Care Fraud and Abuse Control	111		111	340)	340	375	i	3
Federal Supplementary Medical Insurance Trust Fund:									
Benefit Payments	24,236	;	24,236	70,013	3	70,013	66,407	·	66,4
Administrative Expenses	271		271	925	5	925	1,232	2	1,2
Medicare Prescription Drugs:									
Benefit Payments	5,122		5,122			27,631	22,060		22,0
Administrative Expenses	9		9	35	j <u></u>	35	133	3	1
TotalFederal Supplementary Medical Insurance Trust									
Fund	29,638		29,638			98,605	89,832		89,8
Other	618	3	618	1,665	i	1,665	2,081		2,0
TotalCenters for Medicare and Medicaid Services	113,597	·	113,597	339,454	·	339,454	312,673	3	312,6
Administration for Children and Families:									
Temporary Assistance for Needy Families	1,387	·	1,387	3,745	;	3,745	3,730)	3,7
Contingency Fund	32	2	32	41		41	69)	
Payments to States for Child Support Enforcement and									
Family Support Programs	326	i	326	823	3	823	768	3	7
Low Income Home Energy Assistance	448	3	448	986	i	986	1,057	·	1,0
Refugee and Entrant Assistance	152		152			344			:
Child Care Entitlement to States	220)	220	624	۰	624	722		-
Payments to States for the Child Care and Development									
Block Grant	164		164			485			4
Social Services Block Grant	102	,	102			370	407		
Children and Families Services Programs	928	3	928	2,604	•	2,604	2,615)	2,6
Payments to States for Foster Care and Adoption	647	,	617	1 000		1 000	1 650	2	1 /
Assistance Other	617 50		617 50			1,839 133	1,658 135		1,6 1
TotalAdministration for Children and Families	4,428		4,428	11,993		11,993	11,944	· · · · ·	11,9

		This Month			Fiscal Year	to Date		Fiscal Year to	Date
Classification	Gross Outlays	Applicable Receipts	Outlays	Gross Outlays	Applicable Receipts	Outlays	Gross Outlays	Applicable Receipts	Outlays
Department of Health and Human Services: - Continued									
Administration for Community Living	170)	170	490		490	382	2	3
Departmental Management	297	·	297	601		601	820)	8
Other	123	3	123	87	·	87	186	i	1
Proprietary Receipts from the Public		. 9,702	-9,702		25,234	-25,234		. 21,099	-21,0
Intrabudgetary Transactions:									
Payments for Health Insurance for the Aged:									
Federal Supplementary Medical Insurance Trust Fund Payments for Tax and Other Credits:	-25,948	3	-25,948	-75,462		-75,462	-66,701		-66,7
Federal Hospital Insurance Trust Fund Other	-8 372		-8 372	-20 436		-20 436	-7 -31		-
TotalDepartment of Health and Human Services	97,618	9,703	87,915	291,005	25,237	265,769	272,478	21,101	251,3
Department of Homeland Security:								:	
Departmental Management and Operations	122	2	122	298		298	232	2	2
Citizenship and Immigration Services	282	2	282	808		808	761		7
United States Secret Service	174	ı	174	481		481	419)	4
Transportation Security Administration	718	3	718	1,479		1,479	1,093	3	1,0
Immigration and Customs Enforcement	487	7	487	1,504	·	1,504	1,420)	1,4
U.S. Customs and Border Protection	1,006	5 1	1,005	2,937	2	2,935	2,861	1	2,8
United States Coast Guard	1,040		1,040	2,855		2,855	3,011		3,0
National Protection and Programs Directorate	147		147	371		371	324	·	3
Federal Emergency Management Agency:									
State and Local Programs	121	·	121	639		639	779)	7
Firefighter Assistance Grants	45	5	45	141		141	159)	1
Disaster Relief	682		682	1,554		1,554	2,215		2,2
National Flood Insurance Fund	92		9	244		-39	192		-2
Other	125		125	335		335	303		3
TotalFederal Emergency Management Agency	1,065	5 84	982	2,913	284	2,629	3,649	442	3,2
Science and Technology	68	3	68	199		199	211		2
Domestic Nuclear Detection Office	10)	10	30		30	75	;	
Other	49		49	107		107	98		
Proprietary Receipts from the Public			-102			-313			-
Intrabudgetary Transactions	-62		-62	-58		-58	5		
Offsetting Governmental Receipts		. 837	-837		2,270	-2,270		. 1,891	-1,8
TotalDepartment of Homeland Security	5,106	5 1,023	4,083	13,922	2,869	11,053	14,157	2,403	11,7
Department of Housing and Urban Development:									
Public and Indian Housing Programs:									
Tenant Based Rental Assistance	1,615	5	1,615	4,803		4,803	4,405	;	4,4
Housing Certificate Fund	17		17	53		53	71		
Public Housing Capital Fund	216		216	567		567	518		5
Public Housing Operating Fund	346	3	346	1,097	·	1,097	1,110)	1,1
Revitalization of Severely Distressed Public Housing									
(Hope VI)	3		3			14	20		
Native American Housing Block Grant	64		64	146		146	131		1
Other	12		12			34	11		
TotalPublic and Indian Housing Programs	2,272	2	2,272	6,715		6,715	6,266	·	6,2
Community Planning and Development:									
Housing Opportunities for Persons with AIDS	22		22			67	66		
Community Development Fund	608		608	1,742		1,742	1,672		1,6
Home Investment Partnership Program	110		110	280		280	326		3
Neighborhood Stabilization Program	3		3			7			
Homeless Assistance Grants	171		171	480		480	480		4
Other	019	<u>`</u>	5	2 502		2 502	24		2.5
TotalCommunity Planning and Development	918	3	918	2,592		2,592	2,589		2,5
Housing Programs:									
Credit Accounts:				~-		~=	~~		
FHA-Mutual Mortgage Insurance Fund, Program Account	11		11	25		25			
FHA-Mutual Mortgage Insurance Capital Reserve Account	-643	3	-643	-2,185		-2,185	-3,098	3	-3,0
FHA-Mutual Mortgage and Cooperative Housing Insurance		,	(47)						
Fund, Liquidating Account	3		(**)	10		2			
FHA-General and Special Risk Fund, Liquidating Account	11	30	-19	28	70	-42	17	48	-
Housing for the Elderly or Handicapped Fund,	-16	5 13	-29	-32	55	-87	1	400	
Liquidating Account	-16	, 13	-29	-32	55	-0/		138	-1

Classification	-	This Month			Fiscal Year	to Date		iscal Year to	Date
Classification	Gross Outlays	Applicable Receipts	Outlays	Gross Outlays	Applicable Receipts	Outlays	Gross Outlays	Applicable Receipts	Outlays
epartment of Housing and Urban Development: - Continued									
HUD Project-Based Rental Assistance	872		872	2,613		2,613	2,521		2,5
Housing for the Elderly	56		56	170		170	199		
Housing for Persons with Disabilities	13		13	46		46	52		
Other Assisted Housing Programs	18		18	55		55	73		
Other	4		3	15		9	19		
TotalHousing Programs	329	46	283	744	138	606	-177	209	-3
Government National Mortgage Association:									
Guarantees of Mortgage-Backed Securities	3	. ,	3	12	. ,	12	8	()	
Management and Administration	133		133	372		372	413		
Other	16		16	49		49	54		
Proprietary Receipts from the Public:			1.4		400	100		101	
FHA-General and Special Risk Fund Other		44 25	-44 -25			-128 -44		121 18	-
	-2		-25	4		-44	2		
Intrabudgetary Transactions Offsetting Governmental Receipts			-2 -1		0	-3			
		-		40.400			0.455		
TotalDepartment of Housing and Urban Development	3,669	115	3,554	10,488	313	10,175	9,155	350	8,
epartment of the Interior:									
Land and Minerals Management:									
Bureau of Land Management:									
Management of Lands and Resources	77		77	224		224	214		:
Other	27		25	70		-33	99	13	
Bureau of Ocean Energy Management Office of Surface Mining Reclamation and Enforcement	8 87		8 87	18 187		18 187	6 200		
TotalLand and Minerals Management	200		198	499		397	519		
	200	2	190	493	102	391	519	13	
Water and Science:									
Bureau of Reclamation: Water and Related Resources	63		63	193		193	149		
Other	15		-13	193		35	149		
Central Utah Project	1		-13	2		2	(**)		
United States Geological Survey	102		102	280		280	269		:
TotalWater and Science	180		152	585		511	520	72	
Fish and Wildlife and Parks:									
United States Fish and Wildlife Service	241		241	631		631	567		
National Park Service	254		254	724		724	764		
TotalFish and Wildlife and Parks	495		495	1,356		1,356	1,331		1,:
Indian Affairs:				.,		.,	.,		.,.
Bureau of Indian Affairs and Bureau of Indian Education	130	(**)	130	380	(**)	380	443	(**)	
TotalIndian Affairs	130	. ,	130	380		380	443	. ,	
Departmental Offices:		()			()			()	
Mineral Leasing and Associated Payments	93	1	93	556		556	741		
Other	40		40	137		137	254		:
Insular Affairs	22		22			128	119		
Office of the Special Trustee for American Indians	22		22			58	55		
Department-Wide Programs	96		96	366		366	276		:
TotalDepartmental Offices	272		272	1,244		1,244	1,445		1,4
Other	22		22	· · · · · · · · · · · · · · · · · · ·		60	49		,
Proprietary Receipts from the Public		004	-331		4 000	-1,292		4 = 4 4	-1,
Intrabudgetary Transactions	1		1	-21		-21	-4		-,
TotalDepartment of the Interior	1,300		939	4,103		2,634	4,303		2,
				-,100		2,004	-,000	1,700	 ,
epartment of Justice: General Administration	82		82	305		305	207		:
Legal Activities and U.S. Marshals:	02		02	303		303	207		
General Legal Activities	60	1	60	219		219	179		
United States Attorneys	154		154	448		448	424		
United States Marshals Service	127		127	275		275	285		
Assets Forfeiture Fund	80		80	338		338	203		
Other	188		188	415		415	482		
Federal Bureau of Investigation	659		659	2,007		2,007	1,894		1,
Drug Enforcement Administration	185		185	571		571	530		.,
Bureau of Alcohol, Tobacco, Firearms, and Explosives	101		101	302		302	267		
Federal Prison System	591		559	1,720		1,627	1,772		
Office of Justice Programs:				.,. 20		,	, -		

		This Month			Fiscal Year	to Date	Prior Fiscal Year to Date		
Classification	Gross Outlays	Applicable Receipts	Outlays	Gross Outlays	Applicable Receipts	Outlays	Gross Outlays	Applicable Receipts	Outlays
Department of Justice: - Continued									
State and Local Law Enforcement Assistance	96	i	96	415		415	403		4
Community Oriented Policing Services	g		9	46		46	62		
Crime Victims Fund	79)	79	172		172	144		1
Other	42		42	211		211	245		2
Other	121		121	193		193	150		1
Proprietary Receipts from the Public		. 544	-544		910	-910		921	-9
Intrabudgetary Transactions	-273		-273	-300		-300	-1,004		-1,0
Offsetting Governmental Receipts		. 41	-41		104	-104		109	-1
TotalDepartment of Justice	2,302	617	1,684	7,338	1,106	6,232	6,317	1,128	5,1
Department of Labor:								:	
Employment and Training Administration:									
Training and Employment Services	276	i	276	759		759	759		7
Office of Job Corps	147		147	419		419	418		4
Community Service Employment for Older Americans	41		41	107		107	110		1
Federal Unemployment Benefits and Allowances	44		44	107		107	138		
Federal Additional Unemployment Compensation				100		105	100		
Program-Recovery Act	-2	,	-2	-3		-3	-1		
State Unemployment Insurance and Employment Service	-2		-2		• •••••				
Operations	66	:	66	-264		-264	-348		-:
Payments to the Unemployment Trust Fund	30		30	-204		-204	61		-,
Program Administration	6			20		20	21		
			0	20		20	21		
Unemployment Trust Fund:									
Federal-State Unemployment Insurance:									
State Unemployment Benefits	3,081		3,081	7,406		7,406	7,425		7,4
State Administrative Expenses	258		258	1,111		1,111	1,281		1,2
Federal Administrative Expenses	56		56	76		76	93		
Other	(**)		(**)	38		38	56		
TotalUnemployment Trust Fund	3,395		3,395	8,631		8,631	8,855		8,8
Other	34		34	114		114	114		1
TotalEmployment and Training Administration	4,037		4,037	9,924		9,924	10,127		10,1
Pension Benefit Guaranty Corporation	509		499	1,524		-4,400	1,522		-1,7
Employment Standards Administration	(**)		(**)	(**)		(**)	(**)		
Office of Workers' Compensation Programs:				= 1 0		= 10			
Special Benefits	248		248	-712		-712	-693		-6
Energy Employees Occupational Illness Compensation Fund	96		96	258		258	258		2
Special Benefits for Disabled Coal Miners	9		9	26		26	30		
Black Lung Disability Trust Fund	17		17	35		35	56		
Other	35		35	90		90	90		
Wage and Hour Division	18		18	54		54	54		
Occupational Safety and Health Administration	44		44	119		119	124		1
Mine Safety and Health Administration	27		27	78		78	82		
Bureau of Labor Statistics	45	;	45	111		111	127		
Departmental Management	58		58	221		221	164		1
Other	23	۰	23	67	·	67	71		
Proprietary Receipts from the Public		. 1	-1		(**)	(**)		-3	
Intrabudgetary Transactions	-123		-123	-167	·	-167	-191		-1
TotalDepartment of Labor	5,042	10	5,032	11,628	5,924	5,704	11,819	3,283	8,5
Department of State:				· · · · · · · · · · · · · · · · · · ·		-			
Administration of Foreign Affairs:									
Diplomatic and Consular Programs	753	1	753	2,158		2,158	1,826		1,8
Educational and Cultural Exchange Programs	51		51	2,150		2,130	1,820		1,0
Embassy Security, Construction, and Maintenance	109		109	517		517	526		į
Foreign Service Retirement and Disability Fund	78	•	78	237		237	228		
Other	149		149	237		237	485		4
TotalAdministration of Foreign Affairs	1,140		1,149	3,342		3,342	3,229		3,2
-									
International Organizations and Conferences	210		210	796		796			1,
Global Health and Child Survival	487		487	2,032		2,032	1,567		1,
Migration and Refugee Assistance	89		89	425		425	641		(
International Narcotics Control and Law Enforcement	104		104	261		261	327		:
Andean Counterdrug Programs	(**)		(**)	(**)		(**)	5		
Other	34		34	112		112	109		1
Proprietary Receipts from the Public		-14	14		57	-57		30	
Intrabudgetary Transactions	88		88	58		58	-36		

Olean Minetier		This Month			Fiscal Year	to Date	Prior I	Date	
Classification	Gross Outlays	Applicable Receipts	Outlays	Gross Outlays	Applicable Receipts	Outlays	Gross Outlays	Applicable Receipts	Outlays
Department of Transportation:	·								
Office of the Secretary	71		71	234		234	173		1
Federal Aviation Administration: Operations	139)	139	551		551	705		7
Airport and Airway Trust Fund:									
Grants-In-Aid for Airports	262		262	980)	980	888		8
Facilities and Equipment	234		234	608		608			6
Research, Engineering, and Development	5		5	32		32	33		
Trust Fund Share of FAA Operations	600		600	1,600		1,600	1,500		1,5
TotalAirport and Airway Trust Fund	1,102		1,102	3,220		3,220	3,042		3,0
Other	7	· 1	6	-11	7	-18	-13	-20	
TotalFederal Aviation Administration	1,248	1	1,247	3,760	7	3,753	3,734	-20	3,7
Federal Highway Administration:	, -		,	-,		-,	-, -		- /
Highway Trust Fund:									
Federal-Aid Highways	3,281		3,281	10,017	·	10,017	10,485		10,4
Other	(**)		(**)	(**)		(**)	1		,
Highway Infrastructure Investment, Recovery Act							23		
Other Programs	28		28	73		73			1
TotalFederal Highway Administration	3,308		3,308	10,091		10,091	10,686		10,6
Federal Motor Carrier Safety Administration	42		42	131		131	133		1
National Highway Traffic Safety Administration	136		136	292		292			2
Federal Railroad Administration:		:			:				
Operating Subsidy Grants to the National Railroad									
Passenger Corporation	49)	49	49)	49	67		
Capital and Debt Service Grants to the National Railroad	10		10	10		10	01		
Passenger Corporation	257	,	257	347	,	347	293		2
Capital Assistance for High Speed Rail Corridors and									
Intercity Passenger Rail Service	251		251	411		411	191		1
Other	45	i	45	107	·	107	92		
TotalFederal Railroad Administration	602		602	914		914	642		6
Federal Transit Administration:									
Formula Grants	1		1	7	·	7	12		
Capital Investment Grants	156	i	156	373		373	436		4
Transit Formula Grants	1,194		1,194	2,429		2,429	1,918		1,9
Transit Capital Assistance, Recovery Act	·····			(**)		(**)	33		
Other	140)	140	241		241	114		1
TotalFederal Transit Administration	1,491		1,491	3,051		3,051	2,513		2,5
Maritime Administration	48	(**)	48	124	(**)	124	102	4	
Other	36	8	29	99	10	89	83	4	
Proprietary Receipts from the Public		. 9	-9		. 56	-56		17	-
Intrabudgetary Transactions:									
Other	(**)		(**)	(**)		(**)	(**)		(
Offsetting Governmental Receipts	·····	(**)	(**)		(**)	(**)		(**)	(
TotalDepartment of Transportation	6,983	18	6,966	18,696	74	18,622	18,332	5	18,3
Department of the Treasury:		:						:	
Departmental Offices:									
Exchange Stabilization Fund	·····	-3	3	6	5 18	-12		1	
Grants for Specified Energy Property in Lieu of Tax									
Credit	8		8	42	!	42	738		7
Housing and Economic Recovery Programs	·····			1		1	(**)		(
Troubled Asset Relief Program	312		312			1,031	1,178		1,1
Other	106		106	370		370	489		4
Bureau of the Fiscal Service:									
Payment to the Resolution Funding Corporation				662		662			6
Financial Agent Services	50		50	157		157			1
Claims, Judgements, and Relief Acts	74		74	592		592			1,2
Other	1,152		1,152	2,953			296		
TotalBureau of the Fiscal Service	1,277		1,277	4,364		,			,
Federal Financing Bank	-183		-183	-289		-289	-228		-2
Alcohol and Tobacco Tax and Trade Bureau:									
Salaries and Expenses	8		8			25			
Internal Revenue Collections for Puerto Rico	23		23	67		67	67		

Classification		This Month			Current Fiscal Year to Date			Prior Fiscal Year to		
Classification	Gross Outlays	Applicable Receipts	Outlays	Gross Outlays	Applicable Receipts	Outlays	Gross Outlays	Applicable Receipts	Outlays	
epartment of the Treasury: - Continued										
Bureau of Engraving and Printing	-45		-45	-62		-62	-74	ł	-	
United States Mint	222	189	34	766	5 794	-28	790) 899	-1	
Internal Revenue Service:										
Taxpayer Services	165		165	479		479	470)	4	
Enforcement	357		357	1,103		1,103	1,102	2	1,1	
Operations Support	312		312	996	;	996	974	۹	g	
Build America Bond Payments, Recovery Act	677		677	1,221		1,221	698	3	6	
Refundable Premium Tax Credits and Cost Sharing	2.007		0.007	7 6 40		7 5 4 0	E 450	`	E /	
Reductions Payment Where Earned Income Credit Exceeds Liability for	2,987		2,987	7,540		7,540	5,450)	5,4	
Tax	30		30	54		54	-32	2		
Payment Where Child Tax Credit Exceeds Liability for Tax	14		14	61		61	49			
Payment Where American Opportunity Tax Credit Exceeds						0.				
Liability for Tax	-5		-5	-1		-1	(**))		
Refunding Internal Revenue Collections, Interest	93		93	671		671	279		2	
Other	232		232	393		393	341		3	
TotalInternal Revenue Service	4,862		4,862	12,517		12,517	9,331		9,3	
Comptroller of the Currency	78	2	76	250	10	240	242	2 449	-2	
Interest on the Public Debt:										
Interest on Treasury Debt Securities (Gross):										
Public Issues (Accrual Basis)	20,956		20,956	59,320		59,320	58,181		58,1	
Special Issues (Cash Basis)	64,723		64,723	64,540		64,540	60,409		60,4	
TotalInterest on Treasury Debt Securities (Gross)	85,679		85,679	123,860		123,860	118,589		118,5	
TotalInterest on the Public Debt	85,679		85,679	123,860		123,860	118,589)	118,5	
Other	10		10	28		28	22			
Proprietary Receipts from the Public		0.400	-3,109			-3,191			-8,3	
Intrabudgetary Transactions	-61		-61	-843		-843	-553		-5	
TotalDepartment of the Treasury	92,297		89,000	142,133		138,118	132,992		123,2	
				142,100		100,110	102,001			
Department of Veterans Affairs: Joint DOD-VA Medical Facility Demonstration Fund	36		36	91		91	84	1		
Veterans Health Administration:	50		50	31		31	-0-	+		
Veterans Choice Fund, Veterans Health Administration	190		190	842		842	(**))		
Medical Services	5,010		5,010	12,396		12,396	11,448		11,4	
Medical Support and Compliance	649		649	1,529		1,529	1,373	3	1,3	
Medical Facilities	475		475	1,280		1,280	1,209)	1,2	
Other	117	41	76	314	113	201	314	l 110	2	
Benefits Programs:										
Public Enterprise Funds:										
Housing Accounts	1	1	-1	1	3	-2	1	4		
Other	84	80	3	236	5 221	15	246	6 225		
Compensation and Pensions	12,441		12,441	25,350		25,350	23,475	5	23,4	
Readjustment Benefits	1,600		1,600	4,334		4,334	3,915		3,9	
Veterans Housing Benefit Program Fund	·····			20)	20	85	5		
Insurance Funds:			• -	0			a : -			
National Service Life	82		82	216		216	248		2	
Veterans Special Life	16		-29	42		-5	40	•		
Other TotalBenefits Programs	14,225		2 14,099	30,205		6 29,934	28,016		27,7	
-	14,223	120	14,099	30,200	271	29,934	20,010	201		
Departmental Administration:	445		445	070		070				
Construction	115		115	973		973	554	-	5	
Information Technology Systems General Operating Expenses	349 318		349 318	1,059 744		1,059 744	865 669		8	
Other	113		113	459		459	324		3	
Proprietary Receipts from the Public:	113		113	408		409	324	ł		
National Service Life		7	-7		. 18	-18		. 22		
Other		000	-296			-1,034		000	-8	
Intrabudgetary Transactions			-230	10		10				
TotalDepartment of Veterans Affairs	21,600		21,131	49,901		48,465	44,861		43,5	
-	21,000	-03	21,131	-+3,301		-10,-105		1,505		
Corps of Engineers: Construction	220		220	-10	1	-10	530)	5	
Operation and Maintenance	220		220	-10		-10	753		5	
operation and maintenance	200		200	740		/40	753	3		

Classification		This Month			t Fiscal Year			Date	
Classification	Gross Outlays	Applicable Receipts	Outlays	Gross Outlays	Applicable Receipts	Outlays	Gross Outlays	Applicable Receipts	Outlays
Corps of Engineers: - Continued									
Rivers and Harbors Contributed Funds	37		37	120)	120	105		1(
Other	84		84	455	;	455	487		48
Proprietary Receipts from the Public		00	-39		400	-109			-33
Intrabudgetary Transactions	-1		-1	(**)		(**)	1		
TotalCorps of Engineers	634	39	596	1,455	5 109	1,347	2,069	336	1,7
Other Defense Civil Programs:					:				
Military Retirement:									
Payment to Military Retirement Fund				79,289)	79,289	75,562		75,5
Military Retirement Fund	9,122		9,122	18,653	3	18,653	18,300		18,3
Retiree Health Care:									
Payment to Department of Defense Medicare-Eligible									
Retiree Health Care Fund				3,324	۰ ۱	3,324	4,005	·	4,0
Department of Defense Medicare-Eligible Retiree Health									
Care Fund	570)	570	2,463	3	2,463	2,458		2,4
Educational Benefits	29)	29	98	3	98	113	۰	1
Other	18		18			51	58		
Proprietary Receipts from the Public			-1			-4			
Intrabudgetary Transactions	79		79			-83,282			-78,4
TotalOther Defense Civil Programs	9,819) 1	9,818	20,596	5 4	20,592	22,036	5	22,0
nvironmental Protection Agency:									
Science and Technology	55	5	55	181		181	170)	1
Environmental Programs and Management	208	3	208	602		602	587	,	5
State and Tribal Assistance Grants	412		412	1,371		1,371	1,398		1,3
Payment to the Hazardous Substance Superfund							249)	2
Hazardous Substance Superfund	122	2	122	313	3	313	292	!	2
Other	34		29	5	5 6	-2		10	
Proprietary Receipts from the Public	·····	. 7	-7		. 8	-8			
Intrabudgetary Transactions	-17		-17	24		24	-174		-1
Offsetting Governmental Receipts						-4			
TotalEnvironmental Protection Agency	814	13	801	2,496	5 19	2,477	2,546	30	2,5
executive Office of the President:									
The White House	6		6			15			
Office of Management and Budget	10		10			24			
Unanticipated Needs	2		2			5			
Other	21		21	56		56	53		
Proprietary Receipts from the Public		()	(**)		. ,	(**)		. ,	
Intrabudgetary Transactions	(**)		(**)	(**)		(**)	(**)		(
TotalExecutive Office of the President	39) (**)	39	100) (**)	100	89	(**)	
General Services Administration:									
Real Property Activities	13		13			-122			-1
Supply and Technology Activities	159		159			66			-1
General Activities	38		38			74			
Proprietary Receipts from the Public						-59			-
Intrabudgetary Transactions	(**)		(**)	-4		-4	()		
TotalGeneral Services Administration	210	32	178	15	59	-44	-222	11	-2
nternational Assistance Programs:									
Millennium Challenge Corporation	73	3	73	211		211	218	s (**)	2
International Security Assistance:									
Foreign Military Financing Program	111		111	1,225	;	1,225	1,273		1,2
Economic Support Fund	826	i	826	1,614	۰	1,614	1,904		1,9
Other	89		88						2
TotalInternational Security Assistance	1,026	5 1	1,025	3,080) 7	3,073	3,410	6	3,4
Multilateral Assistance:								*	
Other	18	3	18	334	۰	334	684		6
TotalMultilateral Assistance	18		18			334			6
Agency for International Development:									
Development Assistance Program	208		208	595		595	659		
Assistance for Europe, Eurasia and Central Asia	208		208			595			6
International Disaster Assistance	112		5 112			587	40 646		6
Operating Expenses	112		112			289			2
Other	22		22			-294	270		4
Proprietary Receipts from the Public		(**)	(**)	-294		-294			
Intrabudgetary Transactions			1			-1	4		
initial addition of the second s) (**)					4		

01!!!!!		This Month			Fiscal Year	to Date		iscal Year to	Date
Classification	Gross Outlays	Applicable Receipts	Outlays	Gross Outlays	Applicable Receipts	Outlays	Gross Outlays	Applicable Receipts	Outlays
nternational Assistance Programs: - Continued									
Overseas Private Investment Corporation:									
Overseas Private Investment Corporation Accounts	8	6	2	24	39	-16	19	40	-
Proprietary Receipts from the Public		36	-36		. 55	-55		52	-
TotalOverseas Private Investment Corporation	8	42	-34	24	94	-71	19	92	-
Peace Corps	33	1	32	89	1	87	90	1	
International Monetary Programs	-91		-91	118		118	327		3
Military Sales Program:									
Foreign Military Sales Trust Fund	3,634		3,634	7,787		7,787	6,493		6,4
Other	, 1		1	6		-151	15		
Proprietary Receipts from the Public		3,097	-3,097		8,201	-8,201		6,297	-6,2
Other	10	(**)	10	28	s (**)	28	29	1	
TotalInternational Assistance Programs	5,181		2,041	12,868		4,407	13,006	6,411	6,5
lational Aeronautics and Space Administration:			2,041		0,401	-,-01	10,000		
Science	447		447	1,323		1,323	1,343		1,3
Aeronautics	447		447	147		1,323	1,343		1,3
Exploration	923		49 923	1,621		1,621	1,502		1,5
Cross Agency Support	923		923	671		671	701		7
Space Operations	503		225 503	1,051		1,051	1,048		1,0
Other	119		119	331		331	337		3
Proprietary Receipts from the Public		(++)	(**)			-1		(++)	(
Intrabudgetary Transactions	(**)		(**)	(**)		(**)	(**)		
TotalNational Aeronautics and Space Administration	2,266		2,265	5,144		5,143	5,075		(5,0
-	2,200	()	2,205	3,144		5,145	5,075	()	
lational Science Foundation:	400		400	4.057		4.057	4.450		
Research and Related Activities	402		402	1,257		1,257	1,150		1,1
Education and Human Resources	61		61	216		216	187		1
Other	48		48	121	<u>^</u>	121	129		1
Proprietary Receipts from the Public TotalNational Science Foundation	511	1	-1 510	1,594		-6 1,589	1,466		- 1,4
		I	310	1,534	. 0	1,309	1,400		1,4
Office of Personnel Management:									
Government Payment for Annuitants, Employees Health and	070		070	0.045		0.045	0.000		0.0
Life Insurance Benefits	972		972			2,945	2,869		2,8
Civil Service Retirement and Disability Fund	6,832		6,832	20,655		20,655	20,123		20,1
Employees Life Insurance Fund	232		-85	717	,	-423	695		-4
Employees and Retired Employees Health Benefits Fund	4,537		113			90	12,301	-	7
Other	13		13			54			:
Proprietary Receipts from the Public		1	-1		. 2	-2		2	
Intrabudgetary Transactions: Postal Service Contributions	751		751	751		751	765		7/
	-751		-751	-751		-751	-765		-7
Civil Service Retirement and Disability Fund: Other			1	-11		11	11		
TotalOffice of Personnel Management	-4		-4	36,202		-11 22,558	-11 35,293		
	======	4,742	7,090	30,202	13,044	22,556	35,293	12,007	22,0
Small Business Administration:								(11)	
Salaries and Expenses	49		49	144		144	143	. ,	14
Business Loans Program	3	• • •	3		• • •	10	15		
Disaster Loans Program	4	()	4		. ,	10	14	()	
Other	20		18			43	31		:
Proprietary Receipts from the Public			2			1			
Intrabudgetary Transactions	-2		-2			1	(**)		(
TotalSmall Business Administration	74	(**)	74	213	4	208	202	9	19
Social Security Administration:									
Payments to Social Security Trust Funds	95		95	8,443		8,443	7,388		7,3
Supplemental Security Income Program	9,269		9,269	18,974		18,974	18,851		18,8
Federal Old-Age and Survivors Insurance Trust Fund (Off-Budget):									
Benefit Payments	83,043		83,043	208,002		208,002	179,079		179,0
Administrative Expenses	224		224	722		722	835		8
TotalFederal Old-Age and Survivors Insurance Trust			'						0
Fund (Off-Budget)	83,267		83,267	208,724		208,724	179,914		179,9
Federal Disability Insurance Trust Fund (Off-Budget):									
Benefit Payments	18,140		18,140	41,795		41,795	35,205		35,2
Administrative Expenses	220		220	564		564	663		6
TotalFederal Disability Insurance Trust Fund									
(Off-Budget)	18,360		18,360	42,360		42,360	35,867		35,8

011/1/1		This Month		Current Fiscal Year to Date					
Classification	Gross Outlays	Applicable Receipts	Outlays	Gross Outlays	Applicable Receipts	Outlays	Gross Outlays	Applicable Receipts	Outlays
ocial Security Administration: - Continued	·								
Other	17	·	17	50)	50	63		
Proprietary Receipts from the Public:									
On-Budget			-193			-534			-5
Off-Budget		. 2	-2		. 8	-8		. 10	-
Intrabudgetary Transactions:									
Off-Budget ²	-94		-94	-8,442		-8,442	-7,387		-7,3
TotalSocial Security Administration	110,913	195	110,719	270,109	542	269,566	234,696	574	234,1
dependent Agencies:									
Broadcasting Board of Governors	49) (**)	49	171	(**)	172	155	i -1	1
Bureau of Consumer Financial Protection	75	i	75	163	s (**)	163	123	s (**)	1
Corporation for National and Community Service	75	5 (**)	75	233	\$ (**)	233	244	(**)	2
Corporation for Public Broadcasting				444	·	444	445	i	4
District of Columbia:									
Courts	23	3 (**)	23	67	· (**)	67	64	·	
General and Special Payments	66		65	138		123	119) (**)	1
Equal Employment Opportunity Commission	28	3 (**)	28	89) (**)	89	94	(**)	
Export-Import Bank of the United States	-124	51	-174	-197	-42	-155	-98	565	-6
Federal Communications Commission:									
Universal Service Fund	803	3	803	2,520		2,520	2,307	·	2,3
Spectrum Auction Program Account	(**))	(**)	(**)		(**)	(**)		
Other	-51	2	-53	(**)	7	-7	84	5	
Federal Deposit Insurance Corporation:									
Deposit Insurance Fund	-2,376	i	-2,376	-2,815	·	-2,815	-1,974		-1,9
FSLIC Resolution Fund	514	l (**)	514	515	i (**)	514	1	(**)	
TotalFederal Deposit Insurance Corporation	-1,862		-1,862	-2,300		-2,300	-1,973		-1,9
Federal Drug Control Programs	20		20	60		60			
Federal Housing Finance Agency	18		18			59			
nstitute of Museum and Library Services	19		19			58			
ntelligence Community Management Account	36		36			110			1
Legal Services Corporation	62		62			62			1
National Archives and Records Administration	36		34	110					
National Credit Union Administration	87		-174	138					-3
National Endowment for the Arts	ç		9			36			
National Endowment for the Humanities	10		9			34			
National Labor Relations Board	19		19			60		()	
Nuclear Regulatory Commission	76		60			5		. ,	
Postal Service:									
Off-Budget:									
Public Enterprise Funds	12,108	12,375	-267	23,933	23,072	862	16,833	19,079	-2,2
Other	(**)		(**)	51		51	50		,
Other				41		41			
Railroad Retirement Board:		: :							
Federal Windfall Subsidy	3	2	3	7	,	7	8	1	
Federal Payments to the Railroad Retirement Accounts	(**)		(**)	163		163			
Railroad Unemployment Insurance Trust Fund:)	()	103	•	105	101		
Benefit Payments	12)	12	31		31	24	1	
Transfer To Administrative Funds	12		12	4		4			
Rail Industry Pension Fund:	1		1	4	•	4	3		
•	424		421	1 205		1 205	1 26/		1 /
Benefit Payments	431 -1		431 -1	1,295		1,295			1,2
OASDI Certifications Transfer to Administrative Funds	- 1		-1	-4 18		-4 18			
Other	(**)		(**)	(**)			(**)		
National Railroad Retirement Investment Trust:)	()			(**)	()		
	1		1	1/	1	1.4	17		
Administrative Expenses Transfers to the Railroad Retirement Trust Funds from			1	14	•	14	17		
the National Railroad Retirement Investment Trust	376	3	376	376		376	230	1	
	370)	3/0	370	•	3/0	230		-
Railroad Social Security Equivalent Benefit Account:	F00)	500	4 700		4 700	4 700		4 -
Benefit Payments	589		589			1,768			1,1
Transfer To Administrative Funds	2		2			8			
Other	-10	000	-10			-13			
Proprietary Receipts from the Public		-202	202		. 310	-310		-208	1
Intrabudgetary Transactions:	-376		-376	-539		-539	-381		-:
Other		ii							

Classification	Gross					Date			
	Outlays	Applicable Receipts	Outlays	Gross Outlays	Applicable Receipts	Outlays	Gross Outlays	Applicable Receipts	Outlays
ndependent Agencies: - Continued									
Securities and Exchange Commission	127	(**)	127	407	(**)	407	379	9 (**)	37
Smithsonian Institution	73		73	222	(**)	222	232	2 (**)	23
Tennessee Valley Authority	3,756		170	10,971		433	11,343		49
Other	190	6	184	598	77	521	682	2 81	60
TotalIndependent Agencies	16,765	16,099	666	41,633	35,158	6,474	35,180	0 31,049	4,13 ⁻
Indistributed Offsetting Receipts:									
Other Interest					(**)	(**)		. (**)	(**
Employer Share, Employee Retirement: Department of Health and Human Services:									
Federal Hospital Insurance Trust Fund:									
Federal Employer Contributions	-297		-297	-891		-891	-888		-88
Postal Service Employer Contributions	-54		-54	-160		-160	-153	3	-15
Department of State:								-	
Foreign Service Retirement and Disability Fund	-26		-26	-89		-89	-87	· ·····	-8
Other Defense Civil Programs:	4 575		4 575	-11.597		11 507	11 10	-	11.10
Military Retirement Fund Department of Defense Medicare-Eligible Retiree Health	-1,575		-1,575	,		-11,597	-11,105		-11,10
Care Fund				-6,825		-6,825	-7,229	9	-7,22
Office of Personnel Management: Civil Service Retirement and Disability Fund	-2,771		-2,771	-7,294		-7,294	-6,329		6.00
Social Security Administration:	-2,771		-2,771	-7,294	• •••••	-7,294	-0,328	J	-6,329
Federal Old-Age and Survivors Insurance Trust Fund:									
Federal Employer Contributions	-1,066		-1,066	-3,198		-3,198	-3,186	6	-3,18
Federal Disability Insurance Trust Fund:	,		,	-,		-,	-,		- 1 -
Federal Employer Contributions	-181		-181	-543		-543	-541	I	-54
Other	(**)		(**)	(**)		(**)	-′		-
TotalEmployer Share, Employee Retirement	-5,970		-5,970	-30,598		-30,598	-29,519		-29,51
Interest Received by Trust Funds: Judicial Branch:								:	
Judicial Survivors Annuity Fund	2		2	4	·	4	4	1	
Department of Health and Human Services:									
Federal Hospital Insurance Trust Fund	-3,915		-3,915	-3,941		-3,941	-4,312	2	-4,31
Federal Supplementary Medical Insurance Trust Fund Department of Homeland Security:	-882		-882	-922		-922	-1,082	2	-1,08
Oil Spill Liability Trust Fund	(**)		(**)	-15		-15	-13	3	-1:
Other Department of Labor:	(**)		(**)	-2		-2	-2	2	-3
Unemployment Trust Fund Department of State:	-457		-457	-486		-486	-398	3	-398
Foreign Service Retirement and Disability Fund	-297		-297	-297	·	-297	-313	3	-31
Department of Transportation: Airport and Airway Trust Fund	-107		-107	-121		-121	-123	3	-123
Department of Veterans Affairs:									
National Service Life Insurance Fund	-94		-94	-97		-97	-118		-118
United States Government Life Insurance Fund	(**)		(**)	(**)		(**)	(**		(**
Corps of Engineers Other Defense Civil Programs:	-1		-1	-23		-23	-20		-20
Military Retirement Fund	222		222	3,325		3,325	10,476		10,47
Educational Benefits Fund	(**)		(**)	-7		-7	-		-1
Armed Forces Retirement Home	(**)		(**)	-1		-1	-*		-'
Environmental Protection Agency Office of Personnel Management:	(**)		(**)	(**)			(**		(**
Civil Service Retirement and Disability Fund Social Security Administration:	-14,153		-14,153	-14,216		-14,216	-14,788	-	-14,78
Federal Old-Age and Survivors Insurance Trust Fund Federal Disability Insurance Trust Fund	-44,256 -735		-44,256 -735	-44,446 -831		-44,446 -831	-46,455 -1,477		-46,45 -1,47
Independent Agencies:									
Railroad Retirement Board	-5		-5	-16		-16	-14		-14
Other	-1		-1	-3		-3	-:		-:
Other	-10		-10	-30		-30	-36		-3
TotalInterest Received by Trust Funds	-64,689		-64,689	-62,124	704	-62,124	-58,684	4 457	-58,68
Rents and Royalties on the Outer Continental Shelf Lands		255	-255			-701			-1,45
TotalUndistributed Offsetting Receipts Fotal Outlays	-70,659 405,879		-70,914 364,075	-92,722 1,088,362		-93,422 981,190	-88,204 1,015,141		-89,66 ⁻ 916,14
Total On-Budget	338,477		309,049	870,753		786,662	841,522		761,61
	,	,	,•.•		,	,	, • = =	,	,

		[\$ millio	ns]						
	This Month			Current Fiscal Year to Date			Prior Fiscal Year to Date		
Classification	Gross Outlays	Applicable Receipts	Outlays	Gross Outlays	Applicable Receipts	Outlays	Gross Outlays	Applicable Receipts	Outlays
Total Surplus (+) or Deficit (-)			-14,444			-215,546			-176,667
Total On-Budget			-16,810			-193,049			-185,692
Total Off-Budget			+2,366			-22,496			+9,025

MEMORANDUM

Receipts Offset Against Outlays (In Millions)

	Current Fiscal Year to	Comparable Period Prior	
	Date	Fiscal Year	
Proprietary Receipts	45,956	45,129	
Intrabudgetary Transactions	262,791	244,545	
Governmental Receipts	2,606	2,248	
Total Receipts Offset Against Outlays	311,354	291,921	

1 Outlays were increased by \$1 million to reflect additional reporting for November 2015.

2 Includes FICA and SECA tax credits, non-contributory military service credits, special benefits for the aged and credit for the unnegotiated OASI benefit

checks.

Note: Details may not add to totals due to rounding. ... No Transactions

	-	ons]					
Assets and Liabilities Directly Related to	(-) denote	let Transactions es net reduction o ty or asset accou			account Balances urrent Fiscal Year		
Budget Off-Budget Activity	This Month	Fiscal Yea This Year	r to Date Prior Year	Beginn This Year	ing of This Month	Close of This Month	
		·	•	•	·		
iability Accounts: Borrowing from the Public:							
Treasury Securities, Issued Under General Financing Authorities:							
Debt Held by the Public	83,534	548,675	238,980	13,123,847	13,588,988	13,672,5	
Intragovernmental Holdings	11,322	222,886	78,393	5,026,770	5,238,334	5,249,6	
Total Treasury Securities Outstanding	94,856	771,561	317,373	18,150,618	18,827,323	18,922,1	
Plus Premium on Treasury Securities	-282	-1,006	158	33,809	33,085	32,8	
Less Discount on Treasury Securities	61	2,489	-928	90,661	93,089	93,1	
Total Treasury Securities Net of Premium and Discount	94,513	768,066	318,458	18,093,765	18,767,318	18,861,8	
Agency Securities, Issued Under Special Financing Authorities (See		,			,	,	
Schedule B; for Other Agency Borrowing, See Schedule C)	185	460	519	24,100	24,375	24,5	
Total Federal Securities	94,698	768,526	318,978	18,117,865	18,791,693	18,886,3	
Deduct:							
Federal Securities Held as Investments of Government Accounts							
(See Schedule D)	11,321	218,097	78,366	5,026,867	5,233,642	5,244,9	
Less Discount on Federal Securities Held as Investments of	11,021	210,037	10,000	5,020,007	0,200,042	0,274,0	
Government Accounts	17	1,771	-118	25,603	27,357	27,3	
Net Federal Securities Held as Investments of Government		,		-,	,	,-	
Accounts	11,305	216,326	78,484	5,001,263	5,206,285	5,217,5	
Total Borrowing from the Public	83,393	552,199	240,494	13,116,602	13,585,408	13,668,8	
Accrued Interest Payable to the Public	13,031	4,102	4,544	55,742	46,813	59.8	
Allocations of Special Drawing Rights	-3,201	-636	-1,193	49,574	52,139	48,9	
Deposit Funds	-3,201 321	-202,774	1,770	228,549	25,454	25,7	
Miscellaneous Liability Accounts (Includes Checks Outstanding Etc.)	-2,209	2,201	185	8,179	12,590	10,3	
Total Liability Accounts	91,334	355,092	245,800	13,458,646	13,722,404	13,813,7	
-	91,334	333,092	245,800	13,438,040	13,722,404	13,813,7	
Asset Accounts (Deduct)							
Cash and Monetary Assets:							
U.S. Treasury Operating Cash: Federal Reserve Account ¹	80,174	134,731	65,151	198,716	253,274	333,4	
Balance	80,174	134,731	65,151	198,716	253,274	333,4	
Special Drawing Rights:	00,111	101,701	00,101	100,110	200,211	000,1	
Total Holdings	-3,250	-644	-1,207	50,332	52,938	49,6	
SDR Certificates Issued to Federal Reserve Banks	-3,230	-044	-1,207	-5,200	-5,200	-5,2	
Balance	-3,250	-644	-1,207	45,132	47,738	44,4	
Reserve Position on the U.S. Quota in the IMF:	0,200	011	1,201	10,102	11,100	, .	
U.S. Subscription to International Monetary Fund:							
Direct Quota Payments			(**)	54,424	54,424	54,4	
Maintenance of Value Adjustments	571	-758	-1,423	4,705	3,375	3,9	
Letter of Credit Issued to IMF	-814	-867	-1,185	-49,715	-49,768	-50,5	
Dollar Deposits with the IMF	-13	-14	-17	-167	-168	-1	
Receivable/Payable (-) for Interim Maintenance of Value							
Adjustments	-481	640	1,096	93	1,214	7	
Balance	-736	-999	-1,529	9,340	9,077	8,3	
Loans to International Monetary Fund	-779	-1,016	-1,384	11,169	10,932	10,1	
Other Cash and Monetary Assets	-247	90	-22	25,776	26,114	25,8	
Total Cash and Monetary Assets	75,161	132,163	61,008	290,133	347,135	422,2	
Non-Federal Securities of the National Railroad Retirement		102,100	01,000	200,100	011,100		
Investment Trust	-570	153	-380	23,976	24,698	24,1	
Net Activity, Guaranteed Loan Financing (See Schedule E)	535	792	2,366	11,398	11,655	12,1	
Net Activity, Direct Loan Financing (See Schedule E)	3,024	8,132	7,071	1,140,284	1,145,392	1,148,4	
Miscellaneous Asset Accounts	-2,102	-3,167	-930	331	-734	-2,8	
Total Asset Accounts	76,048	138,072	69,134	1,466,121	1,528,145	1,604,1	
Excess of Liabilities (+) or Assets (-)	15,286	217,020	176,667	11,992,525	12,194,259	12,209,5	
Fransactions Not Applied to Current Year's Surplus or Deficit (See Schedule A for Details)	-843	-1,475	(**)		-632	-1,4	
otal Budget and Off-Budget Federal Entities (Financing of Deficit (+)	14,444	215,546	176,667	11,992,525	12,193,626	12,208,0	

1 Major sources of information used to determine Treasury's operating cash balance include Federal Reserve Banks, Treasury Regional Finance Centers, Internal Revenue Service Centers, various electronic systems, and information on the Public Debt. Information is presented on a modified cash basis. Deposits are

reflected as received and withdrawals are reflected as processed.

Note: Details may not add to totals due to rounding.

... No Transactions

Table 6. Schedule A-Analysis of Change in Excess of Liabilities of the U.S. Government, December 2015 and Other Periods

	[\$ millions]			
Classification	This Month	Fiscal Yea	r to Date	
Classification		This Year	Prior Year	
Excess of Liabilities Beginning of Period:		I		
Based on Composition of Unified Budget in Preceding Period	12,194,259	11,992,531	11,554,591	
Adjustments During Current Fiscal Year for Changes in Composition of Unified Budget:	12,104,200	11,002,001	11,004,001	
Revisions by Federal Agencies to the Prior Budget Results	-1	-6	8	
Excess of Liabilities Beginning of Period (Current Basis)	12,194,259	11,992,525	11,554,600	
Budget Surplus (-) or Deficit:				
Based on Composition of Unified Budget in Prior Fiscal Year	14,444	215,546	176,667	
Total Surplus (-) or Deficit (Table 2)	14,444	215,546	176,667	
Total-On-Budget (Table 2)	16,810	193,049	185,692	
Total-Off-Budget (Table 2)	-2,366	22,496	-9,025	
Transactions Not Applied to Current Year's Surplus or Deficit:				
Premium/Discount on Buyback of U.S. Treasury Securities			(**)	
Reclassification of Aged Unreconciled Accounts		632		
Other	843	843		
Total-Transactions Not Applied to Current Year's Surplus or Deficit	843	1,475	(**)	
Excess of Liabilities Close of Period	12,209,545	12,209,545	11,731,266	

Note: Details may not add to totals due to rounding.

... No Transactions

(**) Less than absolute value of \$500,000

Table 6. Schedule B-Securities Issued by Federal Agencies Under Special Financing Authorities, December 2015 and Other Periods

Classification	(-) de	ons] Net Transactions notes net reducti liability accounts	on of	Account Balances Current Fiscal Year			
	This Month	Fiscal Ye	ar to Date	Begini	Close of		
	This Month	This Year	Prior Year	This Year	This Month	This Month	

Agency Securities, Issued Under Special Financing Authorities:

- gone, economical entre epocha i manonig rannomicol						
Obligations Guaranteed by the United States, Issued By:						
Department of Housing and Urban Development:						
Federal Housing Administration				19	19	19
Obligations Not Guaranteed by the United States, Issued By:						
Legislative Branch:						
Architect of the Capitol	1	-6	2	107	100	100
Independent Agencies:						
Federal Communications Commission				(**)	(**)	(**)
National Archives and Records Administration				97	97	97
Tennessee Valley Authority	184	466	517	23,878	24,161	24,345
Total Agency Securities	185	460	519	24,100	24,375	24,560

Note: Details may not add to totals due to rounding.

(**) Less than absolute value of \$500,000

... No Transactions

Table 6. Schedule C (Memorandum)-Federal Agency Borrowing Financed Through the Issue of Treasury Securities, December 2015 and Other Periods

		Transactions		Account Balances Current Fiscal Year				
Classification	This Month	Fiscal Yea		Beginni	-	Close of		
		This Year	Prior Year	This Year	This Month	This Month		
orrowing from the US Treasury:								
Department of Agriculture:								
Farm Service Agency:								
Commodity Credit Corporation	2,134	11,394	-4,450	7,917	17,177	19,3 ⁻		
Agricultural Credit Insurance Fund	134	432	393	10,379	10,677	10,8		
Farm Storage Facility Loans	-95	115	77	960	1,170	1,07		
Emergency Boll Weevil Loan Fund				5	5			
Rural Housing Service:								
Rural Housing Insurance	83	244	248	16,382	16,543	16,6		
Rural Community Facility Loans Fund	214	383	277	6,397	6,567	6,7		
Multifamily Housing Revitalization Loan Account	3	10	10	278	285	2		
Rural Business - Cooperative Service:	-							
Rural Business and Industry Loans	·····			70	70	•		
Rural Development Loan Fund		3	3	317	319	3		
Rural Economic Development Loan Fund	5	11	16	210	215	2:		
				(**)				
Renewable Energy Guaranteed Loan Account					(**)	(
Rural Microenterprise Investment Loans	(**)	1	1	29	30	:		
Rural Utilities Service:								
Rural Water and Waste Disposal Fund	104	234	217	12,720	12,849	12,9		
Rural Electrification and Telecommunications Fund	37	97	115	12,092	12,152	12,18		
Rural Telephone Bank				248	248	2		
Distance Learning and Telemedicine Program		4	41	1,201	1,204	1,2		
Foreign Agricultural Service				688	688	6		
Department of Commerce:								
National Oceanic and Atmospheric Administration:								
Fisheries Finance	23	32	73	505	514	5		
Department of DefenseMilitary Programs:	20	02		000	011	0.		
Family Housing Improvement Loans		50	19	1,507	1,557	1,5		
Department of Education:		00	15	1,007	1,007	1,00		
College Housing and Academic Facilities Loans			(**)	29	29			
Federal Direct Student Loans	 19,809	 39,760	41,569	943,636	963,588	983,3		
	,							
Teach Grant Loans		21	20	646	667	6		
Temporary Student Loan Purchase Authority		-469	-266	62,809	62,340	62,3		
Federal Family Education Loans		·····		43,254	43,254	43,2		
Department of Energy:								
Bonneville Power Administration Fund	38	150	156	4,649	4,761	4,7		
Western Area Power Administration - Recovery Act				97	97			
Advanced Technology Vehicles Manufacturing Loans				30	30	:		
Title 17 Innovative Technology Loans	24	24	14	186	186	2		
Department of Health and Human Services:								
Consumer Operated and Oriented Plan		53	163	1,061	1,114	1,1		
Consumer Operated and Oriented Plan Program Contingency Fund		49	206	244	293	2		
Department of Homeland Security:								
National Flood Insurance Fund			-1,000	23,000	23,000	23,0		
Disaster Assistance Loan Fund	(**)	(**)		20,000	20,000	20,0		
	()	()		20	20			
Department of Housing and Urban Development:								
Public and Indian Housing Programs:								
Low-Rent Public Housing - Loans and Other Expenses		·····		116	116	1		
Native Hawaiian Housing Loans				6	6			
Housing Programs:								
Emergency Homeowners' Relief Fund				2	2			
Federal Housing Administration	40	60	10	26,921	26,941	26,9		
Green Retrofit Program for Multifamily Housing-Recovery Act				3	3			
Department of the Interior:								
Bureau of Indian Affairs and Bureau of Indian Education			(**)	6	6			
Bureau of Reclamation Loan Fund				33	33			
Assistance to American Samoa Loan Fund				9	9			
				5	J			
Department of Labor:								
Department of Labor: Black Lung Disability Trust Fund				A A97	A A97	4.4		
Department of Labor: Black Lung Disability Trust Fund Department of State:				4,427	4,427	4,4		

Table 6. Schedule C (Memorandum)-Federal Agency Borrowing Financed Through the Issue of Treasury Securities, December 2015 and Other Periods - Continued

01		Transactions		Account Balances Current Fiscal Year			
Classification	This Month	Fiscal Yea This Year	r to Date Prior Year	Beginni This Year	ng of This Month	Close of This Month	
	II						
Borrowing from the US Treasury: - Continued							
Department of Transportation:							
Federal Highway Administration: Transportation Infrastructure Finance and Innovation Fund	150	460	235	8,014	8,324	8,47	
Federal Railroad Administration:	100	-00	200	0,014	0,024	0,4	
Railroad Rehabilitation and Improvement Loan Fund	4	23	24	959	978	98	
Other				(**)	(**)	(*	
Department of the Treasury:							
Departmental Offices:							
Community Development Financial Institutions Fund	(**)	1	(**)	67	67	(
Temporary Credit and Liquidity Program				7,026	7,026	7,02	
Troubled Asset Relief Program				418	418	4	
Small Business Lending Financing Fund				2,462	2,462	2,40	
Federal Financing Bank Revolving Fund Department of Veterans Affairs:	692	-1,748	-471	58,050	55,611	56,30	
Veterans Housing Benefit Program Fund		50	446	605	655	65	
Native American Veteran Housing Fund		4	9	69	73	-	
Vocational Rehabilitation Loan Fund		(**)	(**)	1	1		
Corps of Engineers:							
Washington Aqueduct	(**)	(**)	(**)	1	1		
Environmental Protection Agency:		. ,	. ,				
Abatement, Control, and Compliance Loan Program				(**)	(**)	(*	
International Assistance Programs:							
International Security Assistance:							
Military Debt Reduction				39	39	:	
Agency for International Development:							
International Debt Reduction				478	478	4	
Development Credit Authority Loan Fund	 147	 224	 141	3	3 2,234	2,3	
Overseas Private Investment Corporation International Monetary Programs				2,157 7,197	7,197	2,30	
Small Business Administration:				7,197	7,197	7,13	
Business Loan Fund		10		1,715	1,725	1,72	
Disaster Loan Fund		150	150	5,461	5,611	5,6	
Independent Agencies:				-, -	- / -	- / -	
Export-Import Bank of the United States	1,977	2,167	428	22,725	22,915	24,8	
National Credit Union Administration	-600	-600		2,300	2,300	1,70	
Presidio Trust				48	48	4	
Railroad Retirement Board:							
Social Security Equivalent Benefit Account	353	985	1,002	3,498	4,130	4,48	
Smithsonian Institution:							
John F. Kennedy Center Parking Facilities				20	20	4 000 7	
Total Borrowing from the US Treasury	25,275	54,384	39,874	1,306,402	1,335,511	1,360,78	
Borrowing from the Federal Financing Bank:							
Department of Agriculture:							
Rural Utilities Service: Rural Electrification and Telecommunications Fund	48	445	-975	41,675	42,073	42,12	
Department of Education:	40	445	-975	41,075	42,073	42,12	
Historically Black College and University Capital Financing							
Fund	21	36	30	1,384	1,398	1,42	
Department of Energy:				1,001	1,000	.,	
Advanced Technology Vehicles Manufacturing Loans	-163	-163	-163	4,510	4,510	4,34	
Title 17 Innovative Technology Loans	518	128	-134	11,019	10,629	11,14	
Department of Health and Human Services:							
Health Maintenance Organization Loan and Loan Guarantee Fund				(**)	(**)	(`	
Department of Housing and Urban Development:							
Housing Programs:							
Federal Housing Administration	3	5	72	102	104	1	
Department of the Treasury:							
Departmental Offices:			-	105	101		
Community Development Financial Institutions Fund	17	55	8	125	164	1	
Department of Veterans Affairs:				5	5		
Guaranteed Transitional Housing Loans for Homeless Veterans Independent Agencies:				5	5		
Postal Service		·····		15,000	15,000	15,0	
				. 5,000	.0,000	10,00	

Note: This table includes lending by the Federal Financing Bank accomplished by the purchase of agency financial assets, by the acquisition of agency debt securities, and by direct loans on behalf of an agency. The Federal Financing Bank borrows from Treasury and issues its own securities and in turn may loan

or issuing their own securities. ... No Transactions

Table 6. Schedule D-Investments of Federal Government Accounts in Federal Securities, December 2015 and Other Periods

[\$ millions]

	[\$ mm	5115]					
Classification	Net P	urchases or Sales	s (-)	Cı	es Held as Investi urrent Fiscal Year		
	This Month	Fiscal Yea	r to Date	Beginni	ing of	Close of	
	This Month	This Year	Prior Year	This Year	This Month	This Month	
Federal Funds:							
Department of Agriculture				182	182	182	
Department of Commerce	-3				3		
Department of DefenseMilitary Programs:							
Defense Cooperation Account			(**)	8	8	8	
Department of Energy	-3	319	41	55,685	56,007	56,004	
Department of Health and Human Services				2,053	2,053	2,053	
Department of Homeland Security		220	129	255	475	475	
Department of Housing and Urban Development:							
Housing Programs:							
Federal Housing Administration Fund	671	2,799	3,084	14,733	16,861	17,532	
Government National Mortgage Association:							
Guarantees of Mortgage-Backed Securities	2	-202	(**)	12,923	12,719	12,721	
Department of the Interior	35	647	919	7,349	7,962	7,996	
Department of Labor	-655	4,474	2,026	18,534	23,663	23,008	
Department of State:							
Foreign Service Retirement and Disability Fund	(**)	1		1	1		
Department of Transportation		1	-98	2,168	2,169	2,169	
Department of the Treasury	-26	-463	-14	6,804	6,367	6,340	
Department of Veterans Affairs:							
Veterans Reopened Insurance Fund	1	-4	-4	170	165	167	
Servicemen'S Group Life Insurance Fund	(**)	(**)	(**)	1	1	1	
Other Defense Civil Programs:							
Uniformed Services Retiree Health Care Fund	-861	8,157	7,705	205,793	214,812	213,950	
Office of Personnel Management:							
Postal Service Contributions	751	5,507	765	45,237	49,993	50,744	
Independent Agencies:							
Federal Deposit Insurance Corporation:							
Deposit Insurance Fund	2,435	2,877	1,989	60,096	60,538	62,973	
FSLIC Resolution Fund	(**)	(**)	(**)	828	828	828	
Federal Housing Finance Agency	-14	48	50	62	124	110	
National Credit Union Administration	-426	215	338	12,177	12,818	12,392	
Postal Service	384	779	2,209	7,163	7,558	7,942	
Tennessee Valley Authority	(**)	(**)	(**)	25	25	25	
Other							
Treasury Securities	-23	-229	-46	17,961	17,754	17,731	
Other	719	30	-233	12,601	11,912	12,631	
Total Treasury Securities	2,985	25,177	18,860	482,805	504,997	507,982	
Total Federal Funds	2,985	25,177	18,860	482,805	504,997	507,982	
Trust Funds:							
Legislative Branch:							
Library of Congress	-1	-2	-6	23	22	21	
United States Tax Court		(**)	(**)	11	11	11	
Other	4	4	3	28	28	32	
Judicial Branch:							
Judicial Retirement Funds	-9	-7	-8	1,082	1,084	1,075	
Department of Agriculture				6	6	6	
Department of DefenseMilitary Programs:							
Voluntary Separation Incentive Fund	-11	2	23	182	196	185	
Other	-7	581	3	323	910	903	
Department of Health and Human Services:							
Federal Hospital Insurance Trust Fund	961	-1,708	-4,320	195,458	192,788	193,749	
Federal Supplementary Medical Insurance Trust Fund	5,970	3,077	708	66,128	63,235	69,205	
Other	21	79	48	3,482	3,539	3,560	
Department of Homeland Security	42	111	44	6,185	6,254	6,296	
Department of the Interior	4	9	-1	9	14	18	
Department of Labor:							
Unemployment Trust Fund	-2,508	-973	-1,448	44,368	45,903	43,395	
Other	-13	-31	-33	56	38	25	
Department of State:							
Foreign Service Retirement and Disability Fund	248	158	180	18,144	18,054	18,302	
Other	(**)	-1	-5	47	47	47	
Department of Transportation:							

Department of Transportation:

Table 6. Schedule D-Investments of Federal Government Accounts in Federal Securities, December 2015 and Other Periods - Continued

	[\$ millio	ons]						
Classification	Net F	Purchases or Sales	s (-)	Securities Held as Investments Current Fiscal Year				
	71 1 1 1 1 1 1	Fiscal Yea	ar to Date	Beginni	Close of			
	This Month	This Year	Prior Year	This Year	This Month	This Month		
Trust Funds: - Continued								
Airport and Airway Trust Fund	13	597	593	12,716	13,299	13,312		
Highway Trust Fund	-881	-1,811	-2,375	7,667	6,737	5,856		
Department of the Treasury	-78	-236	216	2,409	2,251	2,173		
Department of Veterans Affairs:								
General Post Fund, National Homes			30	106	106	106		
National Service Life Insurance	21	-98	-123	4,903	4,784	4,805		
United States Government Life Insurance Fund	(**)	(**)	(**)	6	5	5		
Veterans Special Life Insurance Fund	29	5	5	1,785	1,762	1,790		
Corps of Engineers	129	369	420	8,760	9,000	9,129		
Other Defense Civil Programs:								
Military Retirement Fund	-8,080	70,491	57,587	530,960	609,531	601,451		
Other	-22	-68	-100	1,420	1,374	1,352		
Environmental Protection Agency	-109	-266	4	5,731	5,575	5,465		
National Aeronautics and Space Administration	(**)	(**)	(**)	16	16	16		
Office of Personnel Management:								
Civil Service Retirement and Disability Fund								
Treasury Securities	13,186	142,438	1,862	731,267	860,518	873,704		
Agency Securities	-2,685	·····			2,685			
Employees Life Insurance Fund	85	424	467	43,958	44,298	44,382		
Employees and Retired Employees Health Benefits Fund	-115	-86	-784	23,021	23,049	22,934		
Social Security Administration:								
Federal Old-Age and Survivors Insurance Trust Fund	11,174	-6,131	16,465	2,766,649	2,749,344	2,760,518		
Federal Disability Insurance Trust Fund	-9,106	-15,537	-9,802	41,638	35,207	26,101		
Independent Agencies:								
Harry S Truman Scholarship Foundation	5	(**)	(**)	54	49	54		
Japan-United States Friendship Commission				38	38	38		
Railroad Retirement Board								
Treasury Securities	99	-469	-326	2,755	2,187	2,286		
Agency Securities		1	1	5	6	6		
Other								
Treasury Securities	-33	128	179	1,892	2,052	2,020		
Total Treasury Securities	11,017	191,046	59,506	4,523,283	4,703,311	4,714,329		
Total Agency Securities	-2,685	1	1	5	2,691	6		
Total Trust Funds	8,332	191,047	59,507	4,523,288	4,706,002	4,714,335		
Grand Total	11,318	216,224	78,367	5,006,093	5,210,999	5,222,317		
	,					, ,-		

Note: Details may not add to totals due to rounding.

Note: Investments are in Treasury securities unless otherwise noted.

... No Transactions

Table 6. Schedule E-Net Activity, Guaranteed and Direct Loan Financing, December 2015 and Other Periods

Classification		Net Transactions notes net reductio asset accounts	Account Balances Current Fiscal Year				
	T 1 1 1	Fiscal Yea	r to Date	Beginn	ing of	Close of	
	This Month	This Year	Prior Year	This Year	This Month	This Month	
Custometer and Lean Financian Activity							
Guaranteed Loan Financing Activity: Department of Agriculture:							
Farm Service Agency:							
Commodity Credit Corporation Export Fund	-2	-15	-17	262	249	24	
Agricultural Credit Insurance Fund	1	-3	-1	-205	-209	-2	
Natural Resources Conservation Service:							
Agricultural Resource Conservation Demonstration Program				(**)	(**)	(*	
Rural Housing Service:							
Rural Community Facility Loans	-1	-2	2	-17	-18	-	
Rural Housing Insurance Fund	-9	-21	18	-3,701	-3,712	-3,72	
Rural Business - Cooperative Service:	•		04	0.40	054	0	
Rural Business and Industry Loans	-6	-11	-24	-346	-351	-3	
Renewable Energy Guaranteed Loan Account Biorefinery Assistance Loan Account	-3	-3	-6	-22 -28	-22 -28	-) -)	
Rural Utilities Service:				-20	-20	-	
Rural Water and Waste Disposal Fund		(**)	(**)	-25	-25	-	
Department of Commerce:		()	()	20	20		
General Administration:							
Emergency Oil, Gas, and Steel Account				5	5		
Department of DefenseMilitary Programs				-67	-67	-1	
Department of Education:							
Office of Student Financial Assistance:							
Federal Family Education Loans	-118	-918	-967	35,149	34,349	34,2	
Department of Energy:							
Title 17 Innovative Technology Loans			-13	-225	-225	-2:	
Department of Health and Human Services:							
Health Resources and Services Administration: Health Center Loans				-2	-2		
Health Education Assitance Loans				-70	-70	-	
Department of Housing and Urban Development:				10	10		
Public and Indian Housing Programs:							
Indian Housing Loans	-2	-6	-3	-159	-162	-1	
Native Hawaiian Housing Loans	(**)	(**)	(**)	2	2		
Community Planning and Development:							
Community Development Loans				-114	-114	-1	
Housing Programs:							
FHA-Mutual Mortgage Insurance Loans	834	2,299	3,113	-8,107	-6,642	-5,8	
FHA-General and Special Risk Fund	147	533	945	-1,527	-1,141	-9	
Home Ownership Preservation Entity Fund	-1	-1	2	-16	-16	-	
Government National Mortgage Association: Guarantees of Mortgage-Backed Securities	-142	-463	-258	6,114	5,793	5,6	
Department of the Interior:	-142	-403	-230	0,114	5,795	5,0	
Bureau of Indian Affairs and Bureau of Indian Education	-2	-3	2	-42	-42	-	
Department of Transportation:	_	•	_				
Office of the Secretary:							
Minority Business Resource Center Fund				(**)	(**)	(
Federal Highway Administration:							
Transportation Infrastructure Finance and Innovation Fund				(**)	(**)	(
Maritime Administration:							
Maritime Guaranteed Loan (Title XI) Fund	-1	-26		-200	-225	-2	
Department of the Treasury:							
Departmental Offices:				/**\	/**\	1	
Air Transportation Stabilization Fund				(**)	(**)	(
Troubled Assets Insurance Financing Fund Troubled Asset Relief Program		 (**)		(**) -11	(**) -11	(
Department of Veterans Affairs:		()		-11	-11	-	
Veterans Benefits Administration:							
Veterans Housing Benefit Program Fund	-77	-112	-160	-9,008	-9,044	-9,1	
International Assistance Programs:				.,	-,	,,	
Agency for International Development:							

Table 6. Schedule E-Net Activity, Guaranteed and Direct Loan Financing, December 2015 and Other Periods - Continued

Classification	(-) der	Net Transactions notes net reductio asset accounts	n of	A		
	This Month	Fiscal Yea	r to Date	Beginn	ning of	Close of
		This Year	Prior Year	This Year	This Month	This Month
Guaranteed Loan Financing Activity: - Continued						
Ukraine Export Credit Insurance Fund				-771	-771	-77
Loan Guarantees to Israel				-1,321	-1,321	-1,32
Urban and Environmental Credit Guaranteed Loans	1	1	1	-49	-49	-48
Microenterprise and Small Enterprise Development		·····		(**)	(**)	(**
Development Credit Authority Loan Fund	(**)	-1	-3	-66	-67	-6
Loan Guarantees to Egypt				-555	-555	-55
Tunisia Loan Fund		-186		-261	-447	-44
Overseas Private Investment Corporation	-17	-34	-10	287	270	25
Small Business Administration:						
Business Loan Fund	-94	-303	-287	-1,752	-1,962	-2,05
Independent Agencies:						
Export-Import Bank of the United States	29	67	31	-1,752	-1,714	-1,68
Net Activity, Guaranteed Loan Financing	535	792	2,366	11,398	11,655	12,18
Direct Loan Financing Activity:						
Department of Agriculture:						
Farm Service Agency:						
Agricultural Credit Insurance Fund	-39	-22	-159	8,434	8,450	8,41
Farm Storage Facility Loans	2	1	-6	780	780	78
Apple Loans Fund			(**)	(**)	(**)	(**
Emergency Boll Weevil Loan Fund				5	5	
Rural Housing Service:						
Rural Community Facility Loans Fund	193	261	137	5,301	5,369	5,56
Rural Housing Insurance Fund	-31	-101	-96	15,361	15,291	15,26
Multifamily Housing Revitalization Loan Account	1	4	5	246	248	250
Rural Business - Cooperative Service:						
Rural Business and Industry Loan Fund	(**)	(**)	(**)	24	24	24
Rural Development Loan Fund	-2	-7	-7	285	280	27
Rural Economic Development Loan Fund	2	3	10	168	169	17
Rural Microenterprise Investment Loans	(**)	(**)	(**)	26	26	2
Rural Utilities Service:						
Rural Water and Waste Disposal Loans	16	-27	-56	10,880	10,837	10,85
Rural Electrification and Telecommunications Fund	-14	-703	-1,163	47,409	46,721	46,70
Rural Telephone Bank	-3	-11	-10	215	208	20
Distance Learning and Telemedicine Program	-11	-35	3	942	919	90
Rural Development Insurance Fund				1,065	1,065	1,06
Foreign Agricultural Service:						
P.L. 480 Direct Loan Fund	-29	-55	-57	603	577	54
International Debt Reduction	-2	-3	-3	-14	-16	-1
Department of Commerce:						
National Oceanic and Atmospheric Administration:	-		- 1	500	400	40
Fisheries Finance	5	-11	54	503	486	
Department of DefenseMilitary Programs	-6	32	5	1,507	1,545	1,53
Department of Education:						
Office of Postsecondary Education:		(**)	(**)	4	4	
College Housing and Academic Facilities Loans Historically Black College and University Capital Financing		(**)	(**)	4	4	
Fund	24	38	32	1,237	1,251	1,27
Office of Student Financial Assistance:						
Federal Direct Student Loans	2,420	10,178	12,708	883,419	891,177	893,59
Teach Grant Loans	1	9	11	630	638	
Temporary Student Loan Purchase Authority	-887	-2,422	-2,885	95,063	93,529	92,64
Department of Energy:		,				
Advanced Technology Vehicles Manufacturing Loans	-163	-163	-163	4,398	4,398	4,23
Title 17 Innovative Technology Loans	543	183	-57	10,149	9,789	10,33
Department of Health and Human Services:						
Consumer Operated and Oriented Plan	8	104	30	992	1,088	1,09
Consumer Operated and Oriented Plan Program Contingency Fund	44	64	89	200	220	
Department of Homeland Security:						
Disaster Assistance Loan Fund	-1	-1	(**)	-70	-70	-7
Department of Housing and Urban Development:			. ,			

Department of Housing and Urban Development:

Table C. Oak adale E. Nat Astistics. Ossensute ad and Other Dealerda O a set las set al

		Net Transactions				
Classification		notes net reduction asset accounts	n of	A Ci		
		Fiscal Year to Date		Beginn	ing of	Close of
	This Month	This Year	Prior Year	This Year	This Month	This Month
Direct Loan Financing Activity: - Continued						
Housing Programs:	(**)	(**)	(**)	(**)	(**)	/**
Emergency Homeowners' Relief Fund	(**)	(**)	(**)	(**)	(**)	(*)
FHA-Mutual Mortgage Insurance Loans		(**)		-6	-6	-
FHA-General and Special Risk Fund	3	7	79	112	116	11
Green Retrofit Program for Multifamily Housing Fund	(**)	-1	-3	-2	-3	-
Department of the Interior:						
Bureau of Reclamation				34	34	3
Bureau of Indian Affairs and Bureau of Indian Education	(**)	(**)	(**)	4	4	
Assistance to American Samoa Loan Fund				9	9	
Department of State:						
Administration of Foreign Affairs:						
Repatriation Loans	(**)	(**)	(**)	(**)	(**)	(**
Department of Transportation:						
Federal Highway Administration:						
Transportation Infrastructure Finance and Innovation Fund	133	212	193	7,416	7,495	7,62
Tiger Tifia Loan Fund		(**)	8	596	596	59
Federal Railroad Administration:						
Railroad Rehabilitation and Improvement Loan Fund	-11	1	8	936	948	93
Department of the Treasury:						
Departmental Offices:						
Community Development Financial Institutions Fund	16	55	5	191	230	24
GSE Mortgage-Backed Securities Purchase Program				4,613	4,613	4,61
Temporary Credit and Liquidity Program	-113	-320	-292	6,881	6,674	6,56
Troubled Asset Relief Program	-5	-15	-1,605	278	269	26
Small Business Lending Program	-538	-885	-189	2,353	2,006	1,46
Bureau of the Fiscal Service				(**)	(**)	(**
Department of Veterans Affairs:				()	()	`
Veterans Benefits Administration:						
Veterans Housing Benefit Program Fund	-8	-16	-17	511	503	49
Native American Veteran Housing Fund	(**)	-10	(**)	65	64	
Transitional Housing Loans						
0	(**)	(**)	(**)	(**)	(**)	(*)
Vocational Rehabilitation Loan Fund	(**)	(**)	(**)	1	1	
Environmental Protection Agency:			(++)	(++)	(**)	(*
Abatement, Control, and Compliance Loan Program			(**)	(**)	(**)	(*)
International Assistance Programs:						
International Security Assistance:						
Foreign Military Loan Program	(**)	(**)		-16	-16	-1
Military Debt Reduction				39	39	3
Agency for International Development:						
International Debt Reduction	(**)	-11	-11	57	47	4
Overseas Private Investment Corporation	53	86	32	1,519	1,552	1,60
International Monetary Programs		-1	-1	-276	-276	-27
Small Business Administration:						
Business Loan Fund	-1	-1	-1	160	160	15
Disaster Loan Fund	-47	-140	-115	5,147	5,053	5,00
Independent Agencies:						
Export-Import Bank of the United States	1,471	1,846	560	19,901	20,275	21,74
Federal Communications Commission:	,	,			.,	,
Spectrum Auction Loan Fund	(**)	(**)	(**)	-3	-3	-
Net Activity, Direct Loan Financing	3,024	8,132	7,071	1,140,284	1,145,392	1,148,41

Note: Details may not add to totals due to rounding.

Note: Federal credit programs provide benefits to the public in the form of direct loans and loan guarantees. This table reflects cash transactions and balances of the nonbudgetary financing fund accounts that result from the disbursement of loans, collection of fees, repayment of principle, sale of collateral, interest, and subsidy received from the credit program accounts at net present value in accordance with the Credit Reform Act of 1990. Unreimbursed costs such as administrative expenses and subsidy payments are reported on a cash basis and included within each program's budgetary totals in Table 5. ... No Transactions

This Page Intentionally Left Blank

Table 7. Receipts and Outlays of the U.S. Government by Month, Fiscal Year 2016 [\$ millions]

				[\$	millions									
Classification	Oct.	Nov.	Dec.	Jan.	Feb.	March	April	Мау	June	July	Aug.	Sept.	Fiscal Year to Date	Com- parable Period Prior F.Y.
Receipts:	1 1					1	I	1	1	1	1	1		
Individual Income Taxes	109,220	93.615	148,727										351,562	337,648
Corporation Income Taxes	4,256	,	76,971										84,899	
Social Insurance and Retirement Receipts:														
Employment and General Retirement	74,382	80,442	77,872										232,696	6 220,885
Unemployment Insurance	2,156	4,830	343										7,329	7,171
Other Retirement	311	297	370										977	858
Excise Taxes	5,577	7,568	6,723										19,869	19,752
Estate and Gift Taxes	2,132	1,713	2,188										6,033	,
Customs Duties	3,435	2,887	2,891										9,213	
Miscellaneous Receipts	9,577	9,944											53,067	
TotalReceipts This Year		204,968											765,645	
(On-Budget)	155,934	145,440	292,239										593,613	3
(Off-Budget)	55,112	59,528	57,392										172,032	2
TotalReceipts Prior Year	212,719	191,436	335,327											739,482
(On-Budget)	160 464	135,169	280 293											575,926
		56,267												100 55
(Off-Budget)	52,255	00,207	55,034											. 103,550
Dutlays:			070											
Legislative Branch	397	338											1,100	,
Judicial Branch	611	584	702										1,897	7 1,701
Department of Agriculture: Commodity Credit Corporation	4,881	4,225	2,063										11,168	7,458
Foreign Agricultural Service	4,001	4,223	2,003										251	
Other	12,388												36,287	
Department of Commerce	644	748	781										2,174	
Department of DefenseMilitary Programs:		110												
Military Personnel	27,854	6 582	14,976										49,412	2 50,954
Operation and Maintenance	17,085		21,082										57,315	,
International Reconstruction and Other	11,000	10,110	21,002										07,010	, 00,210
Assistance		(**)											(**)) (**)
Procurement	6,107	11,111											27,600	
Research, Development, Test, and Evaluation	4,190	4,356											15,236	
Military Construction	898	574											2,173	
Family Housing	171	98	73										342	2 278
Revolving and Management Funds	425	-385	998										1,038	-49
Other	974	-57	-826										91	-633
Total Department of DefenseMilitary Programs	57,705	41,427	54,075										153,206	153,955
Department of Education	3,470	5,500	5,063										14,032	15,525
Department of Energy	2,544	1,389	2,399										6,331	6,581
Department of Health and Human Services:														
National Institutes of Health	2,218	2,336	2,380										6,935	5 7,144
Centers for Medicare and Medicaid Services:														
Grants to States for Medicaid	32,349												91,388	
Federal Hospital Insurance Trust Fund	30,085	14,894	23,795										68,773	67,124
Federal Supplementary Medical Insurance														
Trust Fund	53,529		29,638										98,605	
Other	33,999		27,828										80,688	
Administration for Children and Families	3,599												11,993	
Other		-21,258											-92,613	
Department of Homeland Security	3,812												11,053	
Department of Housing and Urban Development Department of the Interior	3,216 915												10,175	
Department of fustice	2,167	780 2,381	939 1,684										2,634 6,232	
Department of Justice	2,107	2,301	1,004										0,232	. 5,185
Unemployment Trust Fund	2,532	2,704	3,395										8,631	8,855
Other	-5,681	1,117											-2,927	
Department of State	2,583	2,220											6,968	
Department of Transportation:	2,000	2,220	2,100										0,000	. 0,0-+-
Highway Trust Fund	2,238	4,499	3,281										10,017	10,486
Other	1,961	2,959											8,605	
Department of the Treasury:													,	,

Table 7. Receipts and Outlays of the U.S. Government by Month, Fiscal Year 2016 - Continued

[\$ millions]

	1			[\$	millions	l								Com-
Classification	Oct.	Nov.	Dec.	Jan.	Feb.	March	April	Мау	June	July	Aug.	Sept.	Fiscal Year to Date	parable Period Prior F.Y.
						I				<u> </u>	1	1		
Outlays: - Continued														
Other	4,497	6,441	3,321										14,259	4,700
Department of Veterans Affairs:	10.010	500	10 111										05.050	00.477
Compensation and Pensions	12,313		,										25,350	
National Service Life Other	68 8,252		75 8,615										198	
Corps of Engineers	86		,										22,917 1,347	
Other Defense Civil Programs	9,508												20,592	
Environmental Protection Agency	848												2,477	
Executive Office of the President	31	30											100	
General Services Administration	-34												-44	
International Assistance Programs:														
International Security Assistance	672	1,376	1,025										3,073	3,403
Multilateral Assistance	19	297	18										334	684
Agency for International Development	-27	749	469										1,191	1,720
Other	-981	260	529										-191	788
National Aeronautics and Space Administration	1,318	1,560	2,265										5,143	5,074
National Science Foundation	538	540											1,589	
Office of Personnel Management	8,129	'											22,558	
Small Business Administration	68	66	74										208	193
Social Security Administration:														
Federal Old-Age and Survivors Insurance Trust			~~~~~											
Fund (Off-Budget)	62,644	62,814	83,267										208,724	179,914
Federal Disability Insurance Trust Fund	40 447	44.000	40.000										40.000	05.007
(Off-Budget)		11,882											42,360	
Other Independent Agencies:	9,030	361	9,091										18,483	18,341
Deposit Insurance Fund	429	-867	-2,376										-2,815	-1,974
FSLIC Resolution Fund	(**)	(**)											-2,013	
Postal Service:	()	()	514											
Off-Budget:														
Public Enterprise Funds	305	824	-267										862	-2,247
Other	51		(**)										51	50
Other		41											41	71
Tennessee Valley Authority	-8	272	170										433	491
Other	3,136	1,627	2,625										7,388	7,740
Undistributed Offsetting Receipts:														
Employer Share, Employee Retirement	-19,208												-30,598	
Interest Received by Trust Funds	3,580	-1,015	-64,689										-62,124	-58,684
Rents and Royalties on the Outer Continental			055											
Shelf Lands	12		-255										-701	-1,457
Other	(**)	(**)											(**)	(**)
Totals This Year:	247 506	260 520	264 075										091 100	
Total Outlays		269,520											981,190	
(On-Budget)		195,509											786,662	
(Off-Budget)		74,011											194,528	
Total-Surplus (+) or Deficit (-)		-64,552											-215,546	
(On-Budget)		-50,069											-193,049	
(Off-Budget)		-14,483											-22,496	
Total Borrowing from the Public	-55,989	524,795	83,393										552,199	240,494
Total-Outlays Prior Year	334,432	248,254	333,463											916,148
(On-Budget)	271,514	178,516	311,588											761,618
(Off-Budget)	62,918	69,738	21,875											154,530
Total-Surplus (+) or Deficit (-) Prior Year	-121,713	-56,818	1,864											-176,667
(On-Budget)		-43,347												405.000
(Off-Budget)		-13,471												9,025
10. Dudgot	, 0,000	10,411	00,109											0,020

Note: Details may not add to totals due to rounding.

... No Transactions

Table 8. Trust Fund Impact on Budget Results and Investment Holdings as of December 31, 2015

		[\$ millior	າs]							
Classification		This Month		Fiso	cal Year to D	ate	Securities Held as Investments Current Fiscal Year			
Classification	_		_	_		_	Begin	ning of	Close of	
	Receipts	Outlays	Excess	Receipts	Outlays	Excess	This Year	This Month	This Month	
Trust Receipts, Outlays, and Investments Held:										
Airport and Airway	1,224	1,116	108	2,853	3,261	-408	12,716	13,299	13,312	
Black Lung Disability	49	17	33	121	35	86				
Federal Disability Insurance	9,259	18,360	-9,102	26,818	42,360	-15,542	41,638	35,207	26,101	
Federal Employees Life and Health		29	-29		-333	333	66,979	67,347	67,317	
Federal Employees Retirement	17,744	6,920	10,824	23,030	20,923	2,107	750,505	882,353	893,093	
Federal Hospital Insurance	24,802	23,906	896	67,038	69,113	-2,075	195,458	192,788	193,749	
Federal Old-Age and Survivors Insurance	94,468	83,267	11,201	202,682	208,724	-6,042	2,766,649	2,749,344	2,760,518	
Federal Supplementary Medical Insurance	35,904	29,638	6,266	98,705	98,605	100	66,128	63,235	69,205	
Hazardous Substance Superfund	3	122	-118	10	313	-303	5,206	5,036	4,918	
Highways	3,338	4,645	-1,307	8,189	12,846	-4,657	7,667	6,737	5,856	
Military Advances	3,097	3,634	-537	8,201	7,787	414				
Military Retirement	1,352	9,122	-7,770	87,561	18,653	68,908	530,960	609,531	601,451	
Railroad Retirement	626	1,394	-768	2,221	3,461	-1,240	2,759	2,193	2,292	
Unemployment	924	3,409	-2,485	7,981	8,666	-685	44,368	45,903	43,395	
Veterans Life Insurance	101	54	48	114	211	-97	6,694	6,551	6,600	
All Other Trust	471	358	113	1,489	1,192	297	25,561	26,478	26,528	
Total Trust Fund Receipts and Outlays and Investments										
Held from Table 6-D	193,362	185,990	7,372	537,015	495,819	41,196	4,523,288	4,706,002	4,714,335	
Less: Interfund Transactions	109,998	109,998		284,152	284,152					
Trust Fund Receipts and Outlays on the Basis of										
Tables 4 & 5	83,364	75,992	7,372	252,862	211,667	41,196				
Total Federal Fund Receipts and Outlays	266,266	288,082	-21,816	512,782	769,524	-256,741				
Less: Interfund Transactions				(**)	(**)					
Federal Fund Receipts and Outlays on the Basis of										
Table 4 & 5	266,266	288,082	-21,816	512,782	769,524	-256,741				
Net Budget Receipts & Outlays	349,631	364,075	-14,444	765,645	981,190	-215,546				

Note: Details may not add to totals due to rounding.

Note: Interfund receipts and outlays are transactions between Federal funds and trust funds such as Federal payments and contributions, and interest and profits on investments in Federal securities. They have no net effect on overall budget receipts and outlays since the receipt side of such transactions is offset

against budget outlays. In this table, Interfund receipts are shown as an

adjustment to arrive at total receipts and outlays of trust funds respectively. ... No Transactions

Table 9. Summary of Receipts by Source, and Outlays by Function of the U.S. Government, December 2015 and Other Periods

[\$ millions]										
Classification	This Month	Fiscal Year to Date	Comparable Period Prior Fiscal Year							
leceipts										
Individual Income Taxes	148,727	351,562	337,648							
Corporation Income Taxes	76,971	84,899	97,042							
Social Insurance and Retirement Receipts:										
Employment and General Retirement	77,872	232,696	220,885							
Unemployment Insurance	343	7,329	7,171							
Other Retirement	370	977	858							
Excise Taxes	6,723	19,869	19,752							
Estate and Gift Taxes	2,188	6,033	4,916							
Customs Duties	2,891	9,213	9,240							
Miscellaneous Receipts	33,546	53,067	41,970							
Total	349,631	765,645	739,482							
et Outlays										
National Defense	56,590	160,447	160,761							
International Affairs	4,004	11,314	13,744							
General Science, Space, and Technology	3,136	7,888	7,628							
Energy	847	1,394	2,740							
Natural Resources and Environment	3,436	9,068	8,828							
Agriculture	3,572	17,257	13,278							
Commerce and Housing Credit	-4,377	-2,738	-11,061							
Transportation	8,395	22,489	22,297							
Community and Regional Development	1,831	5,040	6,307							
Education, Training, Employment, and Social Services	7,518	20,769	22,033							
Health	43,952	123,844	114,789							
Medicare	44,002	142,768	136,438							
Income Security	47,153	112,629	114,347							
Social Security	101,629	251,086	215,794							
Veterans Benefits and Services	21,101	48,636	43,724							
Administration of Justice	4,791	13,590	13,020							
General Government	1,288	4,202	1,781							
Net Interest	21,431	62,805	60,678							
Undistributed Offsetting Receipts	-6,225	-31,298	-30,976							
T : ()										

364,075

981,190

916,148

Note: Details may not add to totals due to rounding.

Total

Explanatory Notes

1. Flow of Data into Monthly Treasury Statement

The Monthly Treasury Statement (MTS) is assembled from data in the central accounting system. The major sources of data include monthly accounting reports by Federal entities and disbursing officers, and daily reports from the Federal Reserve banks. These reports detail accounting transactions affecting receipts and outlays of the Federal Government and off-budget Federal entities, and their related effect on the assets and liabilities of the U.S. Government. Information is presented in the *MTS* on a modified cash basis.

2. Notes on Receipts

Receipts included in the report are classified into the following major categories: (1) budget receipts and (2) offsetting collections (also called applicable receipts). Budget receipts are collections from the public that result from the exercise of the Government's sovereign or governmental powers, excluding receipts offset against outlays. These collections, also called governmental receipts, consist mainly of tax receipts (including social insurance taxes), receipts from court fines, certain licenses, and deposits of earnings by the Federal Reserve System. Refunds of receipts are treated as deductions from gross receipts.

Offsetting collections are from other Government accounts or the public that are of a business-type or market-oriented nature. They are classified into two major categories: (1) offsetting collections credited to appropriations or fund accounts, and (2) offsetting receipts (i.e., amounts deposited in receipt accounts). Collections credited to appropriation or fund accounts normally can be used without appropriation action by Congress. These occur in two instances: (1) when authorized by law, amounts collected for materials or services are treated as reimbursements to appropriations and (2) in the three types of revolving funds (public enterprise, intra governmental, and trust); collections are netted against spending, and outlays are reported as the net amount.

Offsetting receipts in receipt accounts cannot be used without being appropriated. They are subdivided into two categories: (1) proprietary receipts - these collections are from the public and they are offset against outlays by agency and by function, and (2) intra governmental funds - these are payments into receipt accounts from Governmental appropriation or fund accounts. The transactions may be intrabudgetary when the payment and receipt both occur within the budget or from receipts from off-budget Federal entities in those cases where payment is made by a Federal entity whose budget authority and outlays are excluded from the budget totals.

Intrabudgetary transactions are subdivided into three categories: (1) interfund transactions, where the payments are from one fund group (either Federal funds or trust funds) to a receipt account in the other fund group; (2) Federal intrafund transactions, where the payments and receipts both occur within the Federal fund group; and (3) trust intrafund transactions, where the payments and receipts both occur within the trust fund group.

Offsetting receipts are generally deducted from budget authority and outlays by function, by subfunction, or by agency. There are four types of receipts, however, that are deducted from budget totals as undistributed offsetting receipts. They are: (1) agencies' payments (including payments by off-budget Federal entities) as employers into employees retirement funds, (2) interest received by trust funds, (3) rents and royalties on the Outer Continental Shelf lands, and (4) other interest (i.e., interest collected on Outer Continental Shelf money in deposit funds when such money is transferred into the budget).

3. Notes on Outlays

Outlays are generally accounted for on the basis of checks issued, electronic funds transferred, or cash payments made. Certain outlays do not require issuance of cash or checks. An example is charges made against appropriations for that part of employees' salaries withheld for taxes or savings bond allotments - these are counted as payments to the employee and credits for whatever purpose the money was withheld. Outlays are stated net of offsetting collections (including receipts of revolving and management funds) and of refunds. Interest on the public debt (public issues) is recognized on the accrual basis. Federal credit programs subject to the Federal Credit Reform Act of 1990 use the cash basis of accounting and are divided into two components. The portion of the credit activities that involve a cost to the Government (mainly subsidies) is included within the budget program accounts. The remaining portion of the credit activities are in non-budget financing accounts. Outlays of off-budget Federal entities are excluded by law from budget totals. However, they are shown separately and combined with the onbudget outlays to display total Federal outlays.

4. Processing

The data on payments and collections are reported by account symbol into the central accounting system. In turn, the data are extracted from this system for use in the preparation of the *MTS*.

There are two major checks which are conducted to assure consistency of the data reported:

1. Verification of payment data. The monthly payment activity reported by Federal entities on the Statements of Transactions is compared to the payment activity of Federal entities as reported by disbursing officers.

2. Verification of collection data. Reported collections appearing on Statements of Transactions are compared to deposits as reported by Federal Reserve Banks.

5. Other Sources of Information About Federal Government Financial Activities

- A Glossary of Terms Used in the Federal Budget Process, 2005 (Available from the U.S. Government Accountability Office, at calling 202-512-6000. This glossary provides a basic reference document of standardized definitions of terms used by the Federal Government in the budget making process).
- Daily Treasury Statement (Available on the internet at http://www.fms.treas.gov/dts/). The Daily Treasury Statement is published each working day of the Federal Government and provides data on the cash and debt operations of the Treasury.
- Monthly Statement of the Public Debt of the United States (Available on the internet at http://www.treasurydirect.gov/govt/reports/pd/ mspd/mspd.htm). This publication provides detailed information concerning the public debt.
- Treasury Bulletin (Available from GPO, Washington, D.C. 20401 on a subscription or single copy and on the internet at https://fiscal.treasury.gov/reports-statements/treasury-bulletin/). Quarterly, contains a mix of narrative, tables, and charts on Treasury issues, Federal financial operations, international statistics, and special reports.
- Budget of the United States Government, Fiscal Year 20_ (Available from GPO, Washington, D.C. 20401 on a subscription basis only and on the internet at http://www.access.gpo.gov/usbudget). This publication is a single volume which provides budget information and contains:

- Appendix, The Budget of the United States Government, FY 20__

- The United States Budget in Brief, FY 20___
- Analytical Perspectives
- Historical Tables
- Combined Statement of Receipts, Outlays, and Balances of the United States Government (Available from Bureau of the Fiscal Service, U.S. Department of Treasury, Washington, D.C. 20227 and on the internet at http://www.fiscal.treasury.gov/fsreports/ rpt/ combStmt/combStmt_home.htm). This report includes budgetary results at the summary level and presents individual receipt and appropriation accounts at the detail level.

Scheduled Release

The release date for the January 2016 Statement will be 2:00 p.m. EST February 10, 2016.

Internet service subscribers can access the current issue of the Monthly Treasury Statement through the Bureau of the Fiscal Service's website:

 $http://www.fiscal.treasury.gov/fsreports/rpt/mthTreasStmt/mthTreasStmt_home.htm$